

Approval

DISTRIBUTION DATE:

# MEMORANDUM

| TO:          | HONORABLE MAYOR &<br>CITY COUNCIL           | FROM: | Erin Roseman<br>Director of Finance |
|--------------|---|-------|-------------------------------------|
| SUBJECT:     | Cash Management Informational<br>Memorandum | DATE: | April 26 <sup>th</sup> , 2021       |
| City Adminis | trator                                      | Date: |                                     |

# **INFORMATION**

As a continued best practice and in accordance with the City's Investment Policy, the Finance Department will publish a quarterly informational cash management report for the City Council. For the quarter ended March 31, 2021, the City's Investment Portfolio had a balance of \$1.43 billion and yielded 0.21 percent, while the Successor Agency's Investment Portfolio had a balance of \$54.49 million and yielded 0.06 percent.

As of March 31, 2021, the portfolios are in full compliance with the Investment Policy of the City for Fiscal Year (FY) 2020-21. The portfolios' credit quality remains high and well within Investment Policy parameters. Liquidity remains sufficient to meet projected cash flow needs for the next six months.

Provided in *Attachment A* are each portfolio's current market value and yield as of March 31, 2021, as well as comparisons to other market benchmarks. This report confirms that no leverage (use of debt to supplement investments) was utilized nor were derivatives (such as interest rate swaps, futures, or options) held during the reporting period.

Respectfully submitted,

Erin Roseman

Erin Roseman (Apr 28, 2021 09:55 PDT) ERIN ROSEMAN Director of Finance, Finance Department

For questions, please contact DAVID JONES, TREASURY ADMINISTRATOR, at (510) 238-6508

Attachments --A: Cash Management Report for the Quarter Ended March 31, 2021

**Attachment A** 

# City of Oakland and Oakland Redevelopment Successor Agency

# City of Oakland, California

Cash Management Report For The Quarter Ended March 31, 2021 Finance Department Bureau of Treasury

> DAVID JONES Treasury Administrator

Investment Staff Max Kumar, Investment & Operations Manager



### CITY OF OAKLAND CASH MANAGEMENT REPORT FOR THE QUARTER ENDED MARCH 31, 2021

### TABLE OF CONTENTS

## Cash Management Report

| I.   | Portfolio Summary                                       | 1        |
|------|---|----------|
| II.  | Economic Review   | 2        |
| III. | City of Oakland   | 4        |
|      | Portfolio Review  |          |
|      | Portfolio Composition                                   |          |
|      | Preservation of Capital/Safety                          |          |
|      | Liquidity<br>Diversity<br>Derivatives                   | 6<br>8   |
|      | Yield<br>Benchmark Comparison<br>Valuation and Leverage | 9<br>10  |
| IV.  | City of Oakland Successor Portfolio                     | 11       |
|      | Portfolio Review<br>Portfolio Composition               |          |
|      | Preservation of Capital/Safety                          |          |
|      | Liquidity<br>Diversity                                  | 13<br>14 |
|      | Derivatives   |          |
|      | Yield   | 15       |
|      | Valuation and Leverage                                  | 16       |



CITY OF OAKLAND AND CITY OF OAKLAND SUCCESSOR CASH MANAGEMENT REPORT FOR THE QUARTER ENDED MARCH 31, 2021

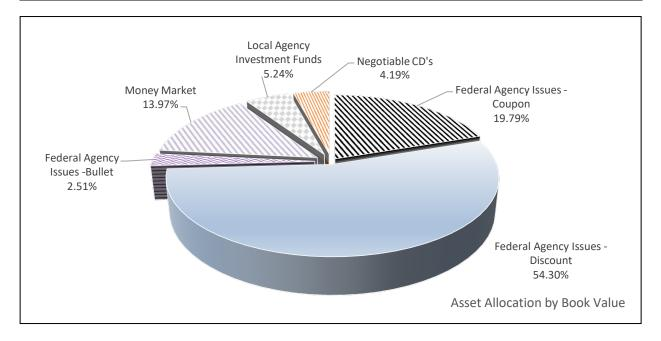
> PREPARED BY THE FINANCE DEPARTMENT BUREAU OF TREASURY

> > APRIL 30, 2021



#### **Pooled Fund Portfolio Statistics** For the month ended March 31, 2021

| Average Daily Balance<br>Net Earning Quarter<br>Month End Yield<br>Average Maturity<br>Daily Liquidly<br>180 Day Liquidity |   |   | \$1,420,526,434<br>\$783,571<br>0.21%<br>286 days<br>20.25%<br>66.99% |
|--|---|---|---|
| Investments  | Par Value   | Market Value  | Book Value  |
|  |   | interiter value   | DOOK value  |
| Federal Agency Issues - Coupon   | 283,445,000.00  | 282,477,764.82  | 283,393,512.52  |
| Federal Agency Issues - Coupon<br>Federal Agency Issues - Discount   |   |   |   |
|  | 283,445,000.00  | 282,477,764.82  | 283,393,512.52  |
| Federal Agency Issues - Discount   | 283,445,000.00<br>778,000,000.00                                    | 282,477,764.82<br>777,901,123.42                                    | 283,393,512.52<br>777,562,842.17                                      |
| Federal Agency Issues - Discount<br>Federal Agency Issues – Bullet   | 283,445,000.00<br>778,000,000.00<br>36,000,000.00                   | 282,477,764.82<br>777,901,123.42<br>35,980,759.25                   | 283,393,512.52<br>777,562,842.17<br>35,981,265.15                     |
| Federal Agency Issues - Discount<br>Federal Agency Issues – Bullet<br>Money Market   | 283,445,000.00<br>778,000,000.00<br>36,000,000.00<br>200,000,000.00 | 282,477,764.82<br>777,901,123.42<br>35,980,759.25<br>200,000,000.00 | 283,393,512.52<br>777,562,842.17<br>35,981,265.15<br>200,000,000.00   |



#### CASH MANAGEMENT REPORT FOR THE QUARTER ENDED MARCH 31, 2021

#### I. ECONOMIC REVIEW

#### MARKET OVERVIEW

COVID-19 virus pandemic had disrupted economic activity in many countries, including the United States. The longest expansion in the U.S history had come to an end in the first quarter of 2020 after almost 11 years. Most economists, including the Federal Reserve indicated that the economic recovery will be slow and gradual. However, the U.S economic is showing signs of quicker recovery, as the vaccine rollouts continues faster than anticipated, and the passing of "American Rescue Plan Act of 2021", a \$1.9 trillion stimulus bill. The bill signed into law by President Joe Biden on March 11<sup>th</sup>, 2021, in hopes to further support U.S economy from economic and health effects of the COVID-19 pandemic.

The U.S economy is expected to gain momentum in the second quarter of 2021, as the COVID-19 cases decline in most states and most business are reopening, and surging U.S manufacturing activity. According to the U.S. Department of Commerce, Real Gross Domestic Product – the output of goods and services produced by labor – is expected to increase at an annual rate of 8.3 percent in the first quarter of 2021. The Real GDP had increased 4.3 percent in the second quarter of 2021.

The U.S economy created more than expected jobs in March 2021, as jobs growth surged at a faster pace since last year, as more business reopen. According to the Bureau of Labor Statistics, Nonfarm payroll increased by 916,000 jobs in March 2021, after increasing by 468,000 jobs in February 2021. The unemployment rate fell to 6.0%. Economists were only expecting addition of 675,000 jobs. The biggest jobs gains were in the hospitality and leisure industry, as restrictions are easing and business are opening such as hotels, restaurants, and travel. Prior to the coronavirus impact, the unemployment rate was at 3.5%, the lowest in 50 years. The pandemic induced economic shutdown saw about 22 million layoffs since March 2020. There are still about 8.4 million fewer jobs than in February 2020.

U.S. consumer spending is expected to increase slightly in March 2021, after decreasing in February 2021 due to harsh weather in most parts of the country. The Bureau of Economic Analysis reported that consumer spending, which accounts for almost 70 percent of the economy, decreased 1.0 % percent in February 2021 after increasing 3.4 percent in January 2021. The personal consumption expenditure (PCE) price index excluding food and energy increased to 0.1% in February 2021. In 12 months through February, core PCE index has increased 1.4%. The core PCE is the Federal Reserve's preferred inflation measure and has a 2 percent target.

U.S. consumer prices surged in March 2021, as cost of gasoline increases as demand increases, also prices boosted by federal stimulus. Gasoline prices have surged 9.1% in March, up 22.5% since last March. As inflation appears to be slowing increasing as the economy gradually recovers from COVID-19 recession. The Labor Department reported that its Consumer Price Index increased 0.6% in March 2021. The CPI had increased 0.4 percent in February 2021. Core inflation, which excludes volatile food and energy costs increased 0.3% in March 2021. The Consumer Price Index has increased 1.6 percent over the past year, which is now close to the Federal Open Market Committee (FOMC) inflation threshold of 2 percent.

U.S. consumer confidence increased as consumers were more optimistic about the future expectations, as faster vaccine rollout amid coronavirus pandemic. The Conference Board reported that its index of consumer confidence increased to 109.7 in March 2021 after 90.4 reading in February 2021.

U.S. retail sales surged more than expected in March 2021, as business reopen and consumers are spending amid stimulus check boost, mainly in bars and restaurants. The Commerce Department reported that retail sales increased by 9.8 percent in March 2021, after decreasing 2.7 percent in February 2021. Economists were expecting retail sales to increase by only 6.1%. Sporting goods, clothing and food and beverage led the gains in spending and contributed to the best month for retail since May 2020.

U.S. manufacturing activity surged to the highest level in 37 years in March 2021, driven by strong growth in new orders, as manufacturing sector rebounds from lockout and signaling manufacturing entering expected expansion cycle, and as factories reconfigured to bring back workers safely. The Institute of Supply Management (ISM) said its manufacturing index increased to a reading of 64.7 in March 2021, from 60.8 in February 2021. Any number above 50% signals expansion in the manufacturing economy, which accounts for 11.9% of the U.S economy.

U.S. producer prices increased more than expected in March 2021 as the demand of cost of goods such as gasoline and services increased as pandemic lockdown eased. The Labor Department reported that its producer price index for final demand increased by 1.0% in March 2021 after increasing 0.5 percent in February 2021. This was largest annual gain in 9 ½ years, with the pandemic easing. In the 12 months through March 2021, the PPI increased 4.2 percent.

U.S. import prices increased in March 2021 for the fourth straight month, with products such as lumber, petroleum, computer chips, and cars posting gains. According to U.S. Bureau of Labor Statistics, import prices increased 1.2 percent in March 2021, after import prices had increased 1.3 % in February 2021. Economists had forecasted import prices to increase 0.9 percent. In the 12 months through March 2021, import prices increased by 6.9 %, suggested imported inflation could be a concern soon.

U.S. homebuilding urged to a 15-year high in March 2021, as housing sector continues to show positive signs in economic recovery, amid low interest rates and migration to suburbs and low density areas, however shortage of homes is threatening to slow the housing market momentum. The Commerce Department reported that Housing Starts increased 19.4 percent to a seasonally adjusted annual rate of 1.739 million units in March 2021. Housing Starts are up 37% from March 2020. The Commerce Department also reported that single family homebuilding, which accounts for the largest share of the housing market, increased 15.3 percent in March 2021.

Sales of new U.S. single family homes rebounded more than expected in March 2021, as housing is still strong and is leading economic recovery, the fastest pace since 2006. The Commerce Department reported that new home sales increased by 20.7 percent to a seasonally adjusted annual rate of 1.021 million units in March 2021, after decreasing 16.2% in February 2021. The housing market is showing positive signs of recovery, and is leading recovery efforts fueled by low interest rates.

The U.S. existing home sales decreased for the second straight month in March 2021, as low home inventories are pushing prices higher. The National Association of Realtors reported that its index of existing home sales decreased 3.7 percent to a seasonally adjusted annual rate of 6.01 million homes. Existing home sales makes up about 90 percent of U.S. home sales, up 12.3 % since last year.

#### INTEREST RATES

During the first quarter, the Federal Open Market Committee ("FOMC"), met on January 27<sup>th</sup> and March 17<sup>th</sup>, and on both meetings FOMC kept the funds rate at 0.00-0.25%. The FOMC has stated that the effects of the COVID19 virus will weigh in on the economic activity in the near term and pose risks to the economic outlook, despite moderation increase in the pace of the economy, as noting that

there has been some increase in economy activity and unemployment during the quarter, however sectors most adversely affected by the pandemic remains weak.

FOMC is posed to keep federal funds rate at zero in the near term. The FOMC has indicated the path of the economy will significantly depend of the path of the virus. The Federal Reserve is prepared to use its full range to tools to ensure that there is liquidity in the market, that is to support the flow of credit to households and businesses. FOMC is willing to accommodate policy, so inflation can moderately exceed 2 percent.

The FOMC has reflected that some financial conditions have improved in part of policy measures implicated by Federal Government and Federal Reserve, however U.S economic uncertainty remains, and will require additional fiscal stimulus for continued economy growth. The FOMC committee expects to maintain this target range until it is confident that the economy has weathered recent events and is on track for its maximum employment and price stability goals.

#### II. CITY OF OAKLAND

#### PORTFOLIO REVIEW

The City's Portfolio balances increased from \$1.38 billion as of December 31, 2020 to \$1.43 billion as of March 31, 2021. This net balance increase was mainly due to the following: receipt of \$78.55 million in property taxes, approximately \$77.93 million in business tax revenues, offset by debt service payments of approximately \$115.81 million. The remaining balance increase of approximately \$6.53 million, is due to receipt of other revenues, such as Sales Tax offset by operational expenses such as payroll.

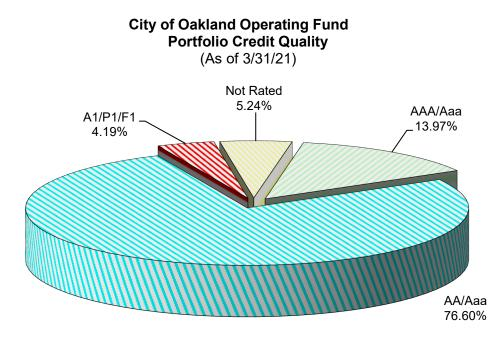
#### PORTFOLIO COMPOSITION

The Portfolio continues to comply with all provisions of the City's adopted Investment Policy for Fiscal Year 2020-21, including compliance with applicable local ordinances and resolutions such as Nuclear Free Zone, Linked Banking, Tobacco Divestiture, Fossil Fuels, and Guns/Ammunition.

The following discussion addresses the City's investment portfolio characteristics in terms of the Investment Policy's four objectives: safety, liquidity, diversity and return. Portfolio detail for each month of the current quarter is attached to this report.

<u>Preservation of Capital/Safety.</u> In the chart below, the City's holdings are depicted by credit rating category as of March 31, 2021. Approximately 76.60% of Operating Fund investments were rated in the AA/Aaa category while 13.97% in AAA/Aaa, 5.42% primary unrated holdings represent the Fund's investments in the Local Agency Investment Fund ("LAIF"), 4.19% in the A1/P1 category. On August 6, 2011, the government agencies were downgraded by Standard and Poor's Rating Agency to AA+ from AAA. Moody's Investors' Service and Fitch Ratings continue to maintain AAA rating for government agencies.

The City's Investment Policy for FY 2020-2021 does not have a rating criteria level for government agencies.



<u>Liquidity.</u> Liquidity continues to be a primary objective when making investment decisions for the Operating Pool portfolio. With ongoing capital projects at the Port and within the City, and to ensure that sufficient liquidity is available to meet day-to-day expenditures, the City maintains a sufficient "cushion" in money market funds to meet unanticipated project expenditures.

Debt service payable from the City's Operating Pool for the Port and the City for the six months following March 31, 2021 is approximately \$171.56 million. Consequently, staff will continue to invest in short-term instruments and money markets as investment tools to maintain adequate short-term liquidity.

Investments maturing over the next six months are as follows:

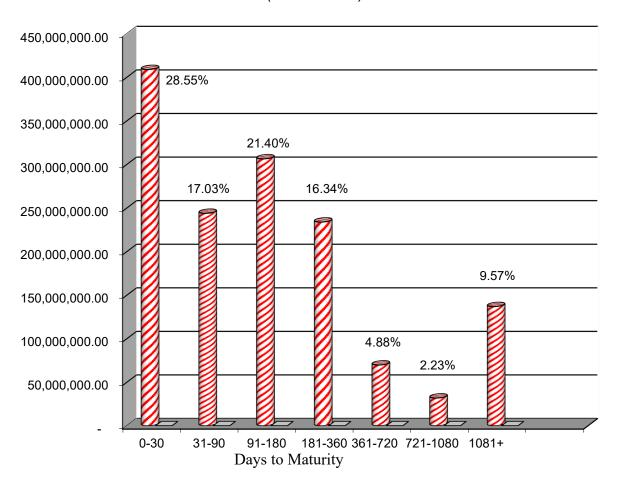
| Days   | Amount(s)      | Percent |
|--------|----------------|---------|
| 0-30   | \$ 409,000,000 | 28.56%  |
| 31-180 | \$ 350,500,000 | 38.43%  |
| Total  | \$ 759,500,000 | 66.99%  |

Investments maturing within 180 days include \$75.00 million in LAIF and \$200.00 million in money market funds, both of which are considered to have a one-day maturity due to the ability to withdraw funds daily.

Five Year Historical Portfolio Balance: Listed below is the balance for the operating fund portfolio for each of the last 5 years.

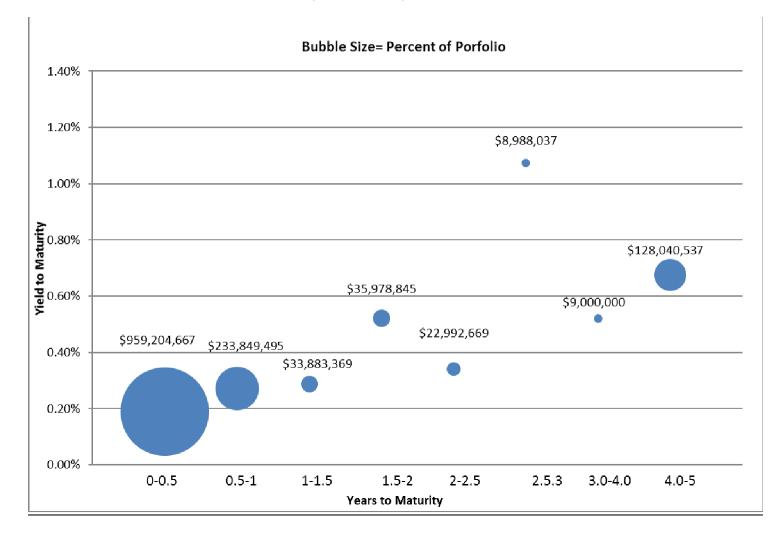
| Year       | Amount          | Percent<br>Increase/Decrease<br>From Prior Year |
|------------|-----------------|---|
| March 2021 | \$1,431,937,620 | 8.22%   |
| March 2020 | \$1,323,141,245 | 15.09%  |
| March 2019 | \$1,149,636,064 | 16.06%  |
| March 2018 | \$990,554,823   | 17.99%  |
| March 2017 | \$839,500,519   |   |

The following graph depicts the Operating Fund Portfolio by dollars invested and the percentage in each maturity range as of March 31, 2021.

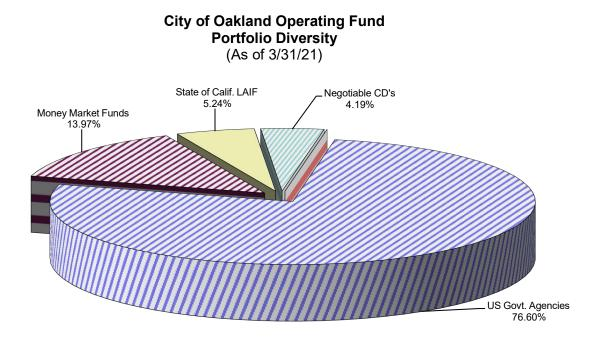


City of Oakland Operating Fund Portfolio Maturity (As of 3/31/21) The following graph depicts the Operating Fund Portfolio by yield to maturity vs time to maturity, this indicates that higher percentage of portfolio is invested in front end of the yield curve to meet daily liquidity needs.

#### City of Oakland Operating Fund Yield to Maturity (As of 3/31/21)



<u>Diversity.</u> To reduce the risks of investing, the portfolio is diversified among a variety of financial instruments, as depicted by the following chart. In addition to limiting the types of investments permissible in any one category as outlined in the Investment Policy, no more than 5% of the total cash portfolio may be invested in any one issue. This single-issue provision does not apply to money market funds or to LAIF, as they each are backed by a large portfolio of highly diversified assets.



<u>Derivatives.</u> The Operating Fund Portfolio contained no derivative instruments (interest rate swaps, futures, or options) during this reporting period.

<u>Yield.</u> Total interest earned for the quarter ended March 31, 2021 was approximately \$783,571. The effective rate of return on total assets in the Operating Fund Portfolio for month-end March 31, 2021 was 0.21% as compared to 0.28% for December 31, 2021. It continues to be the City's practice to hold investments to maturity rather than to sell at a loss and adjust to the market's yield curve. The primary investment objective of the City for the portfolio is to maximize safety, liquidity, and return in that respective order.

Comparative yields for the quarter are shown below.

# City of Oakland Operating Fund Comparative Annualized Yields

(As of 3/31/21)

| As of Month-end | 1-year Govt.<br>Agency | LAIF <sup>1</sup> | Operating Fund | Alameda<br>County<br>Pool <sup>2</sup> |
|-----------------|------------------------|-------------------|----------------|--|
| January 2021    | 0.07%                  | 0.46%             | 0.24%          | 0.74%                                  |
| February 2021   | 0.09%                  | 0.41%             | 0.28%          | 0.99%                                  |
| March 2021      | 0.07%                  | 0.36%             | 0.21%          | 1.32%                                  |

<sup>1</sup>Effective monthly average return.

<sup>2</sup>Annualized monthly accrual based return.

#### Benchmark Comparison:

The effective rate of return on total assets in the Operating Fund Portfolio for the month ending March 31, 2021 was 0.21 percent. The City's Operating Fund Portfolio had out-performed the 1 year government agency which yielded a rate of 0.07 percent. The City's Operating Fund Portfolio slightly underperformed the Local Agency Investment Fund ("LAIF"), which ended the month at 0.36 percent.

The Alameda County Pool had a preliminary accrual basis rate of return for March 2021 of 1.32 percent. The Alameda County Pool had a Portfolio of \$7.33 billion with 578 days to maturity, meanwhile the City's Operating Fund had an accrual rate of return of 0.21 percent for March 2021. The City had a portfolio of \$1.43 billion with 286 days to maturity.

As of March 31, 2021, the City's Portfolio Fund's average days-to-maturity (ADM) was 286 days versus LAIF's average days-to-maturity (ADM) was 220 days.

The performance comparison to LAIF must be considered in light of LAIF's historical tendency to lag market changes in both rising and falling interest rate environments. The City does not actively sell securities in the portfolio to take advantage of cyclical swings in the market, which could result in the loss of principal. The primary investment objective of the City for the portfolio is to maximize safety, liquidity, and yield in that respective order.

The summary below provides total portfolio income recognized for the last quarter as compared to the prior quarter and the same quarter one year ago.

| TOTAL PORTFOLIO INCOME RECOGNIZED                               |    |           |    |           |    |            |  |  |  |
|---|----|-----------|----|-----------|----|------------|--|--|--|
| Accrual Basis   |    |           |    |           |    |            |  |  |  |
| March 31, 2021         December 31, 2020         March 31, 2020 |    |           |    |           |    |            |  |  |  |
| Quarter-End   |    |           |    |           |    |            |  |  |  |
| Total Interest Earnings   | \$ | 783,571   | \$ | 1,046,737 | \$ | 5,584,919  |  |  |  |
| Realized gains (losses) from sales                              |    | -         |    | -         |    | -          |  |  |  |
| Total income recognized   | \$ | 783,571   | \$ | 1,046,737 | \$ | 5,584,919  |  |  |  |
| Fiscal Year-to-Date   |    |           |    |           |    |            |  |  |  |
| Total Interest Earnings   | \$ | 3,785,027 | \$ | 3,008,234 | \$ | 17,861,642 |  |  |  |
| Realized gains (losses) from sales                              |    | -         |    | -         |    | _          |  |  |  |
| Total income recognized   | \$ | 3,785,027 | \$ | 3,008,234 | \$ | 17,861,642 |  |  |  |

<u>Valuation and Leverage</u>. Based on information received from Interactive Data Corporation, the market value of the Operating Fund was \$1.43 billion, which was below book value by \$478,632. There was no leverage in the portfolio during the reported period, and liquidity was maintained at sufficient levels.

The following table illustrates the net unrealized gains or losses on the portfolio when comparing the portfolio's market value to both its original cost and amortized cost.

| UNREALIZED GAINS & LOSSES  |                   |                            |                      |  |  |  |  |
|----------------------------|-------------------|----------------------------|----------------------|--|--|--|--|
|                            | <u>Cash Basis</u> |                            | <u>Accrual Basis</u> |  |  |  |  |
| Market Value               | \$ 1,431,458,987  | Market Value               | \$ 1,431,458,987     |  |  |  |  |
| Original Cost              | (1,431,881,397)   | Original Cost              | (1,431,937,620)      |  |  |  |  |
| Net Unrealized Gain (Loss) | \$ (422,410)      | Net Unrealized Gain (Loss) | \$ (478,632)         |  |  |  |  |
|                            |                   |                            |                      |  |  |  |  |
|                            |                   |                            |                      |  |  |  |  |

The City's investment strategy, per the Investment Policy, is generally to hold securities to maturity. The net unrealized gains noted above are "paper gains" where there is an inverse relationship between the changes in market interest rates to the value of fixed income investment securities.

(Remainder of this Page Intentionally Left Blank)

### III. CITY OF OAKLAND SUCCESSOR PORTFOLIO

#### PORTFOLIO REVIEW

The Successor Agency's portfolio increased from a balance of \$18.50 million as of December 31, 2020 to a balance of \$54.49 million as of March 31, 2021. The portfolio increased due to receipt of \$41.76 million for Recognized Obligation Payment Schedule ("ROPS"), offset by debt service payments of approximately \$6.24 million, and other vendor payments.

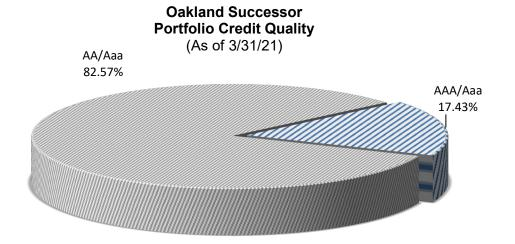
#### PORTFOLIO COMPOSITION

The Portfolio continues to comply with all provisions of the City's Investment Policy for Fiscal Year 2020-2021, including compliance with applicable local ordinances and resolutions such as Nuclear Free Zone, Linked Banking, and Tobacco Divestiture. In addition, the City will consider investing, when possible, in companies that promote the use and production of renewable energy resources and any other type of socially responsible investments.

The following discussion addresses the Successor investment portfolio characteristics in terms of the Investment Policy's four objectives of safety, liquidity, diversity and return. Portfolio detail for each of the months in the current quarter is attached to this report.

<u>Preservation of Capital/Safety.</u> The Successor's holdings by credit rating category are depicted in the chart below. Approximately 17.43% of Operating Fund investments were rated in the AAA/Aaa, while 82.57% were rated AA/Aaa. On August 6, 2011, the government agencies were downgraded by Standard and Poor's Rating Agency to AA+ from AAA. Moody's Investors' Service and Fitch Ratings continue to maintain AAA for government agencies.

The City's Investment Policy for FY 2020-2021 does not have a rating criteria level for government agencies.



<u>Liquidity</u>. Liquidity within the Successor's Portfolio remains sufficient to meet only debt service needs of the Successor for the next six months and beyond. The debt service payment for the next six months for the Successor is approximately \$34.69 million. The estimated 6-month cash flow for Successor Portfolio is summarized below:

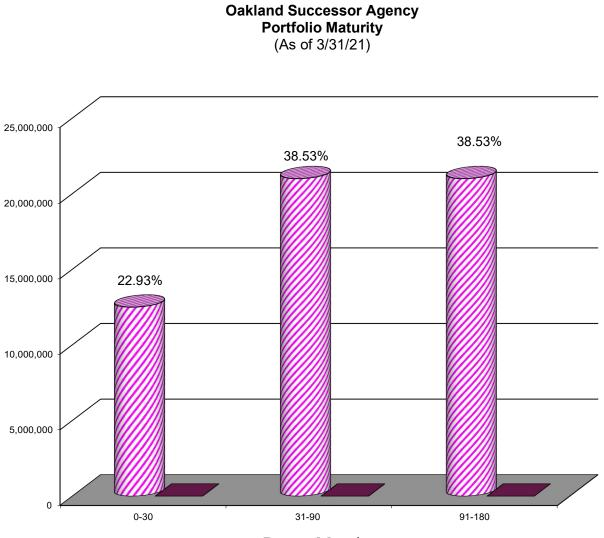
| Successor Portfolio Estimated Cash Flow |    |              |  |  |  |
|---|----|--------------|--|--|--|
| March-Sept 2021*                        |    |              |  |  |  |
| Beg: Available Balance                  | \$ | 54,489,160   |  |  |  |
| ROPS Receipt**                          |    | 11,711,433   |  |  |  |
| Debt Service                            |    | (34,691,154) |  |  |  |
| Other expenses                          |    | (5,000,000)  |  |  |  |
| Bal: Sept 2021**                        | \$ | 26,509,439   |  |  |  |
| *Successor Pool Only                    |    |              |  |  |  |
| **Estimated                             |    |              |  |  |  |

Five Year Historical Portfolio Balance: Listed below is the balance for the operating fund portfolio for each of the last 5 years.

| Year       | Amount        | Percent<br>Increase/Decrease<br>From Prior Year |
|------------|---------------|---|
| March 2021 | \$54,489,190  | (7.98%)   |
| March 2020 | \$ 59,215,362 | 20.36%  |
| March 2019 | \$49,198,690  | 13.54%  |
| March 2018 | \$43,333,000  | 20.55%  |
| March 2017 | \$35,946,523  |   |

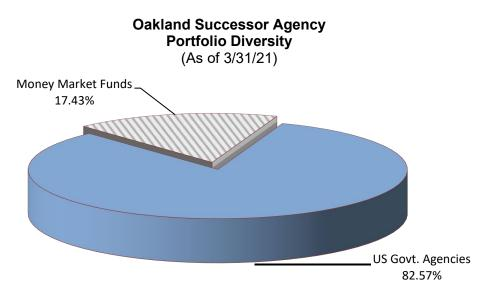
(Remainder of this Page Intentionally Left Blank)

The following chart depicts the Successor's Portfolio by percentage and dollars invested in each maturity range.



Days to Maturity

<u>Diversity.</u> To reduce the risks of investing, the portfolio is diversified among a variety of instruments, as depicted by the following chart. In addition to limiting the types of investment in any one category, as outlined in the Investment Policy, no more than 5 percent of the total cash portfolio may be invested in any one issue.



Derivatives. The Successor Portfolio contained no derivative instruments during this reporting period.

<u>Yield.</u> Total interest earned for the quarter ended March 31, 2021, was approximately \$7,496. The effective rate of return on total assets in the Successor's Portfolio was 0.06 percent for month ending March 31, 2021. The Successor's Portfolio underperformed the 1-year government agency which yielded a rate of 0.07 percent as of March 31, 2021. The Successor's Portfolio underperformed the Local Agency Investment Fund ("LAIF"), which ended the month at 0.36 percent. The performance comparison to LAIF must be considered in light of LAIF's historical tendency to lag market changes in both rising and falling interest rate environments. The Successor Portfolio has extremely shorter duration due to liquidity concerns/needs, thus was able to only generate short term returns in comparison to LAIF and 1-year government agency.

As of March 31, 2021, Successor's Portfolio Fund's average days-to-maturity (ADM) was 73 days versus LAIF's average days-to-maturity (ADM) was 220 days.

Comparative yields for the quarter are shown below.

#### Oakland Successor Agency Comparative Annualized Yields (As of 3/31/21)

| As of Month-end | 1-Year Govt.<br>Agency | LAIF <sup>1</sup> | Successor |
|-----------------|------------------------|-------------------|-----------|
| January 2021    | 0.07%                  | 0.46%             | 0.05%     |
| February 2021   | 0.09%                  | 0.41%             | 0.06%     |
| March 2021      | 0.07%                  | 0.36%             | 0.06%     |

<sup>1</sup>*Effective monthly average return* 

The summary below provides total portfolio income recognized for the last quarter as compared to the prior quarter and the same quarter one year ago.

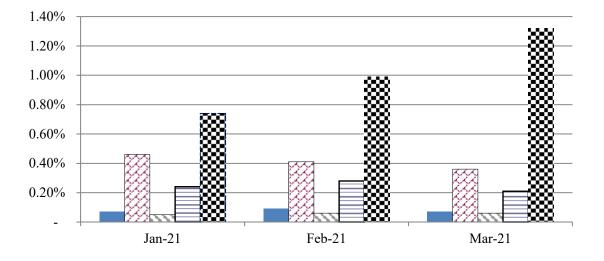
| TOTAL PORTFOLIO INCOME RECOGNIZED <u>Accrual Basis</u> |    |        |    |        |    |         |  |
|--|----|--------|----|--------|----|---------|--|
|  |    |        |    |        |    |         |  |
| Quarter-End  |    |        |    |        |    |         |  |
| Total Interest Earnings                                | \$ | 7,496  | \$ | 3,040  | \$ | 240,135 |  |
| Realized gains (losses) from sales                     |    | -      |    | -      |    | -       |  |
| Total income recognized                                | \$ | 7,496  | \$ | 3,040  | \$ | 240,135 |  |
| Fiscal Year-to-Date                                    |    |        |    |        |    |         |  |
| Total Interest Earnings                                | \$ | 28,523 | \$ | 21,026 | \$ | 611,613 |  |
| Realized gains (losses) from sales                     |    | -      |    | -      |    | -       |  |
| Total income recognized                                | \$ | 28,523 | \$ | 21,026 | \$ | 611,613 |  |

<u>Valuation and Leverage.</u> Based on information received from Interactive Data Corporation, the market value of the Successor portfolio for the quarter ended March 31, 2021 was \$54.50 million, which was above book value by \$7,718. There was no leverage in the portfolio during the reporting period and liquidity was maintained at sufficient levels.

The following table illustrates the net unrealized gains or losses on the portfolio when comparing the portfolio's market value to both its original cost and amortized cost.

|                            | UN | REALIZED C   | GAINS & LOSSES             |    |              |
|----------------------------|----|--------------|----------------------------|----|--------------|
|                            | (  | Cash Basis   |                            | A  | ccrual Basis |
| Market Value               | \$ | 54,496,878   | Market Value               | \$ | 54,496,878   |
| Original Cost              |    | (54,489,157) | Original Cost              |    | (54,489,160) |
| Net Unrealized Gain (Loss) | \$ | 7,720        | Net Unrealized Gain (Loss) | \$ | 7,718        |
|                            |    | ,            |                            |    | ,            |
|                            |    |              |                            |    |              |

The following chart shows yield comparisons for the quarter.



## Portfolio Earnings Comparison

■1-Year Government Agency □LAIF □Successor Portfolio □City Portfolio ■Alameda County Pool



## City Pool Portfolio Portfolio Management Portfolio Summary March 31, 2021

| Investments   | Par<br>Value          | Market<br>Value  | Book<br>Value    | % of<br>Portfolio | Term  | Days to<br>Maturity | YTM<br>360 Equiv. | YTM<br>365 Equiv. |
|---|-----------------------|------------------|------------------|-------------------|-------|---------------------|-------------------|-------------------|
| Federal Agency Issues - Coupon                            | 283,445,000.00        | 282,477,764.82   | 283,393,512.52   | 19.79             | 1,238 | 1,025               | 0.680             | 0.690             |
| Federal Agency Issues - Discount                          | 778,000,000.00        | 777,901,123.42   | 777,562,842.17   | 54.30             | 221   | 123                 | 0.088             | 0.090             |
| Money Market  | 200,000,000.00        | 200,000,000.00   | 200,000,000.00   | 13.97             | 1     | 1                   | 0.021             | 0.022             |
| Local Agency Investment Funds                             | 75,000,000.00         | 75,095,238.97    | 75,000,000.00    | 5.24              | 1     | 1                   | 0.352             | 0.357             |
| Negotiable CD's   | 60,000,000.00         | 60,004,101.00    | 60,000,000.00    | 4.19              | 181   | 88                  | 0.153             | 0.155             |
| Federal Agency Issues-Coupon/Bullet                       | 36,000,000.00         | 35,980,759.25    | 35,981,265.15    | 2.51              | 557   | 489                 | 0.140             | 0.142             |
| Investments   | 1,432,445,000.00      | 1,431,458,987.46 | 1,431,937,619.84 | 100.00%           | 387   | 286                 | 0.214             | 0.217             |
| Cash and Accrued Interest<br>Accrued Interest at Purchase |                       | 231.11           | 231.11           |                   |       |                     |                   |                   |
| Subtotal  |                       | 231.11           | 231.11           |                   |       |                     |                   |                   |
| Total Cash and Investments                                | 1,432,445,000.00      | 1,431,459,218.57 | 1,431,937,850.95 |                   | 387   | 286                 | 0.214             | 0.217             |
| Total Earnings  | March 31 Month Ending | Fiscal Year To D | Date             |                   |       |                     |                   |                   |
| Current Year  | 254,812.12            | 3,785,02         | 26.91            |                   |       |                     |                   |                   |
| Average Daily Balance                                     | 1,420,526,434.41      | 1,295,402,93     | 39.30            |                   |       |                     |                   |                   |
| Effective Rate of Return                                  | 0.21%                 |                  | 0.39%            |                   |       |                     |                   |                   |

Treasury Bureau, Finance Department

Reporting period 03/01/2021-03/31/2021

| CUSIP          | Investment #      |                          | erage Purchase<br>ance Date | Par Value    | Market Value | Book Value   | Stated<br>Rate | S&P |       | Days to<br>Maturity | Maturity<br>Date |
|----------------|-------------------|--------------------------|-----------------------------|--------------|--------------|--------------|----------------|-----|-------|---------------------|------------------|
| Federal Agency | / Issues - Coupon |                          |                             |              |              |              |                |     |       |                     |                  |
| 3133EKUA2      | 54315             | FEDERAL FARM CREDIT BANK | 07/01/2019                  | 3,000,000.00 | 3,093,301.86 | 2,999,373.51 | 1.850          | AA  | 1.836 | 671                 | 02/01/2023       |
| 3133EKTP1      | 54320             | FEDERAL FARM CREDIT BANK | 07/05/2019                  | 3,000,000.00 | 3,000,581.73 | 2,999,963.05 | 1.770          | AA  | 1.849 | 4                   | 04/05/2021       |
| 3133EKVD5      | 54333             | FEDERAL FARM CREDIT BANK | 07/18/2019                  | 3,000,000.00 | 3,042,847.26 | 2,999,167.70 | 1.875          | AA  | 1.885 | 292                 | 01/18/2022       |
| 3133EKVC7      | 54334             | FEDERAL FARM CREDIT BANK | 07/19/2019                  | 3,000,000.00 | 3,016,293.24 | 2,999,550.00 | 1.875          | AA  | 1.900 | 109                 | 07/19/2021       |
| 3133EKP67      | 54403             | FEDERAL FARM CREDIT BANK | 09/17/2019                  | 2,500,000.00 | 2,518,150.73 | 2,497,923.52 | 1.625          | AA  | 1.784 | 169                 | 09/17/2021       |
| 3133ELA95      | 54843             | FEDERAL FARM CREDIT BANK | 05/26/2020                  | 3,000,000.00 | 2,999,608.77 | 2,999,543.06 | 0.190          | AA  | 0.210 | 239                 | 11/26/2021       |
| 3133ELA95      | 54844             | FEDERAL FARM CREDIT BANK | 05/26/2020                  | 3,000,000.00 | 2,999,608.77 | 2,999,477.78 | 0.190          | AA  | 0.214 | 239                 | 11/26/2021       |
| 3133ELK37      | 54880             | FEDERAL FARM CREDIT BANK | 06/16/2020                  | 3,000,000.00 | 3,002,708.07 | 3,000,000.00 | 0.780          | AA  | 0.769 | 1,537               | 06/16/2025       |
| 3133ELL85      | 54884             | FEDERAL FARM CREDIT BANK | 06/17/2020                  | 3,000,000.00 | 3,002,954.73 | 3,000,000.00 | 0.680          | AA  | 0.671 | 1,173               | 06/17/2024       |
| 3133ELN26      | 54891             | FEDERAL FARM CREDIT BANK | 06/22/2020                  | 3,000,000.00 | 3,004,957.26 | 2,999,265.00 |                | AA  | 0.276 | 447                 | 06/22/2022       |
| 3133ELW67      | 54931             | FEDERAL FARM CREDIT BANK | 07/21/2020                  | 3,000,000.00 | 3,000,387.06 | 2,999,020.83 | 0.220          | AA  | 0.242 | 476                 | 07/21/2022       |
| 3133EMAT9      | 55009             | FEDERAL FARM CREDIT BANK | 09/24/2020                  | 3,000,000.00 | 2,998,047.69 | 2,997,781.34 | 0.170          | AA  | 0.217 | 539                 | 09/22/2022       |
| 3133EMKH4      | 55109             | FEDERAL FARM CREDIT BANK | 12/16/2020                  | 5,000,000.00 | 4,995,930.05 | 4,997,865.09 | 0.160          | AA  | 0.183 | 623                 | 12/15/2022       |
| 3133EMKG6      | 55112             | FEDERAL FARM CREDIT BANK | 12/17/2020                  | 5,000,000.00 | 4,992,792.20 | 4,999,115.81 | 0.200          | AA  | 0.205 | 805                 | 06/15/2023       |
| 3133EMTD4      | 55215             | FEDERAL FARM CREDIT BANK | 03/15/2021                  | 3,000,000.00 | 2,994,233.16 | 2,997,044.44 | 0.370          | AA  | 0.398 | 1,079               | 03/15/2024       |
| 3133EMTQ5      | 55218             | FEDERAL FARM CREDIT BANK | 03/17/2021                  | 3,000,000.00 | 2,990,381.61 | 3,000,000.00 | 0.700          | AA  | 0.690 | 1,446               | 03/17/2025       |
| 3133EMTQ5      | 55220             | FEDERAL FARM CREDIT BANK | 03/18/2021                  | 3,000,000.00 | 2,990,381.61 | 3,000,000.00 | 0.700          | AA  | 0.690 | 1,446               | 03/17/2025       |
| 3133EMUK6      | 55231             | FEDERAL FARM CREDIT BANK | 03/25/2021                  | 3,000,000.00 | 2,987,559.39 | 3,000,000.00 | 1.050          | AA  | 1.036 | 1,819               | 03/25/2026       |
| 3133EMUK6      | 55233             | FEDERAL FARM CREDIT BANK | 03/25/2021                  | 3,000,000.00 | 2,987,559.39 | 3,000,000.00 | 1.050          | AA  | 1.036 | 1,819               | 03/25/2026       |
| 3133EMUK6      | 55234             | FEDERAL FARM CREDIT BANK | 03/25/2021                  | 3,000,000.00 | 2,987,559.39 | 3,000,000.00 | 1.050          | AA  | 1.036 | 1,819               | 03/25/2026       |
| 3133EMUK6      | 55235             | FEDERAL FARM CREDIT BANK | 03/25/2021                  | 3,000,000.00 | 2,987,559.39 | 3,000,000.00 | 1.050          | AA  | 1.036 | 1,819               | 03/25/2026       |
| 3130AF5B9      | 53881             | FEDERAL HOME LOAN BANK   | 10/12/2018                  | 2,000,000.00 | 2,031,204.00 | 1,999,770.09 | 3.000          | AA  | 2.981 | 194                 | 10/12/2021       |
| 3130AGLD5      | 54256             | FEDERAL HOME LOAN BANK   | 06/07/2019                  | 3,000,000.00 | 3,014,549.79 | 2,999,658.24 | 1.875          | AA  | 1.893 | 97                  | 07/07/2021       |
| 3130AGLD5      | 54257             | FEDERAL HOME LOAN BANK   | 06/07/2019                  | 3,000,000.00 | 3,014,549.79 | 2,999,658.24 | 1.875          | AA  | 1.893 | 97                  | 07/07/2021       |
| 3130AHSR5      | 54606             | FEDERAL HOME LOAN BANK   | 12/20/2019                  | 3,000,000.00 | 3,033,118.29 | 2,998,834.50 | 1.625          | AA  | 1.657 | 263                 | 12/20/2021       |
| 3130AHSR5      | 54607             | FEDERAL HOME LOAN BANK   | 12/20/2019                  | 2,000,000.00 | 2,022,078.86 | 1,999,223.00 | 1.625          | AA  | 1.657 | 263                 | 12/20/2021       |
| 3130AHSR5      | 54608             | FEDERAL HOME LOAN BANK   | 12/20/2019                  | 3,000,000.00 | 3,033,118.29 | 2,998,834.50 | 1.625          | AA  | 1.657 | 263                 | 12/20/2021       |
| 3130AJ7E3      | 54702             | FEDERAL HOME LOAN BANK   | 02/21/2020                  | 2,000,000.00 | 2,044,884.06 | 1,997,688.03 | 1.375          | AA  | 1.418 | 687                 | 02/17/2023       |
| 3130AJGR4      | 54780             | FEDERAL HOME LOAN BANK   | 04/08/2020                  | 3,000,000.00 | 3,000,264.48 | 3,000,000.00 | 0.800          | AA  | 0.789 | 372                 | 04/08/2022       |
| 3130AJPT0      | 54881             | FEDERAL HOME LOAN BANK   | 06/16/2020                  | 3,000,000.00 | 2,949,208.83 | 3,000,000.00 | 0.760          | AA  | 0.750 | 1,537               | 06/16/2025       |
| 3130AJS91      | 54903             | FEDERAL HOME LOAN BANK   | 06/24/2020                  | 5,000,000.00 | 5,000,417.60 | 5,000,000.00 | 0.190          | AA  | 0.187 | 25                  | 04/26/2021       |
| 3130AJU64      | 54924             | FEDERAL HOME LOAN BANK   | 07/13/2020                  | 5,000,000.00 | 5,000,051.10 | 4,999,993.04 | 0.160          | AA  | 0.170 | 4                   | 04/05/2021       |
| 3130AJU64      | 54925             | FEDERAL HOME LOAN BANK   | 07/13/2020                  | 5,000,000.00 | 5,000,051.10 | 4,999,993.04 | 0.160          | AA  | 0.170 | 4                   | 04/05/2021       |
| 3130AJY52      | 54959             | FEDERAL HOME LOAN BANK   | 08/14/2020                  | 2,000,000.00 | 1,998,746.70 | 1,997,360.36 | 0.125          | AA  | 0.219 | 498                 | 08/12/2022       |
| 3130AJY52      | 54960             | FEDERAL HOME LOAN BANK   | 08/14/2020                  | 2,000,000.00 | 1,998,746.70 | 1,997,360.36 | 0.125          | AA  | 0.219 | 498                 | 08/12/2022       |
|                |                   |                          |                             |              |              |              |                |     |       |                     |                  |

Portfolio POOL

AP

Page 1

PM (PRF\_PM2) 7.3.0

Run Date: 04/16/2021 - 08:47

| CUSIP          | Investment #    |                           | erage Purchase<br>lance Date | Par Value    | Market Value | Book Value   | Stated<br>Rate | S&P |       | Days to<br>Maturity | Maturity<br>Date |
|----------------|-----------------|---------------------------|------------------------------|--------------|--------------|--------------|----------------|-----|-------|---------------------|------------------|
| Federal Agency | Issues - Coupon |                           |                              |              |              |              |                |     |       |                     |                  |
| 3130AKAH9      | 55006           | FEDERAL HOME LOAN BANK    | 09/23/2020                   | 5,000,000.00 | 5,000,533.45 | 5,000,000.00 | 0.120          | AA  | 0.118 | 83                  | 06/23/2021       |
| 3130AKBD7      | 55014           | FEDERAL HOME LOAN BANK    | 09/29/2020                   | 3,000,000.00 | 3,000,266.61 | 2,999,954.16 | 0.110          | AA  | 0.115 | 89                  | 06/29/2021       |
| 3130AKBC9      | 55017           | FEDERAL HOME LOAN BANK    | 09/30/2020                   | 3,000,000.00 | 3,000,887.64 | 3,000,000.00 | 0.125          | AA  | 0.123 | 182                 | 09/30/2021       |
| 3130AKBC9      | 55018           | FEDERAL HOME LOAN BANK    | 09/30/2020                   | 3,000,000.00 | 3,000,887.64 | 3,000,000.00 | 0.125          | AA  | 0.123 | 182                 | 09/30/2021       |
| 3130AKMD5      | 55159           | FEDERAL HOME LOAN BANK    | 01/27/2021                   | 3,000,000.00 | 2,936,387.13 | 3,000,000.00 | 0.500          | AA  | 0.493 | 1,761               | 01/26/2026       |
| 3130AKU61      | 55160           | FEDERAL HOME LOAN BANK    | 01/27/2021                   | 3,000,000.00 | 2,973,496.47 | 3,000,000.00 | 0.300          | AAA | 0.296 | 1,762               | 01/27/2026       |
| 3130AKN69      | 55163           | FEDERAL HOME LOAN BANK    | 01/28/2021                   | 3,000,000.00 | 2,936,423.13 | 3,000,000.00 | 0.500          | AA  | 0.493 | 1,763               | 01/28/2026       |
| 3130AKU53      | 55164           | FEDERAL HOME LOAN BANK    | 01/28/2021                   | 3,000,000.00 | 2,933,251.05 | 3,000,000.00 | 0.520          | AA  | 0.513 | 1,763               | 01/28/2026       |
| 3130AKPQ3      | 55165           | FEDERAL HOME LOAN BANK    | 01/28/2021                   | 3,000,000.00 | 2,939,489.73 | 3,000,000.00 | 0.580          | AA  | 0.572 | 1,763               | 01/28/2026       |
| 3130AKTT3      | 55166           | FEDERAL HOME LOAN BANK    | 01/29/2021                   | 3,000,000.00 | 2,950,606.35 | 3,000,000.00 | 0.300          | AA  | 0.296 | 1,764               | 01/29/2026       |
| 3130AKVY9      | 55167           | FEDERAL HOME LOAN BANK    | 01/29/2021                   | 3,000,000.00 | 2,981,702.49 | 3,000,000.00 | 0.520          | AA  | 0.513 | 1,764               | 01/29/2026       |
| 3130AKXQ4      | 55183           | FEDERAL HOME LOAN BANK    | 02/12/2021                   | 3,000,000.00 | 2,937,182.88 | 3,000,000.00 | 0.600          | AA  | 0.592 | 1,778               | 02/12/2026       |
| 3130AL3S1      | 55187           | FEDERAL HOME LOAN BANK    | 02/17/2021                   | 3,000,000.00 | 2,943,024.39 | 2,999,707.33 | 0.625          | AA  | 0.618 | 1,783               | 02/17/2026       |
| 3130AKVV5      | 55190           | FEDERAL HOME LOAN BANK    | 02/18/2021                   | 3,000,000.00 | 2,934,527.70 | 3,000,000.00 | 0.500          | AA  | 0.493 | 1,784               | 02/18/2026       |
| 3130AL7G3      | 55193           | FEDERAL HOME LOAN BANK    | 02/23/2021                   | 3,000,000.00 | 2,950,149.09 | 3,000,000.00 | 0.600          | AA  | 0.592 | 1,789               | 02/23/2026       |
| 3130ALCV4      | 55195           | FEDERAL HOME LOAN BANK    | 02/24/2021                   | 3,000,000.00 | 2,962,956.39 | 3,000,000.00 | 0.750          | AA  | 0.740 | 1,790               | 02/24/2026       |
| 3130ALCV4      | 55196           | FEDERAL HOME LOAN BANK    | 02/24/2021                   | 3,000,000.00 | 2,962,956.39 | 3,000,000.00 | 0.750          | AA  | 0.740 | 1,790               | 02/24/2026       |
| 3130AL5X8      | 55197           | FEDERAL HOME LOAN BANK    | 02/24/2021                   | 3,000,000.00 | 2,951,962.29 | 3,000,000.00 | 0.650          | AA  | 0.641 | 1,790               | 02/24/2026       |
| 3130AL5X8      | 55198           | FEDERAL HOME LOAN BANK    | 02/24/2021                   | 3,000,000.00 | 2,951,962.29 | 3,000,000.00 | 0.650          | AA  | 0.641 | 1,790               | 02/24/2026       |
| 3130AL6J8      | 55199           | FEDERAL HOME LOAN BANK    | 02/24/2021                   | 3,000,000.00 | 2,950,286.58 | 3,000,000.00 | 0.625          | AA  | 0.616 | 1,790               | 02/24/2026       |
| 3130ALBM5      | 55200           | FEDERAL HOME LOAN BANK    | 02/24/2021                   | 3,000,000.00 | 2,950,286.58 | 3,000,000.00 | 0.625          | AA  | 0.616 | 1,790               | 02/24/2026       |
| 3130AKXX9      | 55201           | FEDERAL HOME LOAN BANK    | 02/25/2021                   | 3,000,000.00 | 2,934,817.68 | 3,000,000.00 | 0.500          | AA  | 0.493 | 1,791               | 02/25/2026       |
| 3130AKZ25      | 55207           | FEDERAL HOME LOAN BANK    | 02/26/2021                   | 3,000,000.00 | 2,945,960.19 | 3,000,000.00 | 0.650          | AA  | 0.641 | 1,792               | 02/26/2026       |
| 3130ALHY3      | 55209           | FEDERAL HOME LOAN BANK    | 03/09/2021                   | 3,000,000.00 | 2,990,879.61 | 3,000,000.00 | 0.300          | AA  | 0.296 | 1,803               | 03/09/2026       |
| 3130ALK29      | 55219           | FEDERAL HOME LOAN BANK    | 03/17/2021                   | 3,000,000.00 | 2,984,018.70 | 3,000,000.00 | 1.000          | AA  | 0.986 | 1,811               | 03/17/2026       |
| 3130ALJP0      | 55222           | FEDERAL HOME LOAN BANK    | 03/23/2021                   | 2,045,000.00 | 2,037,848.41 | 2,043,473.07 | 1.000          | AA  | 1.002 | 1,817               | 03/23/2026       |
| 3130ALRN6      | 55223           | FEDERAL HOME LOAN BANK    | 03/23/2021                   | 3,000,000.00 | 2,977,794.03 | 3,000,000.00 | 0.920          | AA  | 0.907 | 1,817               | 03/23/2026       |
| 3130ALGJ7      | 55224           | FEDERAL HOME LOAN BANK    | 03/23/2021                   | 3,000,000.00 | 2,983,109.85 | 3,000,000.00 | 1.000          | AA  | 0.986 | 1,817               | 03/23/2026       |
| 3130ALVN1      | 55241           | FEDERAL HOME LOAN BANK    | 03/30/2021                   | 5,000,000.00 | 4,999,133.70 | 4,999,830.81 | 0.040          | AA  | 0.045 | 211                 | 10/29/2021       |
| 3130ALTS3      | 55242           | FEDERAL HOME LOAN BANK    | 03/30/2021                   | 3,000,000.00 | 2,996,305.86 | 3,000,000.00 | 0.350          | AA  | 0.345 | 1,092               | 03/28/2024       |
| 3130ALNZ3      | 55243           | FEDERAL HOME LOAN BANK    | 03/30/2021                   | 3,000,000.00 | 2,996,969.34 | 3,000,000.00 | 0.550          | AA  | 0.544 | 1,278               | 09/30/2024       |
| 3130ALNX8      | 55244           | FEDERAL HOME LOAN BANK    | 03/30/2021                   | 3,000,000.00 | 2,980,613.76 | 3,000,000.00 | 1.000          | AA  | 0.986 | 1,824               | 03/30/2026       |
| 3134GVUU0      | 54831           | FEDERAL HOME LOAN MTG COF | RP 05/14/2020                | 3,000,000.00 | 3,000,547.80 | 3,000,000.00 | 0.350          | AA  | 0.345 | 592                 | 11/14/2022       |
| 3134GVVX3      | 54848           | FEDERAL HOME LOAN MTG COF | RP 05/28/2020                | 3,000,000.00 | 2,995,474.62 | 3,000,000.00 | 0.750          | AA  | 0.740 | 1,518               | 05/28/2025       |
| 3134GVZV3      | 54849           | FEDERAL HOME LOAN MTG COP | RP 05/28/2020                | 3,000,000.00 | 3,001,016.58 | 3,000,000.00 | 0.420          | AA  | 0.414 | 785                 | 05/26/2023       |

Portfolio POOL

AP PM (PRF\_PM2) 7.3.0

| CUSIP          | Investment #     | Issuer              | Average<br>Balance | Purchase<br>Date | Par Value      | Market Value   | Book Value     | Stated<br>Rate | S&P |       | Days to<br>/aturity | Maturity<br>Date |
|----------------|------------------|---------------------|--------------------|------------------|----------------|----------------|----------------|----------------|-----|-------|---------------------|------------------|
| Federal Agency | Issues - Coupor  | ı                   |                    |                  |                |                |                |                |     |       |                     |                  |
| 3134GV2M9      | 54912            | FEDERAL HOME LO     | DAN MTG CORP       | 06/30/2020       | 3,000,000.00   | 3,001,055.64   | 3,000,000.00   | 0.300          | AA  | 0.296 | 455                 | 06/30/2022       |
| 3134GV2M9      | 54913            | FEDERAL HOME LO     | DAN MTG CORP       | 06/30/2020       | 3,000,000.00   | 3,001,055.64   | 3,000,000.00   | 0.300          | AA  | 0.296 | 455                 | 06/30/2022       |
| 3134GVX52      | 54914            | FEDERAL HOME LO     | DAN MTG CORP       | 06/30/2020       | 1,900,000.00   | 1,900,640.19   | 1,900,000.00   | 0.300          | AA  | 0.296 | 455                 | 06/30/2022       |
| 3137EAET2      | 54935            | FEDERAL HOME LO     | DAN MTG CORP       | 07/23/2020       | 5,000,000.00   | 4,999,408.95   | 4,992,581.44   |                | AA  | 0.235 | 480                 | 07/25/2022       |
| 3134GWL20      | 54992            | FEDERAL HOME LO     | DAN MTG CORP       | 09/15/2020       | 3,000,000.00   | 2,997,971.91   | 3,000,000.00   | 0.300          | AA  | 0.296 | 897                 | 09/15/2023       |
| 3134GWL20      | 54993            | FEDERAL HOME LO     | DAN MTG CORP       | 09/15/2020       | 3,000,000.00   | 2,997,971.91   | 3,000,000.00   | 0.300          | AA  | 0.296 | 897                 | 09/15/2023       |
| 3134GWZG4      | 55039            | FEDERAL HOME LO     | DAN MTG CORP       | 10/20/2020       | 3,000,000.00   | 2,955,301.08   | 3,000,000.00   | 0.600          | AA  | 0.592 | 1,663               | 10/20/2025       |
| 3134GXEJ9      | 55073            | FEDERAL HOME LO     | DAN MTG CORP       | 11/25/2020       | 3,000,000.00   | 2,967,431.76   | 3,000,000.00   | 0.640          | AA  | 0.631 | 1,698               | 11/24/2025       |
| 3134GXEA8      | 55076            | FEDERAL HOME LO     | DAN MTG CORP       | 11/30/2020       | 5,000,000.00   | 4,997,559.00   | 5,000,000.00   | 0.200          | AA  | 0.197 | 601                 | 11/23/2022       |
| 3134GXFA7      | 55077            | FEDERAL HOME LO     | DAN MTG CORP       | 11/30/2020       | 3,000,000.00   | 2,964,937.86   | 3,000,000.00   | 0.650          | AA  | 0.641 | 1,700               | 11/26/2025       |
| 3135G0U27      | 53707            | FEDERAL NATIONA     | AL MORTGAGE        | 04/13/2018       | 3,000,000.00   | 3,002,457.42   | 2,999,950.33   | 2.500          | AA  | 2.517 | 12                  | 04/13/2021       |
| 3135G0V34      | 54049            | FEDERAL NATIONA     | AL MORTGAGE        | 02/08/2019       | 3,000,000.00   | 3,186,433.17   | 2,993,640.60   | 2.500          | AA  | 2.544 | 1,040               | 02/05/2024       |
| 3135G04Q3      | 54838            | FEDERAL NATIONA     | AL MORTGAGE        | 05/22/2020       | 3,000,000.00   | 3,003,648.51   | 2,993,553.58   | 0.250          | AA  | 0.346 | 781                 | 05/22/2023       |
| 3136G4ZR7      | 54930            | FEDERAL NATIONA     | AL MORTGAGE        | 07/21/2020       | 3,000,000.00   | 2,981,543.34   | 3,000,000.00   | 0.700          | AA  | 0.690 | 1,572               | 07/21/2025       |
| 3136G4B51      | 54938            | FEDERAL NATIONA     | AL MORTGAGE        | 07/27/2020       | 3,000,000.00   | 3,000,757.62   | 3,000,000.00   | 0.420          | AA  | 0.414 | 847                 | 07/27/2023       |
| 3136G4B51      | 54943            | FEDERAL NATIONA     | AL MORTGAGE        | 07/29/2020       | 3,000,000.00   | 3,000,757.62   | 3,000,000.00   | 0.420          | AA  | 0.414 | 847                 | 07/27/2023       |
| 3136G4G23      | 54944            | FEDERAL NATIONA     | AL MORTGAGE        | 07/30/2020       | 3,000,000.00   | 2,963,523.36   | 3,000,000.00   |                | AA  | 0.592 | 1,580               | 07/29/2025       |
| 3136G4L84      | 54964            | FEDERAL NATIONA     | AL MORTGAGE        | 08/18/2020       | 3,000,000.00   | 2,958,287.79   | 3,000,000.00   | 0.570          | AA  | 0.562 | 1,600               | 08/18/2025       |
| 3136G4H63      | 54968            | FEDERAL NATIONA     | AL MORTGAGE        | 08/19/2020       | 3,000,000.00   | 2,955,638.52   | 3,000,000.00   | 0.550          | AAA | 0.542 | 1,601               | 08/19/2025       |
| 3136G42F9      | 54974            | FEDERAL NATIONA     | AL MORTGAGE        | 08/27/2020       | 3,000,000.00   | 2,964,722.40   | 2,997,356.67   | 0.625          | AA  | 0.637 | 1,609               | 08/27/2025       |
| 3136G4W41      | 54975            | FEDERAL NATION      | AL MORTGAGE        | 08/27/2020       | 3,000,000.00   | 2,968,551.78   | 3,000,000.00   | 0.650          | AA  | 0.641 | 1,607               | 08/25/2025       |
|                | Su               | btotal and Average  | 269,813,984.99     | _                | 283,445,000.00 | 282,477,764.82 | 283,393,512.52 | _              |     | 0.680 | 1,025               |                  |
| Federal Agency | Issues - Discour | nt                  |                    |                  |                |                |                |                |     |       |                     |                  |
| 313313GA0      | 54874            | Federal Farm Credit | Discount           | 06/12/2020       | 3,000,000.00   | 2,999,955.00   | 2,994,216.67   | 0.200          | AA  | 0.203 | 54                  | 05/25/2021       |
| 313313JB5      | 54926            | Federal Farm Credit | Discount           | 07/14/2020       | 3,000,000.00   | 2,999,742.51   | 2,994,843.33   |                | AA  | 0.173 | 103                 | 07/13/2021       |
| 313313JB5      | 54927            | Federal Farm Credit | Discount           | 07/14/2020       | 3,000,000.00   | 2,999,742.51   | 2,994,843.33   | 0.170          | AA  | 0.173 | 103                 | 07/13/2021       |
| 313313DY1      | 54991            | Federal Farm Credit | Discount           | 09/14/2020       | 5,000,000.00   | 5,000,000.00   | 4,996,616.67   | 0.120          | AA  | 0.121 | 4                   | 04/05/2021       |
| 313313DZ8      | 54997            | Federal Farm Credit | Discount           | 09/16/2020       | 2,000,000.00   | 2,000,000.00   | 1,998,541.11   | 0.130          | AA  | 0.131 | 5                   | 04/06/2021       |
| 313313EC8      | 55012            | Federal Farm Credit | Discount           | 09/25/2020       | 3,000,000.00   | 3,000,000.00   | 2,998,366.67   | 0.100          | AA  | 0.101 | 8                   | 04/09/2021       |
| 313313FD5      | 55019            | Federal Farm Credit | Discount           | 10/01/2020       | 5,000,000.00   | 4,999,954.15   | 4,996,715.28   | 0.110          | AA  | 0.111 | 33                  | 05/04/2021       |
| 313313FD5      | 55020            | Federal Farm Credit | Discount           | 10/01/2020       | 5,000,000.00   | 4,999,954.15   | 4,996,715.28   | 0.110          | AA  | 0.111 | 33                  | 05/04/2021       |
| 313313EH7      | 55025            | Federal Farm Credit | Discount           | 10/07/2020       | 5,000,000.00   | 5,000,000.00   | 4,997,112.50   | 0.110          | AA  | 0.111 | 13                  | 04/14/2021       |
| 313313EH7      | 55026            | Federal Farm Credit | Discount           | 10/07/2020       | 5,000,000.00   | 5,000,000.00   | 4,997,112.50   | 0.110          | AA  | 0.111 | 13                  | 04/14/2021       |
| 313313JD1      | 55027            | Federal Farm Credit | Discount           | 10/08/2020       | 5,000,000.00   | 4,999,562.50   | 4,995,333.33   | 0.120          | AA  | 0.122 | 105                 | 07/15/2021       |

Portfolio POOL

AP PM (PRF\_PM2) 7.3.0

| CUSIP         | Investment #        | Issuer                       | Average<br>Balance | Purchase<br>Date | Par Value     | Market Value | Book Value   | Stated<br>Rate | S&P | YTM Da<br>360 Mat | -     | Maturity<br>Date |
|---------------|---------------------|------------------------------|--------------------|------------------|---------------|--------------|--------------|----------------|-----|-------------------|-------|------------------|
| Federal Agenc | y Issues - Discount |                              |                    |                  |               |              |              |                |     |                   |       |                  |
| 313313JD1     | 55028               | Federal Farm Credit Discount |                    | 10/08/2020       | 5,000,000.00  | 4,999,562.50 | 4,995,333.33 | 0.120          | AA  | 0.122             | 105 C | 07/15/2021       |
| 313313EK0     | 55030               | Federal Farm Credit Discount |                    | 10/14/2020       | 5,000,000.00  | 5,000,000.00 | 4,997,188.89 | 0.110          | AA  | 0.111             | 15 C  | 04/16/2021       |
| 313313EK0     | 55031               | Federal Farm Credit Discount |                    | 10/14/2020       | 5,000,000.00  | 5,000,000.00 | 4,997,188.89 | 0.110          | AA  | 0.111             | 15 C  | 04/16/2021       |
| 313313EK0     | 55032               | Federal Farm Credit Discount |                    | 10/14/2020       | 5,000,000.00  | 5,000,000.00 | 4,997,188.89 | 0.110          | AA  | 0.111             | 15 C  | 04/16/2021       |
| 313313MF2     | 55033               | Federal Farm Credit Discount |                    | 10/14/2020       | 5,000,000.00  | 4,999,005.55 | 4,993,233.33 | 0.140          | AA  | 0.142             | 179 C | 09/27/2021       |
| 313313KG2     | 55034               | Federal Farm Credit Discount |                    | 10/16/2020       | 5,000,000.00  | 4,999,450.00 | 4,994,601.39 | 0.130          | AA  | 0.132             | 132 ( | 08/11/2021       |
| 313313NL8     | 55046               | Federal Farm Credit Discount |                    | 10/27/2020       | 3,000,000.00  | 2,999,306.67 | 2,996,056.67 | 0.130          | AA  | 0.132             | 208 1 | 10/26/2021       |
| 313313EV6     | 55048               | Federal Farm Credit Discount |                    | 10/28/2020       | 5,000,000.00  | 5,000,000.00 | 4,997,250.00 | 0.110          | AA  | 0.110             | 25 C  | 04/26/2021       |
| 313313EV6     | 55049               | Federal Farm Credit Discount |                    | 10/28/2020       | 5,000,000.00  | 5,000,000.00 | 4,997,250.00 | 0.110          | AA  | 0.110             | 25 C  | 04/26/2021       |
| 313313NL8     | 55051               | Federal Farm Credit Discount |                    | 11/02/2020       | 5,000,000.00  | 4,998,844.45 | 4,993,536.11 | 0.130          | AA  | 0.132             | 208 1 | 10/26/2021       |
| 313313NL8     | 55052               | Federal Farm Credit Discount |                    | 11/02/2020       | 5,000,000.00  | 4,998,844.45 | 4,993,536.11 | 0.130          | AA  | 0.132             | 208 1 | 10/26/2021       |
| 313313NK0     | 55065               | Federal Farm Credit Discount |                    | 11/23/2020       | 5,000,000.00  | 4,998,850.00 | 4,994,866.67 | 0.110          | AA  | 0.112             | 207 1 | 10/25/2021       |
| 313313FP8     | 55066               | Federal Farm Credit Discount |                    | 11/23/2020       | 10,000,000.00 | 9,999,880.60 | 9,996,177.78 | 0.080          | AA  | 0.080             | 43 C  | 05/14/2021       |
| 313313NM6     | 55079               | Federal Farm Credit Discount |                    | 12/03/2020       | 5,000,000.00  | 4,998,838.90 | 4,995,444.44 | 0.100          | AA  | 0.101             | 209 1 | 10/27/2021       |
| 313313NM6     | 55080               | Federal Farm Credit Discount |                    | 12/03/2020       | 5,000,000.00  | 4,998,838.90 | 4,995,444.44 | 0.100          | AA  | 0.101             | 209 1 | 10/27/2021       |
| 313313NM6     | 55081               | Federal Farm Credit Discount |                    | 12/03/2020       | 3,000,000.00  | 2,999,303.34 | 2,997,266.67 | 0.100          | AA  | 0.101             | 209 1 | 10/27/2021       |
| 313313GH5     | 55086               | Federal Farm Credit Discount |                    | 12/08/2020       | 5,000,000.00  | 4,999,830.55 | 4,997,812.50 | 0.090          | AA  | 0.090             | 61 C  | 06/01/2021       |
| 313313GH5     | 55087               | Federal Farm Credit Discount |                    | 12/08/2020       | 5,000,000.00  | 4,999,830.55 | 4,997,812.50 | 0.090          | AA  | 0.090             | 61 C  | 06/01/2021       |
| 313313GH5     | 55088               | Federal Farm Credit Discount |                    | 12/08/2020       | 5,000,000.00  | 4,999,830.55 | 4,997,812.50 | 0.090          | AA  | 0.090             | 61 C  | 06/01/2021       |
| 313313PL6     | 55089               | Federal Farm Credit Discount |                    | 12/08/2020       | 5,000,000.00  | 4,998,388.90 | 4,994,713.89 | 0.110          | AA  | 0.112             | 232 1 | 11/19/2021       |
| 313313GQ5     | 55099               | Federal Farm Credit Discount |                    | 12/15/2020       | 5,000,000.00  | 4,999,811.10 | 4,998,055.56 | 0.080          | AA  | 0.080             | 68 C  | 06/08/2021       |
| 313313GQ5     | 55100               | Federal Farm Credit Discount |                    | 12/15/2020       | 5,000,000.00  | 4,999,811.10 | 4,998,055.56 | 0.080          | AA  | 0.080             | 68 C  | 06/08/2021       |
| 313313GX0     | 55101               | Federal Farm Credit Discount |                    | 12/15/2020       | 5,000,000.00  | 4,999,791.65 | 4,997,977.78 | 0.080          | AA  | 0.080             | 75 C  | 06/15/2021       |
| 313313GX0     | 55102               | Federal Farm Credit Discount |                    | 12/15/2020       | 5,000,000.00  | 4,999,791.65 | 4,997,977.78 | 0.080          | AA  | 0.080             | 75 C  | 06/15/2021       |
| 313313HX9     | 55103               | Federal Farm Credit Discount |                    | 12/16/2020       | 5,000,000.00  | 4,999,587.50 | 4,997,437.50 | 0.090          | AA  | 0.091             | 99 C  | 07/09/2021       |
| 313313HX9     | 55104               | Federal Farm Credit Discount |                    | 12/16/2020       | 2,000,000.00  | 1,999,835.00 | 1,998,975.00 | 0.090          | AA  | 0.091             | 99 C  | 07/09/2021       |
| 313313MQ8     | 55105               | Federal Farm Credit Discount |                    | 12/16/2020       | 5,000,000.00  | 4,998,955.55 | 4,995,916.67 | 0.100          | AA  | 0.101             | 188 1 | 10/06/2021       |
| 313313JY5     | 55119               | Federal Farm Credit Discount |                    | 12/18/2020       | 5,000,000.00  | 4,999,483.35 | 4,996,833.33 | 0.100          | AA  | 0.101             | 124 C | 08/03/2021       |
| 313313JY5     | 55120               | Federal Farm Credit Discount |                    | 12/18/2020       | 5,000,000.00  | 4,999,483.35 | 4,996,833.33 | 0.100          | AA  | 0.101             | 124 C | 08/03/2021       |
| 313313LV8     | 55121               | Federal Farm Credit Discount |                    | 12/21/2020       | 5,000,000.00  | 4,999,061.10 | 4,996,250.00 | 0.100          | AA  | 0.101             | 169 C | 09/17/2021       |
| 313313MJ4     | 55122               | Federal Farm Credit Discount |                    | 12/21/2020       | 5,000,000.00  | 4,998,988.90 | 4,996,069.44 | 0.100          | AA  | 0.101             | 182 ( | 09/30/2021       |
| 313313NF1     | 55123               | Federal Farm Credit Discount |                    | 12/21/2020       | 2,000,000.00  | 1,999,548.88 | 1,998,311.12 | 0.100          | AA  | 0.101             | 203 1 | 10/21/2021       |
| 313313NV6     | 55124               | Federal Farm Credit Discount |                    | 12/21/2020       | 5,000,000.00  | 4,998,493.05 | 4,995,583.35 | 0.100          | AA  | 0.101             | 217 1 | 11/04/2021       |
| 313313HD3     | 55125               | Federal Farm Credit Discount |                    | 12/22/2020       | 3,000,000.00  | 2,999,865.00 | 2,998,642.50 | 0.090          | AA  | 0.090             | 81 C  | 06/21/2021       |
| 313313HD3     | 55126               | Federal Farm Credit Discount |                    | 12/22/2020       | 3,000,000.00  | 2,999,865.00 | 2,998,642.50 | 0.090          | AA  | 0.090             | 81 C  | 06/21/2021       |
|               |                     |                              |                    |                  |               |              |              |                |     |                   |       |                  |

Portfolio POOL

Page 4

AP PM (PRF\_PM2) 7.3.0

| CUSIP          | Investment #        | Issuer                       | Average<br>Balance | Purchase<br>Date | Par Value     | Market Value | Book Value   | Stated<br>Rate | S&P | YTM Days<br>360 Maturi | ·······       |
|----------------|---------------------|------------------------------|--------------------|------------------|---------------|--------------|--------------|----------------|-----|------------------------|---------------|
| Federal Agency | / Issues - Discount |                              |                    |                  |               |              |              |                |     |                        |               |
| 313313HU5      | 55129               | Federal Farm Credit Discount |                    | 12/29/2020       | 5,000,000.00  | 4,999,600.00 | 4,997,637.50 | 0.090          | AA  | 0.091                  | 96 07/06/2021 |
| 313313HU5      | 55130               | Federal Farm Credit Discount |                    | 12/29/2020       | 5,000,000.00  | 4,999,600.00 | 4,997,637.50 | 0.090          | AA  | 0.091                  | 96 07/06/2021 |
| 313313NN4      | 55131               | Federal Farm Credit Discount |                    | 12/29/2020       | 5,000,000.00  | 4,998,833.35 | 4,995,370.83 | 0.110          | AA  | 0.112 2                | 10 10/28/2021 |
| 313313NN4      | 55132               | Federal Farm Credit Discount |                    | 12/29/2020       | 5,000,000.00  | 4,998,833.35 | 4,995,370.83 | 0.110          | AA  | 0.112 2                | 10 10/28/2021 |
| 313313JL3      | 55133               | Federal Farm Credit Discount |                    | 12/30/2020       | 5,000,000.00  | 4,999,533.35 | 4,997,450.00 | 0.090          | AA  | 0.091 1                | 12 07/22/2021 |
| 313313KQ0      | 55134               | Federal Farm Credit Discount |                    | 12/30/2020       | 3,000,000.00  | 2,999,649.99 | 2,998,066.67 | 0.100          | AA  | 0.101 1                | 40 08/19/2021 |
| 313313NP9      | 55135               | Federal Farm Credit Discount |                    | 01/06/2021       | 5,000,000.00  | 4,998,827.80 | 4,995,888.89 | 0.100          | AA  | 0.101 2                | 11 10/29/2021 |
| 313313PW2      | 55136               | Federal Farm Credit Discount |                    | 01/07/2021       | 5,000,000.00  | 4,998,319.45 | 4,995,472.22 | 0.100          | AA  | 0.101 24               | 42 11/29/2021 |
| 313313PW2      | 55137               | Federal Farm Credit Discount |                    | 01/07/2021       | 5,000,000.00  | 4,998,319.45 | 4,995,472.22 | 0.100          | AA  | 0.101 24               | 42 11/29/2021 |
| 313313MA3      | 55138               | Federal Farm Credit Discount |                    | 01/12/2021       | 10,000,000.00 | 9,998,066.70 | 9,993,675.00 | 0.090          | AA  | 0.091 1                | 74 09/22/2021 |
| 313313MA3      | 55139               | Federal Farm Credit Discount |                    | 01/12/2021       | 5,000,000.00  | 4,999,033.35 | 4,996,837.50 | 0.090          | AA  | 0.091 1                | 74 09/22/2021 |
| 313313MA3      | 55140               | Federal Farm Credit Discount |                    | 01/12/2021       | 5,000,000.00  | 4,999,033.35 | 4,996,837.50 | 0.090          | AA  | 0.091 1                | 74 09/22/2021 |
| 313313LC0      | 55141               | Federal Farm Credit Discount |                    | 01/13/2021       | 5,000,000.00  | 4,999,366.65 | 4,997,125.00 | 0.090          | AA  | 0.091 1                | 52 08/31/2021 |
| 313313LC0      | 55142               | Federal Farm Credit Discount |                    | 01/13/2021       | 5,000,000.00  | 4,999,366.65 | 4,997,125.00 | 0.090          | AA  | 0.091 1                | 52 08/31/2021 |
| 313313PJ1      | 55143               | Federal Farm Credit Discount |                    | 01/13/2021       | 5,000,000.00  | 4,998,402.80 | 4,996,150.00 | 0.090          | AA  | 0.091 2                | 30 11/17/2021 |
| 313313MY1      | 55145               | Federal Farm Credit Discount |                    | 01/15/2021       | 5,000,000.00  | 4,998,911.10 | 4,996,222.22 | 0.100          | AA  | 0.101 1                | 96 10/14/2021 |
| 313313MY1      | 55146               | Federal Farm Credit Discount |                    | 01/15/2021       | 5,000,000.00  | 4,998,911.10 | 4,996,222.22 | 0.100          | AA  | 0.101 1                | 96 10/14/2021 |
| 313313MY1      | 55147               | Federal Farm Credit Discount |                    | 01/15/2021       | 5,000,000.00  | 4,998,911.10 | 4,996,222.22 | 0.100          | AA  | 0.101 1                | 96 10/14/2021 |
| 313313LK2      | 55148               | Federal Farm Credit Discount |                    | 01/19/2021       | 5,000,000.00  | 4,999,116.65 | 4,996,791.67 | 0.100          | AA  | 0.101 1                | 59 09/07/2021 |
| 313313LK2      | 55149               | Federal Farm Credit Discount |                    | 01/19/2021       | 5,000,000.00  | 4,999,116.65 | 4,996,791.67 | 0.100          | AA  | 0.101 1                | 59 09/07/2021 |
| 313313MB1      | 55150               | Federal Farm Credit Discount |                    | 01/19/2021       | 5,000,000.00  | 4,999,027.80 | 4,996,569.44 | 0.100          | AA  | 0.101 1                | 75 09/23/2021 |
| 313313PH5      | 55161               | Federal Farm Credit Discount |                    | 01/28/2021       | 3,000,000.00  | 2,999,045.82 | 2,998,053.33 | 0.080          | AA  | 0.081 2                | 29 11/16/2021 |
| 313313PH5      | 55162               | Federal Farm Credit Discount |                    | 01/28/2021       | 3,000,000.00  | 2,999,045.82 | 2,998,053.33 | 0.080          | AA  | 0.081 2                | 29 11/16/2021 |
| 313313QW1      | 55169               | Federal Farm Credit Discount |                    | 02/03/2021       | 5,000,000.00  | 4,998,152.80 | 4,996,411.11 | 0.080          | AA  | 0.081 2                | 66 12/23/2021 |
| 313313PA0      | 55171               | Federal Farm Credit Discount |                    | 02/09/2021       | 5,000,000.00  | 4,998,458.35 | 4,997,725.00 | 0.060          | AA  | 0.061 2                | 22 11/09/2021 |
| 313313PA0      | 55172               | Federal Farm Credit Discount |                    | 02/09/2021       | 5,000,000.00  | 4,998,458.35 | 4,997,725.00 | 0.060          | AA  | 0.061 2                | 22 11/09/2021 |
| 313313PA0      | 55173               | Federal Farm Credit Discount |                    | 02/09/2021       | 5,000,000.00  | 4,998,458.35 | 4,997,725.00 | 0.060          | AA  | 0.061 2                | 22 11/09/2021 |
| 313313JU3      | 55175               | Federal Farm Credit Discount |                    | 02/10/2021       | 5,000,000.00  | 4,999,500.00 | 4,998,819.44 | 0.050          | AA  | 0.050 12               | 20 07/30/2021 |
| 313313JU3      | 55176               | Federal Farm Credit Discount |                    | 02/10/2021       | 5,000,000.00  | 4,999,500.00 | 4,998,819.44 | 0.050          | AA  | 0.050 1                | 20 07/30/2021 |
| 313313PY8      | 55177               | Federal Farm Credit Discount |                    | 02/11/2021       | 5,000,000.00  | 4,998,305.55 | 4,997,151.39 | 0.070          | AA  | 0.071 24               | 44 12/01/2021 |
| 313313PY8      | 55178               | Federal Farm Credit Discount |                    | 02/11/2021       | 5,000,000.00  | 4,998,305.55 | 4,997,151.39 | 0.070          | AA  | 0.071 24               | 44 12/01/2021 |
| 313313PY8      | 55179               | Federal Farm Credit Discount |                    | 02/11/2021       | 5,000,000.00  | 4,998,305.55 | 4,997,151.39 | 0.070          | AA  | 0.071 24               | 44 12/01/2021 |
| 313313RM2      | 55180               | Federal Farm Credit Discount |                    | 02/11/2021       | 5,000,000.00  | 4,998,048.60 | 4,996,333.33 | 0.080          | AA  | 0.081 2                | 81 01/07/2022 |
| 313313RM2      | 55181               | Federal Farm Credit Discount |                    | 02/11/2021       | 5,000,000.00  | 4,998,048.60 | 4,996,333.33 | 0.080          | AA  | 0.081 2                | 81 01/07/2022 |
| 313313RB6      | 55184               | Federal Farm Credit Discount |                    | 02/17/2021       | 5,000,000.00  | 4,998,118.05 | 4,996,511.11 | 0.080          | AA  | 0.081 2                | 71 12/28/2021 |
|                |                     |                              |                    |                  |               |              |              |                |     |                        |               |

Portfolio POOL

Run Date: 04/16/2021 - 08:47

AP PM (PRF\_PM2) 7.3.0

| CUSIP          | Investment #        | Issuer                       | Average<br>Balance | Purchase<br>Date | Par Value     | Market Value  | Book Value   | Stated<br>Rate | S&P | YTM Days t<br>360 Maturit |              |
|----------------|---------------------|------------------------------|--------------------|------------------|---------------|---------------|--------------|----------------|-----|---------------------------|--------------|
| Federal Agency | / Issues - Discount |                              |                    |                  |               |               |              |                |     |                           |              |
| 313313KB3      | 55185               | Federal Farm Credit Discount |                    | 02/17/2021       | 3,000,000.00  | 2,999,682.51  | 2,999,150.00 | 0.060          | AA  | 0.060 12                  | 7 08/06/2021 |
| 313313KB3      | 55186               | Federal Farm Credit Discount |                    | 02/17/2021       | 3,000,000.00  | 2,999,682.51  | 2,999,150.00 | 0.060          | AA  | 0.060 12                  | 7 08/06/2021 |
| 313313KJ6      | 55191               | Federal Farm Credit Discount |                    | 02/23/2021       | 5,000,000.00  | 4,999,441.65  | 4,999,050.00 | 0.040          | AA  | 0.040 13                  | 4 08/13/2021 |
| 313313KJ6      | 55192               | Federal Farm Credit Discount |                    | 02/23/2021       | 5,000,000.00  | 4,999,441.65  | 4,999,050.00 | 0.040          | AA  | 0.040 13                  | 4 08/13/2021 |
| 313313RE0      | 55202               | Federal Farm Credit Discount |                    | 02/25/2021       | 5,000,000.00  | 4,998,097.20  | 4,996,995.83 | 0.070          | AA  | 0.071 27                  | 4 12/31/2021 |
| 313313RE0      | 55203               | Federal Farm Credit Discount |                    | 02/25/2021       | 5,000,000.00  | 4,998,097.20  | 4,996,995.83 | 0.070          | AA  | 0.071 27                  | 4 12/31/2021 |
| 313313RE0      | 55204               | Federal Farm Credit Discount |                    | 02/25/2021       | 5,000,000.00  | 4,998,097.20  | 4,996,995.83 | 0.070          | AA  | 0.071 27                  | 4 12/31/2021 |
| 313313MW5      | 55205               | Federal Farm Credit Discount |                    | 02/26/2021       | 5,000,000.00  | 4,998,922.20  | 4,997,783.33 | 0.070          | AA  | 0.071 19                  | 4 10/12/2021 |
| 313313NG9      | 55206               | Federal Farm Credit Discount |                    | 02/26/2021       | 5,000,000.00  | 4,998,866.65  | 4,997,686.11 | 0.070          | AA  | 0.071 20                  | 4 10/22/2021 |
| 313313LB2      | 55226               | Federal Farm Credit Discount |                    | 03/24/2021       | 5,000,000.00  | 4,999,370.85  | 4,999,337.50 | 0.030          | AA  | 0.030 15                  | 1 08/30/2021 |
| 313313LB2      | 55227               | Federal Farm Credit Discount |                    | 03/24/2021       | 5,000,000.00  | 4,999,370.85  | 4,999,337.50 | 0.030          | AA  | 0.030 15                  | 1 08/30/2021 |
| 313313SF6      | 55228               | Federal Farm Credit Discount |                    | 03/25/2021       | 5,000,000.00  | 4,997,923.60  | 4,997,450.00 | 0.060          | AA  | 0.061 29                  | 9 01/25/2022 |
| 313313SF6      | 55229               | Federal Farm Credit Discount |                    | 03/25/2021       | 5,000,000.00  | 4,997,923.60  | 4,997,450.00 | 0.060          | AA  | 0.061 29                  | 9 01/25/2022 |
| 313385FU5      | 54836               | Federal Home Loan Discount   |                    | 05/20/2020       | 3,000,000.00  | 2,999,960.01  | 2,994,995.00 | 0.165          | AA  | 0.168 4                   | 8 05/19/2021 |
| 313385FC5      | 54841               | Federal Home Loan Discount   |                    | 05/27/2020       | 3,000,000.00  | 2,999,973.33  | 2,994,742.92 | 0.185          | AA  | 0.188 3                   | 2 05/03/2021 |
| 313385GB6      | 54842               | Federal Home Loan Discount   |                    | 05/26/2020       | 3,000,000.00  | 2,999,954.16  | 2,994,372.92 | 0.185          | AA  | 0.188 5                   | 5 05/26/2021 |
| 313385GT7      | 54875               | Federal Home Loan Discount   |                    | 06/12/2020       | 3,000,000.00  | 2,999,881.68  | 2,994,236.67 | 0.190          | AA  | 0.193 7                   | 1 06/11/2021 |
| 313385DY9      | 55022               | Federal Home Loan Discount   |                    | 10/05/2020       | 5,000,000.00  | 5,000,000.00  | 4,997,472.22 | 0.100          | AA  | 0.100                     | 4 04/05/2021 |
| 313385EA0      | 55024               | Federal Home Loan Discount   |                    | 10/07/2020       | 5,000,000.00  | 5,000,000.00  | 4,997,219.44 | 0.110          | AA  | 0.110                     | 6 04/07/2021 |
| 313385EH5      | 55029               | Federal Home Loan Discount   |                    | 10/14/2020       | 3,000,000.00  | 3,000,000.00  | 2,998,316.50 | 0.111          | AA  | 0.111 1                   | 3 04/14/2021 |
| 313385EK8      | 55035               | Federal Home Loan Discount   |                    | 10/16/2020       | 10,000,000.00 | 10,000,000.00 | 9,994,236.67 | 0.114          | AA  | 0.114 1                   | 5 04/16/2021 |
| 313385GB6      | 55040               | Federal Home Loan Discount   |                    | 10/21/2020       | 5,000,000.00  | 4,999,923.60  | 4,996,986.11 | 0.100          | AA  | 0.101 5                   | 5 05/26/2021 |
| 313385EQ5      | 55041               | Federal Home Loan Discount   |                    | 10/21/2020       | 5,000,000.00  | 5,000,000.00  | 4,997,194.17 | 0.111          | AA  | 0.111 2                   | 0 04/21/2021 |
| 313385GD2      | 55042               | Federal Home Loan Discount   |                    | 10/21/2020       | 5,000,000.00  | 4,999,920.85  | 4,996,806.25 | 0.105          | AA  | 0.106 5                   | 7 05/28/2021 |
| 313385GB6      | 55056               | Federal Home Loan Discount   |                    | 11/09/2020       | 5,000,000.00  | 4,999,923.60  | 4,997,250.00 | 0.100          | AA  | 0.101 5                   | 5 05/26/2021 |
| 313385FZ4      | 55057               | Federal Home Loan Discount   |                    | 11/09/2020       | 3,000,000.00  | 2,999,955.84  | 2,998,366.67 | 0.100          | AA  | 0.101 5                   | 3 05/24/2021 |
| 313385FU5      | 55061               | Federal Home Loan Discount   |                    | 11/18/2020       | 10,000,000.00 | 9,999,866.70  | 9,994,995.00 | 0.099          | AA  | 0.099 4                   | 8 05/19/2021 |
| 313385FU5      | 55063               | Federal Home Loan Discount   |                    | 11/23/2020       | 5,000,000.00  | 4,999,933.35  | 4,998,033.33 | 0.080          | AA  | 0.080 4                   | 8 05/19/2021 |
| 313385FW1      | 55064               | Federal Home Loan Discount   |                    | 11/23/2020       | 10,000,000.00 | 9,999,861.10  | 9,996,022.22 | 0.080          | AA  | 0.080 5                   | 0 05/21/2021 |
| 313385FW1      | 55067               | Federal Home Loan Discount   |                    | 11/23/2020       | 5,000,000.00  | 4,999,930.55  | 4,997,837.08 | 0.087          | AA  | 0.087 5                   | 0 05/21/2021 |
| 313385GB6      | 55071               | Federal Home Loan Discount   |                    | 11/25/2020       | 3,000,000.00  | 2,999,954.16  | 2,998,635.00 | 0.090          | AA  | 0.090 5                   | 5 05/26/2021 |
| 313385GB6      | 55072               | Federal Home Loan Discount   |                    | 11/25/2020       | 3,000,000.00  | 2,999,954.16  | 2,998,635.00 | 0.090          | AA  | 0.090 5                   | 5 05/26/2021 |
| 313385GJ9      | 55082               | Federal Home Loan Discount   |                    | 12/02/2020       | 6,000,000.00  | 5,999,793.36  | 5,997,270.00 | 0.090          | AA  | 0.090 6                   | 2 06/02/2021 |
| 313385GL4      | 55084               | Federal Home Loan Discount   |                    | 12/07/2020       | 5,000,000.00  | 4,999,822.20  | 4,997,886.81 | 0.085          | AA  | 0.085 6                   | 4 06/04/2021 |
| 313385GL4      | 55085               | Federal Home Loan Discount   |                    | 12/07/2020       | 5,000,000.00  | 4,999,822.20  | 4,997,886.81 | 0.085          | AA  | 0.085 6                   | 4 06/04/2021 |
|                |                     |                              |                    |                  |               |               |              |                |     |                           |              |

Portfolio POOL

Run Date: 04/16/2021 - 08:47

AP PM (PRF\_PM2) 7.3.0

| CUSIP             | Investment #   | lssuer                     | Average<br>Balance | Purchase<br>Date | Par Value      | Market Value   | Book Value     | Stated<br>Rate | S&P | YTM D<br>360 M | •   | Maturity<br>Date |
|-------------------|----------------|----------------------------|--------------------|------------------|----------------|----------------|----------------|----------------|-----|----------------|-----|------------------|
| Federal Agency Is | ssues - Discou | nt                         |                    |                  |                |                |                |                |     |                |     |                  |
| 313385GR1         | 55090          | Federal Home Loan Discoun  | t                  | 12/09/2020       | 10,000,000.00  | 9,999,616.70   | 9,995,450.00   | 0.090          | AA  | 0.090          | 69  | 06/09/2021       |
| 313385GR1         | 55091          | Federal Home Loan Discoun  | t                  | 12/09/2020       | 10,000,000.00  | 9,999,616.70   | 9,995,450.00   | 0.090          | AA  | 0.090          | 69  | 06/09/2021       |
| 313385HP4         | 55092          | Federal Home Loan Discoun  | t                  | 12/10/2020       | 10,000,000.00  | 9,999,241.70   | 9,994,925.00   | 0.090          | AA  | 0.091          | 91  | 07/01/2021       |
| 313385HP4         | 55093          | Federal Home Loan Discoun  | t                  | 12/10/2020       | 5,000,000.00   | 4,999,620.85   | 4,997,462.50   | 0.090          | AA  | 0.091          | 91  | 07/01/2021       |
| 313385HP4         | 55094          | Federal Home Loan Discoun  | t                  | 12/10/2020       | 5,000,000.00   | 4,999,620.85   | 4,997,462.50   | 0.090          | AA  | 0.091          | 91  | 07/01/2021       |
| 313385HP4         | 55095          | Federal Home Loan Discoun  | t                  | 12/10/2020       | 5,000,000.00   | 4,999,620.85   | 4,997,462.50   | 0.090          | AA  | 0.091          | 91  | 07/01/2021       |
| 313385GY6         | 55108          | Federal Home Loan Discoun  | t                  | 12/16/2020       | 10,000,000.00  | 9,999,577.80   | 9,995,702.78   | 0.085          | AA  | 0.085          | 76  | 06/16/2021       |
| 313385DU7         | 55113          | Federal Home Loan Discoun  | t                  | 12/18/2020       | 10,000,000.00  | 10,000,000.00  | 9,997,688.89   | 0.080          | AA  | 0.080          | 0   | 04/01/2021       |
| 313385DU7         | 55114          | Federal Home Loan Discoun  | t                  | 12/18/2020       | 5,000,000.00   | 5,000,000.00   | 4,998,844.44   | 0.080          | AA  | 0.080          | 0   | 04/01/2021       |
| 313385HA7         | 55117          | Federal Home Loan Discoun  | t                  | 12/18/2020       | 10,000,000.00  | 9,999,566.70   | 9,995,450.00   | 0.090          | AA  | 0.090          | 78  | 06/18/2021       |
| 313385HA7         | 55118          | Federal Home Loan Discoun  | t                  | 12/18/2020       | 10,000,000.00  | 9,999,566.70   | 9,995,450.00   | 0.090          | AA  | 0.090          | 78  | 06/18/2021       |
| 313385EH5         | 55144          | Federal Home Loan Discoun  | t                  | 01/13/2021       | 10,000,000.00  | 10,000,000.00  | 9,997,851.30   | 0.085          | AA  | 0.085          | 13  | 04/14/2021       |
| 313385JM9         | 55153          | Federal Home Loan Discoun  | t                  | 01/22/2021       | 5,000,000.00   | 4,999,529.15   | 4,997,977.78   | 0.080          | AA  | 0.080          | 113 | 07/23/2021       |
| 313385JM9         | 55154          | Federal Home Loan Discoun  | t                  | 01/22/2021       | 5,000,000.00   | 4,999,529.15   | 4,997,977.78   | 0.080          | AA  | 0.080          | 113 | 07/23/2021       |
| 313385EX0         | 55157          | Federal Home Loan Discoun  | t                  | 01/27/2021       | 10,000,000.00  | 10,000,000.00  | 9,998,104.17   | 0.075          | AA  | 0.075          | 27  | 04/28/2021       |
| 313385JS6         | 55158          | Federal Home Loan Discoun  | t                  | 01/27/2021       | 10,000,000.00  | 9,999,016.70   | 9,995,803.89   | 0.083          | AA  | 0.083          | 118 | 07/28/2021       |
| 313385FS0         | 55182          | Federal Home Loan Discoun  | t                  | 02/12/2021       | 5,000,000.00   | 4,999,936.10   | 4,999,477.78   | 0.040          | AA  | 0.040          | 46  | 05/17/2021       |
| 313385KP0         | 55188          | Federal Home Loan Discoun  | t                  | 02/17/2021       | 3,000,000.00   | 2,999,652.51   | 2,999,120.33   | 0.058          | AA  | 0.058          | 139 | 08/18/2021       |
| 313385KW5         | 55194          | Federal Home Loan Discoun  | t                  | 02/24/2021       | 10,000,000.00  | 9,998,783.30   | 9,997,573.33   | 0.048          | AA  | 0.048          | 146 | 08/25/2021       |
| 313385LD6         | 55208          | Federal Home Loan Discoun  | t                  | 03/03/2021       | 10,000,000.00  | 9,998,300.00   | 9,996,966.67   | 0.060          | AA  | 0.060          | 153 | 09/01/2021       |
| 313385LL8         | 55211          | Federal Home Loan Discoun  | t                  | 03/10/2021       | 10,000,000.00  | 9,998,222.20   | 9,997,067.78   | 0.058          | AA  | 0.058          | 160 | 09/08/2021       |
| 313385LL8         | 55212          | Federal Home Loan Discoun  | t                  | 03/10/2021       | 10,000,000.00  | 9,998,222.20   | 9,997,067.78   | 0.058          | AA  | 0.058          | 160 | 09/08/2021       |
| 313385LL8         | 55213          | Federal Home Loan Discoun  | t                  | 03/10/2021       | 10,000,000.00  | 9,998,222.20   | 9,997,067.78   | 0.058          | AA  | 0.058          | 160 | 09/08/2021       |
| 313385GR1         | 55214          | Federal Home Loan Discoun  | t                  | 03/10/2021       | 5,000,000.00   | 4,999,808.35   | 4,999,507.08   | 0.039          | AA  | 0.039          | 69  | 06/09/2021       |
| 313385LT1         | 55216          | Federal Home Loan Discoun  | t                  | 03/17/2021       | 5,000,000.00   | 4,999,072.20   | 4,998,837.22   | 0.046          | AA  | 0.046          | 167 | 09/15/2021       |
| 313385LT1         | 55217          | Federal Home Loan Discoun  | t                  | 03/17/2021       | 10,000,000.00  | 9,998,144.40   | 9,997,522.78   | 0.049          | AA  | 0.049          | 167 | 09/15/2021       |
| 313385LT1         | 55230          | Federal Home Loan Discoun  | t                  | 03/25/2021       | 5,000,000.00   | 4,999,072.20   | 4,999,154.17   | 0.035          | AA  | 0.035          | 167 | 09/15/2021       |
| 313385MN3         | 55236          | Federal Home Loan Discoun  | t                  | 03/26/2021       | 5,000,000.00   | 4,998,966.65   | 4,999,200.00   | 0.030          | AA  | 0.031          | 186 | 10/04/2021       |
| 313385NP7         | 55237          | Federal Home Loan Discoun  | t                  | 03/26/2021       | 5,000,000.00   | 4,998,827.80   | 4,998,794.44   | 0.040          | AA  | 0.041          | 211 | 10/29/2021       |
|                   | Su             | ubtotal and Average 78     | 7,308,413.55       |                  | 778,000,000.00 | 777,901,123.42 | 777,562,842.17 |                |     | 0.088          | 123 |                  |
| Money Market      |                |                            |                    |                  |                |                |                |                |     |                |     |                  |
| SYS52411          | 52411          | Fidelity Inst Government   |                    |                  | 85,000,000.00  | 85,000,000.00  | 85,000,000.00  | 0.010          | AAA | 0.010          | 1   |                  |
| SYS52471          | 52471          | Morgan Stanley Inst Govern | nent               |                  | 115,000,000.00 | 115,000,000.00 | 115,000,000.00 | 0.030          | AAA | 0.030          | 1   |                  |

| CUSIP           | Investmen    | nt # Issuer          | Average<br>Balance   | Purchase<br>Date | Par Value        | Market Value     | Book Value       | Stated<br>Rate | S&P | YTM D<br>360 M | ays to<br>aturity | Maturity<br>Date |
|-----------------|--------------|----------------------|--|------------------|------------------|------------------|------------------|----------------|-----|----------------|-------------------|------------------|
|                 |              | Subtotal and Average | 207,903,225.81   |                  | 200,000,000.00   | 200,000,000.00   | 200,000,000.00   |                |     | 0.021          | 1                 |                  |
| Local Agency In | vestment Fun | ıds                  |  |                  |                  |                  |                  |                |     |                |                   |                  |
| SYS43           | 43           | Local Agency Investm | ent Fund   |                  | 75,000,000.00    | 75,095,238.97    | 75,000,000.00    | 0.357          |     | 0.352          | 1                 |                  |
|                 |              | Subtotal and Average | 75,000,000.00  | _                | 75,000,000.00    | 75,095,238.97    | 75,000,000.00    | _              |     | 0.352          | 1                 |                  |
| Negotiable CD's | 6            |                      |  |                  |                  |                  |                  |                |     |                |                   |                  |
| 62478U7J9       | 55058        | MUFG Union Bank NA   | N N  | 11/17/2020       | 5,000,000.00     | 5,000,565.00     | 5,000,000.00     | 0.170          | A-1 | 0.170          | 46                | 05/17/2021       |
| 62478U7H3       | 55060        | MUFG Union Bank NA   | ١  | 11/17/2020       | 5,000,000.00     | 5,000,390.00     | 5,000,000.00     | 0.160          | A-1 | 0.158          | 27                | 04/28/2021       |
| 62478UA63       | 55096        | MUFG Union Bank NA   | Ν  | 12/11/2020       | 10,000,000.00    | 10,000,830.00    | 10,000,000.00    |                | A-1 | 0.150          | 63                | 06/03/202        |
| 62478UAA4       | 55098        | MUFG Union Bank NA   | ١  | 12/15/2020       | 7,000,000.00     | 7,000,553.00     | 7,000,000.00     | 0.160          | A-1 | 0.160          | 110               | 07/20/202        |
| 62478UAF3       | 55127        | MUFG Union Bank NA   | Ν  | 12/23/2020       | 5,000,000.00     | 5,000,410.00     | 5,000,000.00     | 0.160          | A-1 | 0.160          | 109               | 07/19/202        |
| 62478UAG1       | 55128        | MUFG Union Bank NA   | Ν  | 12/28/2020       | 3,000,000.00     | 3,000,213.00     | 3,000,000.00     | 0.160          | A-1 | 0.160          | 116               | 07/26/202        |
| 62478UAR7       | 55151        | MUFG Union Bank NA   | N N  | 01/21/2021       | 5,000,000.00     | 5,000,395.00     | 5,000,000.00     | 0.150          | A-1 | 0.150          | 81                | 06/21/202        |
| 62478UAS5       | 55152        | MUFG Union Bank NA   | Ν  | 01/21/2021       | 5,000,000.00     | 5,000,240.00     | 5,000,000.00     | 0.160          | A-1 | 0.160          | 144               | 08/23/202        |
| 62478UAV8       | 55155        | MUFG Union Bank NA   | Ν  | 01/26/2021       | 5,000,000.00     | 5,000,205.00     | 5,000,000.00     | 0.120          | A-1 | 0.120          | 53                | 05/24/202        |
| 62478UB54       | 55170        | MUFG Union Bank NA   | N Contraction of the second se | 02/05/2021       | 10,000,000.00    | 10,000,300.00    | 10,000,000.00    | 0.150          | A-1 | 0.150          | 123               | 08/02/202        |
|                 |              | Subtotal and Average | 60,000,000.00  |                  | 60,000,000.00    | 60,004,101.00    | 60,000,000.00    | _              |     | 0.153          | 88                |                  |
| Federal Agency  | Issues-Coupo | on/Bullet            |  |                  |                  |                  |                  |                |     |                |                   |                  |
| 3133EMGX4       | 55068        | FEDERAL FARM CRE     | DIT BANK   | 11/23/2020       | 3,000,000.00     | 2,999,725.50     | 2,995,288.67     | 0.125          | AA  | 0.218          | 601               | 11/23/2022       |
| 3133EMUT7       | 55238        | FEDERAL FARM CRE     | EDIT BANK  | 03/29/2021       | 5,000,000.00     | 4,998,723.60     | 5,000,000.00     | 0.070          | AA  | 0.069          | 362               | 03/29/2022       |
| 3133EMUU4       | 55239        | FEDERAL FARM CRE     | EDIT BANK  | 03/29/2021       | 5,000,000.00     | 4,995,885.90     | 4,999,170.82     | 0.120          | AA  | 0.128          | 607               | 11/29/2022       |
| 3130AKDH6       | 55043        | FEDERAL HOME LOA     | AN BANK  | 10/22/2020       | 5,000,000.00     | 4,996,786.75     | 4,994,859.53     | 0.125          | AA  | 0.189          | 568               | 10/21/2022       |
| 3130AKDW3       | 55044        | FEDERAL HOME LOA     | AN BANK  | 10/26/2020       | 5,000,000.00     | 5,000,661.25     | 5,000,000.00     | 0.130          | AA  | 0.128          | 239               | 11/26/202        |
| 3130ALRG1       | 55221        | FEDERAL HOME LOA     | AN BANK  | 03/18/2021       | 5,000,000.00     | 4,994,010.85     | 4,994,599.44     | 0.125          | AA  | 0.178          | 715               | 03/17/2023       |
| 3130ALT95       | 55225        | FEDERAL HOME LOA     | AN BANK  | 03/24/2021       | 5,000,000.00     | 4,999,599.35     | 4,999,994.94     | 0.020          | AA  | 0.020          | 82                | 06/22/202        |
| 3137EAFA2       | 55083        | FEDERAL HOME LOA     | AN MTG CORP  | 12/04/2020       | 3,000,000.00     | 2,995,366.05     | 2,997,351.75     | 0.250          | AA  | 0.279          | 977               | 12/04/2023       |
|                 |              | Subtotal and Average | 20,500,810.06  | -                | 36,000,000.00    | 35,980,759.25    | 35,981,265.15    | -              |     | 0.140          | 489               |                  |
|                 |              | Total and Average    | 1,420,526,434.41   |                  | 1,432,445,000.00 | 1,431,458,987.46 | 1,431,937,619.84 |                |     | 0.214          | 286               |                  |

| CUSIP | Investment #   | lssuer       | Average<br>Balance | Purchase<br>Date   | Par Value        | Market Value     | Book Value       | Stated<br>Rate | S&P | YTM Day<br>360 Matu |     |
|-------|----------------|--------------|--------------------|--------------------|------------------|------------------|------------------|----------------|-----|---------------------|-----|
|       | Ave            | rage Balance | 0.00               | Accrued Interest a | t Purchase       | 231.11           | 231.11           |                |     |                     | 0   |
|       |                |              |                    | Subtotal           |                  | 231.11           | 231.11           |                |     |                     |     |
|       | Total Cash and | Investments  | 1,420,526,434.41   |                    | 1,432,445,000.00 | 1,431,459,218.57 | 1,431,937,850.95 |                |     | 0.214               | 286 |



## City Pool Portfolio Aging Report By Maturity Date As of April 1, 2021

|                                     |              |                |           |                 |            | Maturity       | Percent      | Current          | Current          |
|-------------------------------------|--------------|----------------|-----------|-----------------|------------|----------------|--------------|------------------|------------------|
|                                     |              |                |           |                 |            | Par Value      | of Portfolio | Book Value       | Market Value     |
| Aging Interval: 0 days              | ( 04/01/2021 | - 04/01/2021)  |           | 5 Maturities    | 0 Payments | 290,000,000.00 | 20.25%       | 289,996,533.33   | 290,095,238.97   |
| Aging Interval: 1 - 30 days         | ( 04/02/2021 | - 05/01/2021)  |           | 23 Maturities   | 0 Payments | 119,000,000.00 | 8.31%        | 118,954,110.05   | 119,003,948.95   |
| Aging Interval: 31 - 90 days        | ( 05/02/2021 | - 06/30/2021 ) |           | 44 Maturities   | 0 Payments | 244,000,000.00 | 17.03%       | 243,888,008.72   | 243,996,685.36   |
| Aging Interval: 91 - 180 days       | ( 07/01/2021 | - 09/28/2021 ) |           | 56 Maturities   | 0 Payments | 306,500,000.00 | 21.40%       | 306,366,015.32   | 306,530,147.04   |
| Aging Interval: 181 - 360 days      | ( 09/29/2021 | - 03/27/2022)  |           | 53 Maturities   | 0 Payments | 234,000,000.00 | 16.34%       | 233,849,494.75   | 234,105,099.45   |
| Aging Interval: 361 - 1080 days     | ( 03/28/2022 | - 03/16/2024 ) |           | 30 Maturities   | 0 Payments | 101,900,000.00 | 7.11%        | 101,842,920.60   | 102,191,614.41   |
| Aging Interval: 1081 days and after | ( 03/17/2024 | - )            |           | 46 Maturities   | 0 Payments | 137,045,000.00 | 9.57%        | 137,040,537.07   | 135,536,253.28   |
|                                     |              |                | Total for | 257 Investments | 0 Payments |                | 100.00       | 1,431,937,619.84 | 1,431,458,987.46 |



## City Pool Portfolio Portfolio Management Portfolio Summary February 28, 2021

| Investments   | Par<br>Value             | Market<br>Value  | Book<br>Value    | % of<br>Portfolio | Term  | Days to<br>Maturity | YTM<br>360 Equiv. | YTM<br>365 Equiv. |
|---|--------------------------|------------------|------------------|-------------------|-------|---------------------|-------------------|-------------------|
| Federal Agency Issues - Coupon                            | 273,400,000.00           | 273,201,613.25   | 273,348,512.60   | 19.63             | 1,101 | 879                 | 0.659             | 0.669             |
| Federal Agency Issues - Discount                          | 804,000,000.00           | 803,820,759.48   | 803,499,027.14   | 57.69             | 221   | 127                 | 0.098             | 0.100             |
| Money Market  | 165,000,000.00           | 165,000,000.00   | 165,000,000.00   | 11.85             | 1     | 1                   | 0.021             | 0.021             |
| Local Agency Investment Funds                             | 75,000,000.00            | 75,170,348.85    | 75,000,000.00    | 5.38              | 1     | 1                   | 0.401             | 0.407             |
| Negotiable CD's   | 60,000,000.00            | 60,003,677.00    | 60,000,000.00    | 4.31              | 181   | 119                 | 0.153             | 0.155             |
| Federal Agency Issues-Coupon/Bullet                       | 16,000,000.00            | 15,992,457.12    | 15,986,903.31    | 1.15              | 694   | 579                 | 0.192             | 0.195             |
| Investments   | 1,393,400,000.00         | 1,393,188,855.70 | 1,392,834,443.05 | 100.00%           | 360   | 258                 | 0.219             | 0.222             |
| Cash and Accrued Interest<br>Accrued Interest at Purchase |                          | 201.11           | 004.44           |                   |       |                     |                   |                   |
| Subtotal  |                          | 201.11           | 201.11           |                   |       |                     |                   |                   |
|   |                          | 201.11           | 201.11           |                   |       |                     |                   |                   |
| Total Cash and Investments                                | 1,393,400,000.00         | 1,393,189,056.81 | 1,392,834,644.16 |                   | 360   | 258                 | 0.219             | 0.222             |
| Total Earnings  | February 28 Month Ending | Fiscal Year To D | Date             |                   |       |                     |                   |                   |
| Current Year  | 246,883.09               | 3,536,95         | 57.46            |                   |       |                     |                   |                   |
| Average Daily Balance                                     | 1,380,578,660.30         | 1,279,434,23     | 39.73            |                   |       |                     |                   |                   |
| Effective Rate of Return                                  | 0.23%                    |                  | 0.42%            |                   |       |                     |                   |                   |

Treasury Bureau, Finance Department

Reporting period 02/01/2021-02/28/2021

Run Date: 03/29/2021 - 10:31

| CUSIP          | Investment #    | Avera<br>Issuer Balar    | •          | Par Value    | Market Value | Book Value   | Stated<br>Rate | S&P |       | Days to<br>/laturity | Maturity<br>Date |
|----------------|-----------------|--------------------------|------------|--------------|--------------|--------------|----------------|-----|-------|----------------------|------------------|
| Federal Agency | Issues - Coupon |                          |            |              |              |              |                |     |       |                      |                  |
| 3133EKUA2      | 54315           | FEDERAL FARM CREDIT BANK | 07/01/2019 | 3,000,000.00 | 3,097,386.93 | 2,999,345.03 | 1.850          | AA  | 1.836 | 702                  | 02/01/2023       |
| 3133EKTP1      | 54320           | FEDERAL FARM CREDIT BANK | 07/05/2019 | 3,000,000.00 | 3,004,883.94 | 2,999,685.90 | 1.770          | AA  | 1.849 | 35                   | 04/05/2021       |
| 3133EKVD5      | 54333           | FEDERAL FARM CREDIT BANK | 07/18/2019 | 3,000,000.00 | 3,047,159.85 | 2,999,080.70 | 1.875          | AA  | 1.885 | 323                  | 01/18/2022       |
| 3133EKVC7      | 54334           | FEDERAL FARM CREDIT BANK | 07/19/2019 | 3,000,000.00 | 3,020,970.72 | 2,999,425.00 | 1.875          | AA  | 1.900 | 140                  | 07/19/2021       |
| 3133EKP67      | 54403           | FEDERAL FARM CREDIT BANK | 09/17/2019 | 2,500,000.00 | 2,521,368.40 | 2,497,548.26 | 1.625          | AA  | 1.784 | 200                  | 09/17/2021       |
| 3133ELQX5      | 54732           | FEDERAL FARM CREDIT BANK | 03/03/2020 | 3,000,000.00 | 3,000,253.74 | 2,998,997.22 | 1.460          | AA  | 1.457 | 732                  | 03/03/2023       |
| 3133ELRZ9      | 54737           | FEDERAL FARM CREDIT BANK | 03/10/2020 | 3,000,000.00 | 3,000,734.91 | 3,000,000.00 | 1.240          | AA  | 1.223 | 739                  | 03/10/2023       |
| 3133ELRZ9      | 54738           | FEDERAL FARM CREDIT BANK | 03/10/2020 | 3,000,000.00 | 3,000,734.91 | 3,000,000.00 | 1.240          | AA  | 1.223 | 739                  | 03/10/2023       |
| 3133ELRZ9      | 54739           | FEDERAL FARM CREDIT BANK | 03/10/2020 | 3,000,000.00 | 3,000,734.91 | 3,000,000.00 | 1.240          | AA  | 1.223 | 739                  | 03/10/2023       |
| 3133ELA95      | 54843           | FEDERAL FARM CREDIT BANK | 05/26/2020 | 3,000,000.00 | 3,000,012.33 | 2,999,484.72 | 0.190          | AA  | 0.210 | 270                  | 11/26/2021       |
| 3133ELA95      | 54844           | FEDERAL FARM CREDIT BANK | 05/26/2020 | 3,000,000.00 | 3,000,012.33 | 2,999,411.11 | 0.190          | AA  | 0.214 | 270                  | 11/26/2021       |
| 3133ELK37      | 54880           | FEDERAL FARM CREDIT BANK | 06/16/2020 | 3,000,000.00 | 3,004,954.20 | 3,000,000.00 | 0.780          | AA  | 0.769 | 1,568                | 06/16/2025       |
| 3133ELL85      | 54884           | FEDERAL FARM CREDIT BANK | 06/17/2020 | 3,000,000.00 | 3,004,222.56 | 3,000,000.00 | 0.680          | AA  | 0.671 | 1,204                | 06/17/2024       |
| 3133ELN26      | 54891           | FEDERAL FARM CREDIT BANK | 06/22/2020 | 3,000,000.00 | 3,003,998.61 | 2,999,215.00 |                | AA  | 0.276 | 478                  | 06/22/2022       |
| 3133ELW67      | 54931           | FEDERAL FARM CREDIT BANK | 07/21/2020 | 3,000,000.00 | 2,999,963.34 | 2,998,958.33 | 0.220          | AA  | 0.242 | 507                  | 07/21/2022       |
| 3133EL6P4      | 54988           | FEDERAL FARM CREDIT BANK | 09/09/2020 | 3,000,000.00 | 2,999,551.74 | 3,000,000.00 | 0.140          | AA  | 0.138 | 283                  | 12/09/2021       |
| 3133EL6P4      | 54989           | FEDERAL FARM CREDIT BANK | 09/09/2020 | 3,000,000.00 | 2,999,551.74 | 3,000,000.00 | 0.140          | AA  | 0.138 | 283                  | 12/09/2021       |
| 3133EMAT9      | 55009           | FEDERAL FARM CREDIT BANK | 09/24/2020 | 3,000,000.00 | 3,000,056.01 | 2,997,655.99 | 0.170          | AA  | 0.217 | 570                  | 09/22/2022       |
| 3133EMKH4      | 55109           | FEDERAL FARM CREDIT BANK | 12/16/2020 | 5,000,000.00 | 4,997,199.30 | 4,997,760.78 | 0.160          | AA  | 0.183 | 654                  | 12/15/2022       |
| 3133EMKG6      | 55112           | FEDERAL FARM CREDIT BANK | 12/17/2020 | 5,000,000.00 | 4,994,619.55 | 4,999,082.41 | 0.200          | AA  | 0.205 | 836                  | 06/15/2023       |
| 3130AF5B9      | 53881           | FEDERAL HOME LOAN BANK   | 10/12/2018 | 2,000,000.00 | 2,035,669.82 | 1,999,733.98 | 3.000          | AA  | 2.981 | 225                  | 10/12/2021       |
| 3130AGLD5      | 54256           | FEDERAL HOME LOAN BANK   | 06/07/2019 | 3,000,000.00 | 3,018,866.73 | 2,999,551.44 | 1.875          | AA  | 1.893 | 128                  | 07/07/2021       |
| 3130AGLD5      | 54257           | FEDERAL HOME LOAN BANK   | 06/07/2019 | 3,000,000.00 | 3,018,866.73 | 2,999,551.44 | 1.875          | AA  | 1.893 | 128                  | 07/07/2021       |
| 3130AHSR5      | 54606           | FEDERAL HOME LOAN BANK   | 12/20/2019 | 3,000,000.00 | 3,037,597.77 | 2,998,699.50 | 1.625          | AA  | 1.657 | 294                  | 12/20/2021       |
| 3130AHSR5      | 54607           | FEDERAL HOME LOAN BANK   | 12/20/2019 | 2,000,000.00 | 2,025,065.18 | 1,999,133.00 | 1.625          | AA  | 1.657 | 294                  | 12/20/2021       |
| 3130AHSR5      | 54608           | FEDERAL HOME LOAN BANK   | 12/20/2019 | 3,000,000.00 | 3,037,597.77 | 2,998,699.50 | 1.625          | AA  | 1.657 | 294                  | 12/20/2021       |
| 3130AJ7E3      | 54702           | FEDERAL HOME LOAN BANK   | 02/21/2020 | 2,000,000.00 | 2,048,413.74 | 1,997,585.43 | 1.375          | AA  | 1.418 | 718                  | 02/17/2023       |
| 3130AJAX7      | 54762           | FEDERAL HOME LOAN BANK   | 03/25/2020 | 3,000,000.00 | 3,001,722.09 | 3,000,000.00 | 1.550          | AA  | 1.529 | 1,120                | 03/25/2024       |
| 3130AJGR4      | 54780           | FEDERAL HOME LOAN BANK   | 04/08/2020 | 3,000,000.00 | 3,001,166.61 | 3,000,000.00 | 0.800          | AA  | 0.789 | 403                  | 04/08/2022       |
| 3130AJPT0      | 54881           | FEDERAL HOME LOAN BANK   | 06/16/2020 | 3,000,000.00 | 2,965,560.63 | 3,000,000.00 | 0.760          | AA  | 0.750 | 1,568                | 06/16/2025       |
| 3130AJS91      | 54903           | FEDERAL HOME LOAN BANK   | 06/24/2020 | 5,000,000.00 | 5,001,208.00 | 5,000,000.00 | 0.190          | AA  | 0.187 | 56                   | 04/26/2021       |
| 3130AJSH3      | 54908           | FEDERAL HOME LOAN BANK   | 06/26/2020 | 3,000,000.00 | 3,000,313.89 | 2,999,985.44 | 0.180          | AA  | 0.184 | 25                   | 03/26/2021       |
| 3130AJU64      | 54924           | FEDERAL HOME LOAN BANK   | 07/13/2020 | 5,000,000.00 | 5,000,613.25 | 4,999,940.80 | 0.160          | AA  | 0.170 | 35                   | 04/05/2021       |
| 3130AJU64      | 54925           | FEDERAL HOME LOAN BANK   | 07/13/2020 | 5,000,000.00 | 5,000,613.25 | 4,999,940.80 | 0.160          | AA  | 0.170 | 35                   | 04/05/2021       |
| 3130AJY52      | 54959           | FEDERAL HOME LOAN BANK   | 08/14/2020 | 2,000,000.00 | 1,999,172.62 | 1,997,199.08 | 0.125          | AA  | 0.219 | 529                  | 08/12/2022       |

Portfolio POOL

AP PM (PRF\_PM2) 7.3.0

| 1310AKH0       55005       FEDERAL HOME LOAN BANK       09/23/02/0       5,000,000       5,001,317,55       5,000,000,00       0.120       AA       0.118       114       08/2         3130AKBC7       55014       FEDERAL HOME LOAN BANK       09/29/020       3,000,000,00       3,001,443.93       3,000,000,00       0.125       AA       0.123       A3       0.123       AA       0.123       A3       0.123       A3       0.123       A3       0.123       A3       0.125       A3       0.123       A3       0.123       A3       0.123       A3       0.123       A3       0.125       A3       0.123       A3       0.123       A3       0.123       A3       0.123       A3       0.125       A3       0.123       A3       0.123       A3       0.125       A3       0.123       A3       0.133       1.749       1.123       134       1.743       1.733 </th <th>CUSIP</th> <th>Investment #</th> <th></th> <th>verage Purchase<br/>alance Date</th> <th>Par Value</th> <th>Market Value</th> <th>Book Value</th> <th>Stated<br/>Rate</th> <th>S&amp;P</th> <th></th> <th>Days to<br/>Maturity</th> <th>Maturity<br/>Date</th>   | CUSIP          | Investment #    |                          | verage Purchase<br>alance Date | Par Value    | Market Value | Book Value   | Stated<br>Rate | S&P |       | Days to<br>Maturity | Maturity<br>Date |
|---|----------------|-----------------|--------------------------|--------------------------------|--------------|--------------|--------------|----------------|-----|-------|---------------------|------------------|
| 3130AKH9       5506       FEDERAL HOME LOAN BANK       09229202       5,000,000       5,01,317,55       5,000,000,00       0,120       AA       0,118       140       062         3130AK607       55014       FEDERAL HOME LOAN BANK       09229202       3,000,000,00       3,001,44333       3,000,000,00       0,125       AA       0,125       AA       0,125       AA       0,123       123       083         3130AK609       55169       FEDERAL HOME LOAN BANK       09302020       3,000,000,00       2,955,1234       3,000,000,00       0,000       AA       0,439       1,782       012         3130AK609       55169       FEDERAL HOME LOAN BANK       01272021       3,000,000,00       2,955,1344       3,000,000,00       0,500       AA       0,439       1,749       012         3130AK603       55165       FEDERAL HOME LOAN BANK       01220221       3,000,000,00       2,951,330,12       3,000,000,00       0,500       AA       0,439       1,749       012         3130AK133       55167       FEDERAL HOME LOAN BANK       01220221       3,000,000,00       2,951,356,14       3,000,000,00       6,20       AA       0,569       AA       0,519       1,759       1,729       1,739       1,729       1,739       1,   | Federal Agency | Issues - Coupon |                          |                                |              |              |              |                |     |       |                     |                  |
| 3130AKBD7       55014       FEDEFAL HOME LOAN BANK       09302202       3.000.000.0       3.001.443.93       3.000.000.0       0.110       AA       0.113       213       023         3130AKBD7       55018       FEDEFAL HOME LOAN BANK       09302202       3.000.000.0       3.001.443.93       3.000.000.0       0.125       AA       0.123       213       083         3130AKBD5       5519       FEDEFAL HOME LOAN BANK       01272221       3.000.000.0       2.985,623.45       3.000.000.0       0.500       AA       0.431       1.792       012         3130AKBD5       55163       FEDEFAL HOME LOAN BANK       01272221       3.000.000.0       2.985,624.45       3.000.000.0       0.500       AA       0.431       1.749       012         3130AKBD5       55164       FEDEFAL HOME LOAN BANK       01282221       3.000.000.0       2.985,624.51       3.000.000.0       0.500       AA       0.528       AA       0.529       AA       0.513       1.749       012         3130AKB3       56167       FEDEFAL HOME LOAN BANK       01282221       3.000.000.0       2.985,354.44       3.000.000.0       0.500       AA       0.529       AA       0.513       1.749       012         3130AKB4       56167       FEDEF   | 3130AJY52      | 54960           | FEDERAL HOME LOAN BANK   | 08/14/2020                     | 2,000,000.00 | 1,999,172.62 | 1,997,199.08 | 0.125          | AA  | 0.219 | 529                 | 08/12/2022       |
| 3130AKBC9       \$5017       FEDEFAL HOME LOAN BANK       09/30/2020       3,000,000.00       3,001,443.93       3,000,000.00       0.125       AA       0.123       IAA       0.123       130       06/30         3130AKBC9       \$5019       FEDEFAL HOME LOAN BANK       01/27/2021       3,000,000.00       2,985,224.54       3,000,000.00       0.500       AA       0.423       1,739       01/2         3130AKBC9       \$5163       FEDEFAL HOME LOAN BANK       01/27/2021       3,000,000.00       2,985,204.45       3,000,000.00       0.500       AA       0.433       1,749       01/2         3130AKBC9       \$5164       FEDEFAL HOME LOAN BANK       01/28/2021       3,000,000.00       2,985,301.12       3,000,000.00       0.500       AA       0.572       1,749       01/2         3130AKBC9       \$5167       FEDEFAL HOME LOAN BANK       01/29/2021       3,000,000.00       2,985,028.45       3,000,000.00       0.500       AA       0.521       1,796       01/2         3130AKN9       \$5167       FEDEFAL HOME LOAN BANK       01/29/2021       3,000,000.00       2,985,028.45       3,000,000.00       0.500       AA       0.521       AA       0.512       AA       0.511       1,796       01/2       3130AKV9       55167  | 3130AKAH9      | 55006           | FEDERAL HOME LOAN BANK   | 09/23/2020                     | 5,000,000.00 | 5,001,317.55 | 5,000,000.00 | 0.120          | AA  | 0.118 | 114                 | 06/23/2021       |
| 3130AKBC9       55118       FEDERAL HOME LOAN BANK       01/27/2021       3,000,000,00       2,955,123,45       3,000,000,00       0.500       AA       0.295       1/27       0/12       0   | 3130AKBD7      | 55014           | FEDERAL HOME LOAN BANK   | 09/29/2020                     | 3,000,000.00 | 3,000,729.75 | 2,999,938.54 | 0.110          | AA  | 0.115 | 120                 | 06/29/2021       |
| 3130AKMD5       55159       FEDERAL HOME LOAN BANK       01/27/2021       3,000,000,00       2,955,123.45       3,000,000,00       AAA       0.29       1,792       01/2         3130AKMD5       55160       FEDERAL HOME LOAN BANK       01/27/2021       3,000,000,00       2,955,183.44       3,000,000,00       6,500       AAA       0.29       1,793       01/2         3130AKMD3       55164       FEDERAL HOME LOAN BANK       01/28/2021       3,000,000,00       2,951,383.41       3,000,000,00       6,500       AA       0.493       1,794       01/2         3130AKM3       55166       FEDERAL HOME LOAN BANK       01/28/2021       3,000,000,00       2,951,383.41       3,000,000,00       6,500       AA       0.501       AA       0.501       1,795       01/2         3130AKM13       55167       FEDERAL HOME LOAN BANK       01/29/2021       3,000,000,00       2,956,309.23       3,000,000,00       6,500       AA       0.650       AA       0.618       1.814       02/1         3130AKM3       55167       FEDERAL HOME LOAN BANK       02/1/2021       3,000,000,00       2,965,304.24       3,000,000,00       6,500       AA       0.649       1.814       02/1         3130ALXM3       55197       FEDERAL HOME LOAN BANK   | 3130AKBC9      | 55017           | FEDERAL HOME LOAN BANK   | 09/30/2020                     | 3,000,000.00 | 3,001,443.93 | 3,000,000.00 | 0.125          | AA  | 0.123 | 213                 | 09/30/2021       |
| 3130AKUG1       55160       FEDERAL HOME LOAN BANK       01/27/2021       3,000,000,00       2,985,284,45       3,000,000,00       0,300       AAA       0,206       1,733       01/2         3130AKUS6       55163       FEDERAL HOME LOAN BANK       01/28/2021       3,000,000,00       2,955,183,341       3,000,000,00       0,500       AA       0,510       AA       0,501       AA       0,501       1,749       01/2         3130AKUS3       55165       FEDERAL HOME LOAN BANK       01/28/2021       3,000,000,00       2,965,026,45       3,000,000,00       0,500       AA       0,502       AA       0,510       1,749       01/2         3130AKU34       55167       FEDERAL HOME LOAN BANK       01/29/2021       3,000,000,00       2,965,026,45       3,000,000,00       AA       0,502       AA       0,510       AA       0,411       3,510       0,296,334,94       2,999,702,33       0,500       AA       0,403       1,515       0,717       AA       0,403       1,515       0,713       3,000,000,00       2,555,255,555       3,500,000,00       0,500       AA       0,418       1,81   | 3130AKBC9      | 55018           | FEDERAL HOME LOAN BANK   | 09/30/2020                     | 3,000,000.00 | 3,001,443.93 | 3,000,000.00 | 0.125          | AA  | 0.123 | 213                 | 09/30/2021       |
| 3130AKN69       55163       FEDERAL HOME LOAN BANK       01/28/2021       3,000,000.00       2,955,183.84       3,000,000.00       0,500       AA       0,430       1,744       01/23         3130AK03       55164       FEDERAL HOME LOAN BANK       01/28/2021       3,000,000.00       2,965,326.45       3,000,000.00       0,500       AA       0,513       1,744       01/23         3130AK73       55166       FEDERAL HOME LOAN BANK       01/29/2021       3,000,000.00       2,965,026.45       3,000,000.00       0,600       AA       0,513       1,755       01/23         3130AK744       55167       FEDERAL HOME LOAN BANK       02/17/2021       3,000,000.00       2,965,026.45       3,000,000.00       0,600       AA       0,513       1,765       01/23         3130AK744       55187       FEDERAL HOME LOAN BANK       02/17/2021       3,000,000.00       2,965,265.65       3,000,000.00       AA       0,592       1,809       2/2         3130AL7G3       55187       FEDERAL HOME LOAN BANK       02/2/2021       3,000,000.00       2,965,265.05       3,000,000.00       0,500       AA       0,592       1,820       0/22         3130AL7G3       55195       FEDERAL HOME LOAN BANK       02/2/2021       3,000,000.00       2,965,265.05 <td>3130AKMD5</td> <td>55159</td> <td>FEDERAL HOME LOAN BANK</td> <td>01/27/2021</td> <td>3,000,000.00</td> <td>2,955,123.45</td> <td>3,000,000.00</td> <td>0.500</td> <td>AA</td> <td>0.493</td> <td>1,792</td> <td>01/26/2026</td>         | 3130AKMD5      | 55159           | FEDERAL HOME LOAN BANK   | 01/27/2021                     | 3,000,000.00 | 2,955,123.45 | 3,000,000.00 | 0.500          | AA  | 0.493 | 1,792               | 01/26/2026       |
| 3130AKU53       55164       FEDERAL HOME LOAN BANK       01/28/2021       3,000,000.00       2,951,926.41       3,000,000.00       0.580       AA       0.572       1,749       01/2         3130AKVQ3       55165       FEDERAL HOME LOAN BANK       01/28/2021       3,000,000.00       2,961,30.12       3,000,000.00       0.580       AA       0.572       1,749       01/2         3130AKT3       55165       FEDERAL HOME LOAN BANK       01/29/2021       3,000,000.00       2,965,092.03       3,000,000.00       0.580       AA       0.573       1,796       01/2         3130AKX4       55187       FEDERAL HOME LOAN BANK       02/17/2021       3,000,000.00       2,965,392.03       3,000,000.00       0.600       AA       0.580       AA       0.571       1,416       0/1         3130ALS1       55187       FEDERAL HOME LOAN BANK       02/1/2021       3,000,000.00       2,955,265.05       3,000,000.00       0.500       AA       0.592       1,816       0/1         3130ALS4       55198       FEDERAL HOME LOAN BANK       02/24/2021       3,000,000.00       2,955,265.05       3,000,000.00       0.550       AA       0.474       1,821       0/2         3130ALS4       55197       FEDERAL HOME LOAN BANK       02/24/2021  | 3130AKU61      | 55160           | FEDERAL HOME LOAN BANK   | 01/27/2021                     | 3,000,000.00 | 2,985,204.45 | 3,000,000.00 | 0.300          | AAA | 0.296 | 1,793               | 01/27/2026       |
| 3130AKPQ3       55165       FEDERAL HOME LOAN BANK       01/28/2021       3,000,000.00       2,961,330,12       3,000,000.00       0.300       AA       0.296       1,794       01/2         3130AKT3       55166       FEDERAL HOME LOAN BANK       01/29/2021       3,000,000.00       2,965,026.45       3,000,000.00       0.500       AA       0.590       1,795       01/2         3130AKY04       55187       FEDERAL HOME LOAN BANK       02/12/2021       3,000,000.00       2,965,309.20       3,000,000.00       0.600       AA       0.592       1,80       0.572       1,814       02/1         3130AKY04       55187       FEDERAL HOME LOAN BANK       02/12/2021       3,000,000.00       2,965,305.21       3,000,000.00       0.600       AA       0.493       1,814       02/1         3130ALY04       55193       FEDERAL HOME LOAN BANK       02/24/2021       3,000,000.00       2,965,355.25       3,000,000.00       0.600       AA       0.493       1,815       02/2         3130ALV4       55196       FEDERAL HOME LOAN BANK       02/24/2021       3,000,000.00       2,966,974.06       3,000,000.00       0.650       AA       0.641       1,821       0/2         3130ALS4       55197       FEDERAL HOME LOAN BANK       02/24/2021  | 3130AKN69      | 55163           | FEDERAL HOME LOAN BANK   | 01/28/2021                     | 3,000,000.00 | 2,955,183.84 | 3,000,000.00 | 0.500          | AA  | 0.493 | 1,794               | 01/28/2026       |
| 3130AKTT3       55166       FEDERAL HOME LOAN BANK       01/29/2021       3,000,000.00       2,955,026.45       3,000,000.00       0.520       AA       0.295       1/795       01/2         3130AKXY9       55167       FEDERAL HOME LOAN BANK       01/29/2021       3,000,000.00       2,955,092.0       3,000,000.00       0.500       AA       0.513       1.795       01/2         3130AKX40       55187       FEDERAL HOME LOAN BANK       02/17/2021       3,000,000.00       2,955,365.05       3,000,000.00       0.500       AA       0.493       1.814       02/1         3130ALX51       55197       FEDERAL HOME LOAN BANK       02/24/2021       3,000,000.00       2,955,255.05       3,000,000.00       0.750       AA       0.740       1.821       02/2         3130ALC34       55197       FEDERAL HOME LOAN BANK       02/24/2021       3,000,000.00       2,968,974.06       3,000,000.00       0.650       AA       0.641       1.821       02/2         3130ALS48       55197       FEDERAL HOME LOAN BANK       02/24/2021       3,000,000.00       2,968,974.06       3,000,000.00       0.650       AA       0.641       1.821       02/2         3130ALS48       55199       FEDERAL HOME LOAN BANK       02/24/2021       3,000,000.00   | 3130AKU53      | 55164           | FEDERAL HOME LOAN BANK   | 01/28/2021                     | 3,000,000.00 | 2,951,926.41 | 3,000,000.00 | 0.520          | AA  | 0.513 | 1,794               | 01/28/2026       |
| 3130AKVY9       55167       FEDERAL HOME LOAN BANK       01/29/2021       3,000,000.00       2,951,668.14       3,000,000.00       0.600       AA       0.513       1,795       01/2         3130AKXQ4       55183       FEDERAL HOME LOAN BANK       02/17/2021       3,000,000.00       2,956,399.20       3,000,000.00       0.600       AA       0.592       AA       0.618       1.814       02/1         3130ALS1       55197       FEDERAL HOME LOAN BANK       02/17/2021       3,000,000.00       2,953,714.47       3,000,000.00       0.600       AA       0.493       1.815       02/1         3130ALS7G3       55193       FEDERAL HOME LOAN BANK       02/24/2021       3,000,000.00       2,955,265.05       3,000,000.00       0.750       AA       0.40       1.821       02/2         3130ALCV4       55196       FEDERAL HOME LOAN BANK       02/24/2021       3,000,000.00       2,968,874.06       3,000,000.00       0.650       AA       0.641       1.821       02/2         3130ALSX8       55197       FEDERAL HOME LOAN BANK       02/24/2021       3,000,000.00       2,965,839.00       3,000,000.00       0.650       AA       0.616       1.821       02/2         3130ALSX8       55199       FEDERAL HOME LOAN BANK       02/24/202  | 3130AKPQ3      | 55165           | FEDERAL HOME LOAN BANK   | 01/28/2021                     | 3,000,000.00 | 2,961,330.12 | 3,000,000.00 | 0.580          | AA  | 0.572 | 1,794               | 01/28/2026       |
| 3130AKXQ4       55183       FEDERAL HOME LOAN BANK       02/12/2021       3,000,000,00       2,965,309,20       3,000,000,00       0,600       AA       0,592       1,809       02/13         3130ALXS1       55187       FEDERAL HOME LOAN BANK       02/17/2021       3,000,000,00       2,962,334,94       2,999,702.33       0,625       AA       0,618       1,814       02/11         3130ALV35       55193       FEDERAL HOME LOAN BANK       02/12/2021       3,000,000,00       2,955,265.05       3,000,000,00       0,750       AA       0,740       1,821       02/2         3130ALV4       55195       FEDERAL HOME LOAN BANK       02/24/2021       3,000,000,00       2,988,653.52       3,000,000,00       0,650       AA       0,740       1,821       02/2         3130ALV4       55195       FEDERAL HOME LOAN BANK       02/24/2021       3,000,000,00       2,988,653.52       3,000,000,00       0,650       AA       0,641       1,821       02/2         3130ALSX8       55197       FEDERAL HOME LOAN BANK       02/24/2021       3,000,000,00       2,968,974.06       3,000,000,00       0,650       AA       0,641       1,821       02/2         3130ALSX8       55199       FEDERAL HOME LOAN BANK       02/24/2021       3,000,000,00  | 3130AKTT3      | 55166           | FEDERAL HOME LOAN BANK   | 01/29/2021                     | 3,000,000.00 | 2,965,026.45 | 3,000,000.00 | 0.300          | AA  | 0.296 | 1,795               | 01/29/2026       |
| 3130AL3S1       55187       FEDERAL HOME LOAN BANK       02/17/2021       3,000,000.00       2,962,334.94       2,999,702.33       0.625       AA       0.618       1,814       02/11         3130ALVV5       55190       FEDERAL HOME LOAN BANK       02/18/2021       3,000,000.00       2,955,714.47       3,000,000.00       0.600       AA       0.493       1,815       02/12         3130ALV4       55195       FEDERAL HOME LOAN BANK       02/24/2021       3,000,000.00       2,986,653.52       3,000,000.00       0.750       AA       0.740       1,821       02/2         3130ALV4       55196       FEDERAL HOME LOAN BANK       02/24/2021       3,000,000.00       2,986,653.52       3,000,000.00       0.650       AA       0.740       1,821       02/2         3130ALSX8       55197       FEDERAL HOME LOAN BANK       02/24/2021       3,000,000.00       2,966,974.06       3,000,000.00       0.650       AA       0.616       1,821       0/2         3130ALSX8       55198       FEDERAL HOME LOAN BANK       02/24/2021       3,000,000.00       2,966,874.06       3,000,000.00       0.625       AA       0.616       1,821       0/2         3130ALSX8       55199       FEDERAL HOME LOAN BANK       02/24/2021       3,000,000.00  | 3130AKVY9      | 55167           | FEDERAL HOME LOAN BANK   | 01/29/2021                     | 3,000,000.00 | 2,951,668.14 | 3,000,000.00 | 0.520          | AA  | 0.513 | 1,795               | 01/29/2026       |
| 3130AKVV5       55190       FEDERAL HOME LOAN BANK       02/18/2021       3,000,000.00       2,953,714.47       3,000,000.00       0.600       AA       0.493       1,815       02/13         3130AL7G3       55193       FEDERAL HOME LOAN BANK       02/23/2021       3,000,000.00       2,955,265.05       3,000,000.00       0.600       AA       0.592       1,820       02/2         3130AL7V4       55196       FEDERAL HOME LOAN BANK       02/24/2021       3,000,000.00       2,988,653.52       3,000,000.00       0.750       AA       0.740       1,821       02/2         3130AL7V4       55196       FEDERAL HOME LOAN BANK       02/24/2021       3,000,000.00       2,988,653.52       3,000,000.00       0.650       AA       0.641       1,821       02/2         3130AL5X8       55197       FEDERAL HOME LOAN BANK       02/24/2021       3,000,000.00       2,968,974.06       3,000,000.00       0.650       AA       0.611       1,821       02/2         3130AL5X8       55199       FEDERAL HOME LOAN BANK       02/24/2021       3,000,000.00       2,965,839.00       3,000,000.00       0.625       AA       0.616       1,821       02/2         3130AL5X8       55207       FEDERAL HOME LOAN BANK       02/24/2021       3,000,000.00   | 3130AKXQ4      | 55183           | FEDERAL HOME LOAN BANK   | 02/12/2021                     | 3,000,000.00 | 2,956,309.20 | 3,000,000.00 | 0.600          | AA  | 0.592 | 1,809               | 02/12/2026       |
| 3130AL7G3       55193       FEDERAL HOME LOAN BANK       02/23/2021       3,000,000.00       2,955,265.05       3,000,000.00       0.600       AA       0.592       1,820       02/2         3130ALCV4       55195       FEDERAL HOME LOAN BANK       02/24/2021       3,000,000.00       2,988,653.52       3,000,000.00       0.750       AA       0.740       1,821       02/2         3130ALSV4       55196       FEDERAL HOME LOAN BANK       02/24/2021       3,000,000.00       2,988,653.52       3,000,000.00       0.650       AA       0.641       1,821       02/2         3130ALSV8       55196       FEDERAL HOME LOAN BANK       02/24/2021       3,000,000.00       2,968,974.06       3,000,000.00       0.650       AA       0.641       1,821       02/2         3130ALSV8       55199       FEDERAL HOME LOAN BANK       02/24/2021       3,000,000.00       2,966,839.00       3,000,000.00       0.625       AA       0.616       1,821       02/2         3130ALSV8       55207       FEDERAL HOME LOAN BANK       02/24/2021       3,000,000.00       2,966,432.80       3,000,000.00       0.650       AA       0.441       1,823       02/2         3134GVLV3       54849       FEDERAL HOME LOAN MTG CORP       05/28/2020       3,000,000.00  | 3130AL3S1      | 55187           | FEDERAL HOME LOAN BANK   | 02/17/2021                     | 3,000,000.00 | 2,962,334.94 | 2,999,702.33 | 0.625          | AA  | 0.618 | 1,814               | 02/17/2026       |
| 3130ALCV4       55195       FEDERAL HOME LOAN BANK       0/2/4/2021       3,000,000,00       2,988,653.52       3,000,000,00       0.750       AA       0.740       1,821       0/2/2         3130ALCV4       55196       FEDERAL HOME LOAN BANK       0/2/4/2021       3,000,000,00       2,988,653.52       3,000,000,00       0.750       AA       0.740       1,821       0/2/2         3130AL5X8       55197       FEDERAL HOME LOAN BANK       0/2/4/2021       3,000,000,00       2,968,974.06       3,000,000,00       0.650       AA       0.641       1,821       0/2/2         3130AL5X8       55199       FEDERAL HOME LOAN BANK       0/2/4/2021       3,000,000,00       2,965,839.00       3,000,000,00       0.650       AA       0.616       1,821       0/2/2         3130AL5X8       55200       FEDERAL HOME LOAN BANK       0/2/2/2021       3,000,000,00       2,965,839.00       3,000,000,00       0.650       AA       0.616       1,821       0/2/2         3130AL5X4       55201       FEDERAL HOME LOAN BANK       0/2/2/2021       3,000,000,00       2,965,432.80       3,000,000,00       0.500       AA       0.431       1,822       0/2/2         3134GVUJ0       5481       FEDERAL HOME LOAN MTG CORP       05/2/2/202       3,000,000,00   | 3130AKVV5      | 55190           | FEDERAL HOME LOAN BANK   | 02/18/2021                     | 3,000,000.00 | 2,953,714.47 | 3,000,000.00 | 0.500          | AA  | 0.493 | 1,815               | 02/18/2026       |
| 3130ALCV4       55196       FEDERAL HOME LOAN BANK       02/24/2021       3,000,000.00       2,988,653.52       3,000,000.00       0.750       AA       0.740       1,821       02/2         3130AL5X8       55197       FEDERAL HOME LOAN BANK       02/24/2021       3,000,000.00       2,968,974.06       3,000,000.00       0.650       AA       0.641       1,821       02/2         3130AL5X8       55198       FEDERAL HOME LOAN BANK       02/24/2021       3,000,000.00       2,968,974.06       3,000,000.00       0.650       AA       0.641       1,821       02/2         3130AL5X8       55199       FEDERAL HOME LOAN BANK       02/24/2021       3,000,000.00       2,965,839.00       3,000,000.00       0.655       AA       0.616       1,821       02/2         3130AL5X8       55200       FEDERAL HOME LOAN BANK       02/24/2021       3,000,000.00       2,965,839.00       3,000,000.00       0.655       AA       0.616       1,821       02/2         3130AL5X8       55207       FEDERAL HOME LOAN BANK       02/25/2021       3,000,000.00       3,000,997.26       3,000,000.00       0.350       AA       0.441       1,823       02/2         3134GVU0       54813       FEDERAL HOME LOAN MTG CORP       05/28/2020       3,000,000.00   | 3130AL7G3      | 55193           | FEDERAL HOME LOAN BANK   | 02/23/2021                     | 3,000,000.00 | 2,955,265.05 | 3,000,000.00 | 0.600          | AA  | 0.592 | 1,820               | 02/23/2026       |
| 3130AL5X8       55197       FEDERAL HOME LOAN BANK       0/2/4/2021       3,000,000.00       2,968,974.06       3,000,000.00       0.650       AA       0.641       1,821       02/2         3130AL5X8       55198       FEDERAL HOME LOAN BANK       02/24/2021       3,000,000.00       2,966,974.06       3,000,000.00       0.650       AA       0.641       1,821       02/2         3130AL6J8       55199       FEDERAL HOME LOAN BANK       02/24/2021       3,000,000.00       2,966,839.00       3,000,000.00       0.652       AA       0.616       1,821       02/2         3130AL5X8       55200       FEDERAL HOME LOAN BANK       02/24/2021       3,000,000.00       2,965,839.00       3,000,000.00       0.650       AA       0.616       1,821       02/2         3130AL5X8       55201       FEDERAL HOME LOAN BANK       02/25/2021       3,000,000.00       2,965,432.80       3,000,000.00       0.550       AA       0.431       1,824       02/2         3134GVUU0       5481       FEDERAL HOME LOAN MTG CORP       05/28/2020       3,000,000.00       3,001,659.81       3,000,000.00       0.420       AA       0.441       1,849       05/2         3134GVZV3       54849       FEDERAL HOME LOAN MTG CORP       05/28/2020       3,000,000.00 </td <td>3130ALCV4</td> <td>55195</td> <td>FEDERAL HOME LOAN BANK</td> <td>02/24/2021</td> <td>3,000,000.00</td> <td>2,988,653.52</td> <td>3,000,000.00</td> <td>0.750</td> <td>AA</td> <td>0.740</td> <td>1,821</td> <td>02/24/2026</td>   | 3130ALCV4      | 55195           | FEDERAL HOME LOAN BANK   | 02/24/2021                     | 3,000,000.00 | 2,988,653.52 | 3,000,000.00 | 0.750          | AA  | 0.740 | 1,821               | 02/24/2026       |
| 3130AL5X8       55198       FEDERAL HOME LOAN BANK       02/24/2021       3,000,000.00       2,968,974.06       3,000,000.00       0.650       AA       0.641       1,821       02/2         3130AL6J8       55199       FEDERAL HOME LOAN BANK       02/24/2021       3,000,000.00       2,965,839.00       3,000,000.00       0.625       AA       0.616       1,821       02/2         3130AL5M3       55200       FEDERAL HOME LOAN BANK       02/24/2021       3,000,000.00       2,965,839.00       3,000,000.00       0.650       AA       0.616       1,821       02/2         3130AL5M3       55201       FEDERAL HOME LOAN BANK       02/26/2021       3,000,000.00       2,965,432.80       3,000,000.00       0.650       AA       0.641       1,821       02/2         3130AL5X3       54831       FEDERAL HOME LOAN MTG CORP       05/28/2020       3,000,000.00       3,000,997.26       3,000,000.00       0.750       AA       0.441       1,840       05/2         3134GVX3       54848       FEDERAL HOME LOAN MTG CORP       05/28/2020       3,000,000.00       3,001,659.81       3,000,000.00       0.300       AA       0.420       AA       0.414       1,840       05/2         3134GVX3       54848       FEDERAL HOME LOAN MTG CORP <t< td=""><td>3130ALCV4</td><td>55196</td><td>FEDERAL HOME LOAN BANK</td><td>02/24/2021</td><td>3,000,000.00</td><td>2,988,653.52</td><td>3,000,000.00</td><td>0.750</td><td>AA</td><td>0.740</td><td>1,821</td><td>02/24/2026</td></t<>                | 3130ALCV4      | 55196           | FEDERAL HOME LOAN BANK   | 02/24/2021                     | 3,000,000.00 | 2,988,653.52 | 3,000,000.00 | 0.750          | AA  | 0.740 | 1,821               | 02/24/2026       |
| 3130AL6J8       55199       FEDERAL HOME LOAN BANK       02/24/2021       3,000,000.00       2,965,839.00       3,000,000.00       0.625       AA       0.616       1,821       02/2         3130ALBM5       55200       FEDERAL HOME LOAN BANK       02/24/2021       3,000,000.00       2,965,839.00       3,000,000.00       0.625       AA       0.616       1,821       02/2         3130ALZS5       55207       FEDERAL HOME LOAN BANK       02/26/2021       3,000,000.00       2,965,432.80       3,000,000.00       0.650       AA       0.443       1,822       02/2         3130ALX25       55207       FEDERAL HOME LOAN MTG CORP       05/14/2020       3,000,000.00       3,000,997.26       3,000,000.00       0.350       AA       0.441       1,823       02/2         3134GVUU0       54831       FEDERAL HOME LOAN MTG CORP       05/28/2020       3,000,000.00       3,001,557.24       3,000,000.00       0.350       AA       0.4414       816       05/2         3134GVZV3       54848       FEDERAL HOME LOAN MTG CORP       06/30/2020       3,000,000.00       3,001,557.24       3,000,000.00       0.300       AA       0.296       486       06/3         3134GVZ49       54913       FEDERAL HOME LOAN MTG CORP       06/30/2020       3,000,00   | 3130AL5X8      | 55197           | FEDERAL HOME LOAN BANK   | 02/24/2021                     | 3,000,000.00 | 2,968,974.06 | 3,000,000.00 | 0.650          | AA  | 0.641 | 1,821               | 02/24/2026       |
| 3130ALBM5       55200       FEDERAL HOME LOAN BANK       02/24/2021       3,000,000.00       2,965,839.00       3,000,000.00       0.625       AA       0.616       1,821       02/2         3130ALBM5       55201       FEDERAL HOME LOAN BANK       02/25/2021       3,000,000.00       2,954,094.45       3,000,000.00       0.650       AA       0.493       1,822       02/2         3130AKZ25       55207       FEDERAL HOME LOAN BANK       02/26/2021       3,000,000.00       2,965,432.80       3,000,000.00       0.650       AA       0.641       1,823       02/2         3134GVU00       54831       FEDERAL HOME LOAN MTG CORP       05/14/2020       3,000,000.00       3,001,659.81       3,000,000.00       0.420       AA       0.44       84.6       0/24         3134GVZV3       54849       FEDERAL HOME LOAN MTG CORP       05/28/2020       3,000,000.00       3,001,557.24       3,000,000.00       0.300       AA       0.296       48.6       0/3         3134GVZM9       54913       FEDERAL HOME LOAN MTG CORP       06/30/2020       3,000,000.00       3,001,557.24       3,000,000.00       0.300       AA       0.296       48.6       0/3         3134GVZM9       54913       FEDERAL HOME LOAN MTG CORP       06/30/2020       1,900,000.0   | 3130AL5X8      | 55198           | FEDERAL HOME LOAN BANK   | 02/24/2021                     | 3,000,000.00 | 2,968,974.06 | 3,000,000.00 | 0.650          | AA  | 0.641 | 1,821               | 02/24/2026       |
| 3130AKX29       55201       FEDERAL HOME LOAN BANK       02/25/2021       3,000,000.00       2,954,094.45       3,000,000.00       0.500       AA       0.493       1,822       02/22         3130AKZ25       55207       FEDERAL HOME LOAN BANK       02/26/2021       3,000,000.00       2,965,432.80       3,000,000.00       0.650       AA       0.641       1,823       02/22         3134GVUJ00       54831       FEDERAL HOME LOAN MTG CORP       05/14/2020       3,000,000.00       3,000,723.21       3,000,000.00       0.750       AA       0.441       1,843       02/22         3134GVZV3       54848       FEDERAL HOME LOAN MTG CORP       05/28/2020       3,000,000.00       3,001,659.81       3,000,000.00       0.420       AA       0.414       816       05/22         3134GVZV3       54849       FEDERAL HOME LOAN MTG CORP       06/30/2020       3,000,000.00       3,001,557.24       3,000,000.00       0.300       AA       0.296       486       06/33         3134GVZM9       54913       FEDERAL HOME LOAN MTG CORP       06/30/2020       3,000,000.00       3,001,557.24       3,000,000.00       0.300       AA       0.296       486       06/33         3134GVZ52       54914       FEDERAL HOME LOAN MTG CORP       06/30/2020  | 3130AL6J8      | 55199           | FEDERAL HOME LOAN BANK   | 02/24/2021                     | 3,000,000.00 | 2,965,839.00 | 3,000,000.00 | 0.625          | AA  | 0.616 | 1,821               | 02/24/2026       |
| 3130AKZ25       55207       FEDERAL HOME LOAN BANK       02/26/2021       3,000,000.00       2,965,432.80       3,000,000.00       0.650       AA       0.641       1,823       02/26         3134GVUU0       54831       FEDERAL HOME LOAN MTG CORP       05/14/2020       3,000,000.00       3,000,997.26       3,000,000.00       0.350       AA       0.345       623       11/1         3134GVVX3       54848       FEDERAL HOME LOAN MTG CORP       05/28/2020       3,000,000.00       3,000,723.21       3,000,000.00       0.750       AA       0.414       816       05/2         3134GVZV3       54849       FEDERAL HOME LOAN MTG CORP       05/28/2020       3,000,000.00       3,001,659.81       3,000,000.00       0.420       AA       0.414       816       05/2         3134GVZV3       54912       FEDERAL HOME LOAN MTG CORP       06/30/2020       3,000,000.00       3,001,557.24       3,000,000.00       0.300       AA       0.296       486       06/3         3134GVZM9       54913       FEDERAL HOME LOAN MTG CORP       06/30/2020       1,900,000.00       1,900,900.00       0.300       AA       0.296       486       06/3         3134GVX52       54914       FEDERAL HOME LOAN MTG CORP       06/30/2020       1,900,000.00       1,900,   | 3130ALBM5      | 55200           | FEDERAL HOME LOAN BANK   | 02/24/2021                     | 3,000,000.00 | 2,965,839.00 | 3,000,000.00 | 0.625          | AA  | 0.616 | 1,821               | 02/24/2026       |
| 3134GVUU0       54831       FEDERAL HOME LOAN MTG CORP       05/14/2020       3,000,000.00       3,000,997.26       3,000,000.00       0.350       AA       0.345       623       11/1         3134GVUX3       54848       FEDERAL HOME LOAN MTG CORP       05/28/2020       3,000,000.00       3,000,723.21       3,000,000.00       0.750       AA       0.740       1,549       05/28/2020         3134GVZV3       54849       FEDERAL HOME LOAN MTG CORP       05/28/2020       3,000,000.00       3,001,659.81       3,000,000.00       0.420       AA       0.414       816       05/28/2020         3134GVZM9       54912       FEDERAL HOME LOAN MTG CORP       06/30/2020       3,000,000.00       3,001,557.24       3,000,000.00       0.300       AA       0.296       486       06/33         3134GVZM9       54913       FEDERAL HOME LOAN MTG CORP       06/30/2020       3,000,000.00       3,001,557.24       3,000,000.00       0.300       AA       0.296       486       06/33         3134GVX52       54914       FEDERAL HOME LOAN MTG CORP       06/30/2020       1,900,000.00       1,900,948.71       1,900,000.00       0.300       AA       0.296       486       06/33         3134GWL20       54935       FEDERAL HOME LOAN MTG CORP       07/23/2020 <td>3130AKXX9</td> <td>55201</td> <td>FEDERAL HOME LOAN BANK</td> <td>02/25/2021</td> <td>3,000,000.00</td> <td>2,954,094.45</td> <td>3,000,000.00</td> <td>0.500</td> <td>AA</td> <td>0.493</td> <td>1,822</td> <td>02/25/2026</td> | 3130AKXX9      | 55201           | FEDERAL HOME LOAN BANK   | 02/25/2021                     | 3,000,000.00 | 2,954,094.45 | 3,000,000.00 | 0.500          | AA  | 0.493 | 1,822               | 02/25/2026       |
| 3134GVVX3       54848       FEDERAL HOME LOAN MTG CORP       05/28/2020       3,000,000.00       3,000,723.21       3,000,000.00       0.750       AA       0.740       1,549       05/28         3134GVZV3       54849       FEDERAL HOME LOAN MTG CORP       05/28/2020       3,000,000.00       3,001,659.81       3,000,000.00       0.420       AA       0.414       816       05/28         3134GVZV3       54912       FEDERAL HOME LOAN MTG CORP       06/30/2020       3,000,000.00       3,001,557.24       3,000,000.00       0.300       AA       0.296       486       06/33         3134GVZM9       54913       FEDERAL HOME LOAN MTG CORP       06/30/2020       3,000,000.00       3,001,557.24       3,000,000.00       0.300       AA       0.296       486       06/33         3134GVZM9       54913       FEDERAL HOME LOAN MTG CORP       06/30/2020       1,900,000.00       1,900,900.00       0.300       AA       0.296       486       06/33         3134GVX52       54914       FEDERAL HOME LOAN MTG CORP       06/30/2020       1,900,000.00       1,900,900.00       0.300       AA       0.296       486       06/33         3134GVX52       54935       FEDERAL HOME LOAN MTG CORP       07/23/2020       5,000,000.00       5,000,626.05       <   | 3130AKZ25      | 55207           | FEDERAL HOME LOAN BANK   | 02/26/2021                     | 3,000,000.00 | 2,965,432.80 | 3,000,000.00 | 0.650          | AA  | 0.641 | 1,823               | 02/26/2026       |
| 3134GVZV3       54849       FEDERAL HOME LOAN MTG CORP       05/28/2020       3,000,000.00       3,001,659.81       3,000,000.00       0.420       AA       0.414       816       05/2         3134GVZV3       54912       FEDERAL HOME LOAN MTG CORP       06/30/2020       3,000,000.00       3,001,557.24       3,000,000.00       0.300       AA       0.296       486       06/3         3134GVZM9       54913       FEDERAL HOME LOAN MTG CORP       06/30/2020       3,000,000.00       3,001,557.24       3,000,000.00       0.300       AA       0.296       486       06/3         3134GVX52       54914       FEDERAL HOME LOAN MTG CORP       06/30/2020       1,900,000.00       1,900,948.71       1,900,000.00       0.300       AA       0.296       486       06/3         3134GWL20       54935       FEDERAL HOME LOAN MTG CORP       07/23/2020       5,000,000.00       5,000,626.05       4,992,111.91       AA       0.235       511       07/2         3134GWL20       54992       FEDERAL HOME LOAN MTG CORP       09/15/2020       3,000,000.00       2,998,993.98       3,000,000.00       0.300       AA       0.296       928       09/15         3134GWL20       54993       FEDERAL HOME LOAN MTG CORP       09/15/2020       3,000,000.00       <   | 3134GVUU0      | 54831           | FEDERAL HOME LOAN MTG CO | RP 05/14/2020                  | 3,000,000.00 | 3,000,997.26 | 3,000,000.00 | 0.350          | AA  | 0.345 | 623                 | 11/14/2022       |
| 3134GV2M9       54912       FEDERAL HOME LOAN MTG CORP       06/30/2020       3,000,000.00       3,001,557.24       3,000,000.00       0.300       AA       0.296       486       06/30/2020         3134GV2M9       54913       FEDERAL HOME LOAN MTG CORP       06/30/2020       3,000,000.00       3,001,557.24       3,000,000.00       0.300       AA       0.296       486       06/30/2020         3134GVX52       54914       FEDERAL HOME LOAN MTG CORP       06/30/2020       1,900,000.00       1,900,948.71       1,900,000.00       0.300       AA       0.296       486       06/30/2020         3137EAET2       54935       FEDERAL HOME LOAN MTG CORP       07/23/2020       5,000,000.00       5,000,626.05       4,992,111.91       AA       0.235       511       07/2         3134GWL20       54992       FEDERAL HOME LOAN MTG CORP       09/15/2020       3,000,000.00       2,998,993.98       3,000,000.00       0.300       AA       0.296       928       09/1         3134GWL20       54993       FEDERAL HOME LOAN MTG CORP       09/15/2020       3,000,000.00       2,998,993.98       3,000,000.00       0.300       AA       0.296       928       09/1         3134GWL20       54993       FEDERAL HOME LOAN MTG CORP       09/15/2020       3,000,00  | 3134GVVX3      | 54848           | FEDERAL HOME LOAN MTG CO | RP 05/28/2020                  | 3,000,000.00 | 3,000,723.21 | 3,000,000.00 | 0.750          | AA  | 0.740 | 1,549               | 05/28/2025       |
| 3134GV2M9       54913       FEDERAL HOME LOAN MTG CORP       06/30/2020       3,000,000.00       3,001,557.24       3,000,000.00       0.300       AA       0.296       486       06/30         3134GVX52       54914       FEDERAL HOME LOAN MTG CORP       06/30/2020       1,900,000.00       1,900,948.71       1,900,000.00       0.300       AA       0.296       486       06/30         3137EAET2       54935       FEDERAL HOME LOAN MTG CORP       07/23/2020       5,000,000.00       5,000,626.05       4,992,111.91       AA       0.235       511       07/2         3134GWL20       54992       FEDERAL HOME LOAN MTG CORP       09/15/2020       3,000,000.00       2,998,993.98       3,000,000.00       0.300       AA       0.296       928       09/1         3134GWL20       54993       FEDERAL HOME LOAN MTG CORP       09/15/2020       3,000,000.00       2,998,993.98       3,000,000.00       0.300       AA       0.296       928       09/1         3134GWL20       54993       FEDERAL HOME LOAN MTG CORP       09/15/2020       3,000,000.00       2,998,993.98       3,000,000.00       0.300       AA       0.296       928       09/1         3134GWZ64       55039       FEDERAL HOME LOAN MTG CORP       10/20/2020       3,000,000.00  | 3134GVZV3      | 54849           | FEDERAL HOME LOAN MTG CO | RP 05/28/2020                  | 3,000,000.00 | 3,001,659.81 | 3,000,000.00 | 0.420          | AA  | 0.414 | 816                 | 05/26/2023       |
| 3134GVX52       54914       FEDERAL HOME LOAN MTG CORP       06/30/2020       1,900,000.00       1,900,948.71       1,900,000.00       0.300       AA       0.296       486       06/30         3137EAET2       54935       FEDERAL HOME LOAN MTG CORP       07/23/2020       5,000,000.00       5,000,626.05       4,992,111.91       AA       0.235       511       07/23         3134GWL20       54992       FEDERAL HOME LOAN MTG CORP       09/15/2020       3,000,000.00       2,998,993.98       3,000,000.00       0.300       AA       0.296       928       09/15         3134GWL20       54993       FEDERAL HOME LOAN MTG CORP       09/15/2020       3,000,000.00       2,998,993.98       3,000,000.00       0.300       AA       0.296       928       09/15         3134GWL20       54993       FEDERAL HOME LOAN MTG CORP       09/15/2020       3,000,000.00       2,998,993.98       3,000,000.00       0.300       AA       0.296       928       09/15         3134GWL20       54993       FEDERAL HOME LOAN MTG CORP       09/15/2020       3,000,000.00       2,998,993.98       3,000,000.00       0.300       AA       0.296       928       09/15         3134GWZG4       55039       FEDERAL HOME LOAN MTG CORP       10/20/2020       3,000,000.00  | 3134GV2M9      | 54912           | FEDERAL HOME LOAN MTG CO | RP 06/30/2020                  | 3,000,000.00 | 3,001,557.24 | 3,000,000.00 | 0.300          | AA  | 0.296 | 486                 | 06/30/2022       |
| 3137EAET2       54935       FEDERAL HOME LOAN MTG CORP       07/23/2020       5,000,000.00       5,000,626.05       4,992,111.91       AA       0.235       511       07/23/2020         3134GWL20       54992       FEDERAL HOME LOAN MTG CORP       09/15/2020       3,000,000.00       2,998,993.98       3,000,000.00       0.300       AA       0.296       928       09/15/2020         3134GWL20       54993       FEDERAL HOME LOAN MTG CORP       09/15/2020       3,000,000.00       2,998,993.98       3,000,000.00       0.300       AA       0.296       928       09/15/2020         3134GWL20       54993       FEDERAL HOME LOAN MTG CORP       09/15/2020       3,000,000.00       2,998,993.98       3,000,000.00       0.300       AA       0.296       928       09/15/2020         3134GWZG4       55039       FEDERAL HOME LOAN MTG CORP       10/20/2020       3,000,000.00       2,988,459.48       3,000,000.00       0.600       AA       0.592       1,694       10/20/2020  | 3134GV2M9      | 54913           | FEDERAL HOME LOAN MTG CO | RP 06/30/2020                  | 3,000,000.00 | 3,001,557.24 | 3,000,000.00 | 0.300          | AA  | 0.296 | 486                 | 06/30/2022       |
| 3134GWL20       54992       FEDERAL HOME LOAN MTG CORP       09/15/2020       3,000,000.00       2,998,993.98       3,000,000.00       0.300       AA       0.296       928       09/15/2020         3134GWL20       54993       FEDERAL HOME LOAN MTG CORP       09/15/2020       3,000,000.00       2,998,993.98       3,000,000.00       0.300       AA       0.296       928       09/15/2020         3134GWL20       54993       FEDERAL HOME LOAN MTG CORP       09/15/2020       3,000,000.00       2,998,993.98       3,000,000.00       0.300       AA       0.296       928       09/15/2020         3134GWZG4       55039       FEDERAL HOME LOAN MTG CORP       10/20/2020       3,000,000.00       2,988,459.48       3,000,000.00       0.600       AA       0.592       1,694       10/20/2020   | 3134GVX52      | 54914           | FEDERAL HOME LOAN MTG CO | RP 06/30/2020                  | 1,900,000.00 | 1,900,948.71 | 1,900,000.00 | 0.300          | AA  | 0.296 | 486                 | 06/30/2022       |
| 3134GWL20         54993         FEDERAL HOME LOAN MTG CORP         09/15/2020         3,000,000.00         2,998,993.98         3,000,000.00         0.300         AA         0.296         928         09/15/2020           3134GWZG4         55039         FEDERAL HOME LOAN MTG CORP         10/20/2020         3,000,000.00         2,988,459.48         3,000,000.00         0.600         AA         0.592         1,694         10/20/2020   | 3137EAET2      | 54935           | FEDERAL HOME LOAN MTG CO | RP 07/23/2020                  | 5,000,000.00 | 5,000,626.05 | 4,992,111.91 |                | AA  | 0.235 | 511                 | 07/25/2022       |
| 3134GWZG4 55039 FEDERAL HOME LOAN MTG CORP 10/20/2020 3,000,000.00 2,988,459.48 3,000,000.00 0.600 AA 0.592 1,694 10/20   | 3134GWL20      | 54992           | FEDERAL HOME LOAN MTG CO | RP 09/15/2020                  | 3,000,000.00 | 2,998,993.98 | 3,000,000.00 | 0.300          | AA  | 0.296 | 928                 | 09/15/2023       |
|   | 3134GWL20      | 54993           | FEDERAL HOME LOAN MTG CO | RP 09/15/2020                  | 3,000,000.00 | 2,998,993.98 | 3,000,000.00 | 0.300          | AA  | 0.296 | 928                 | 09/15/2023       |
| 3134GXEJ9 55073 FEDERAL HOME LOAN MTG CORP 11/25/2020 3.000.000.00 2.994.051.93 3.000.000.00 0.640 AA 0.631 1.729 11/2  | 3134GWZG4      |                 |                          |                                | 3,000,000.00 |              |              |                |     | 0.592 | 1,694               | 10/20/2025       |
|   | 3134GXEJ9      | 55073           | FEDERAL HOME LOAN MTG CO | RP 11/25/2020                  | 3,000,000.00 | 2,994,051.93 | 3,000,000.00 | 0.640          | AA  | 0.631 | 1,729               | 11/24/2025       |

Portfolio POOL

AP PM (PRF\_PM2) 7.3.0

| CUSIP          | Investment #        | Issuer                     | Average<br>Balance | Purchase<br>Date | Par Value      | Market Value   | Book Value     | Stated<br>Rate | S&P |       | Days to<br>Aaturity | Maturity<br>Date |
|----------------|---------------------|----------------------------|--------------------|------------------|----------------|----------------|----------------|----------------|-----|-------|---------------------|------------------|
| Federal Agency | y Issues - Coupon   |                            |                    |                  |                |                |                |                |     |       |                     |                  |
| 3134GXEA8      | 55076               | FEDERAL HOME LOAN M        | TG CORP            | 11/30/2020       | 5,000,000.00   | 4,999,019.10   | 5,000,000.00   | 0.200          | AA  | 0.197 | 632                 | 11/23/2022       |
| 3134GXFA7      | 55077               | FEDERAL HOME LOAN M        | TG CORP            | 11/30/2020       | 3,000,000.00   | 2,995,449.69   | 3,000,000.00   | 0.650          | AA  | 0.641 | 1,731               | 11/26/2025       |
| 3134GXJP0      | 55115               | FEDERAL HOME LOAN M        | TG CORP            | 12/18/2020       | 10,000,000.00  | 10,000,009.10  | 10,000,000.00  | 0.086          | AA  | 0.085 | 78                  | 05/18/2021       |
| 3134GXJP0      | 55116               | FEDERAL HOME LOAN M        | TG CORP            | 12/18/2020       | 5,000,000.00   | 5,000,004.55   | 5,000,000.00   | 0.086          | AA  | 0.085 | 78                  | 05/18/2021       |
| 3135G0U27      | 53707               | FEDERAL NATIONAL MOR       | RTGAGE             | 04/13/2018       | 3,000,000.00   | 3,008,609.31   | 2,999,826.17   | 2.500          | AA  | 2.517 | 43                  | 04/13/2021       |
| 3135G0V34      | 54049               | FEDERAL NATIONAL MOR       | RTGAGE             | 02/08/2019       | 3,000,000.00   | 3,189,054.93   | 2,993,454.29   | 2.500          | AA  | 2.544 | 1,071               | 02/05/2024       |
| 3135G04Q3      | 54838               | FEDERAL NATIONAL MOR       | RTGAGE             | 05/22/2020       | 3,000,000.00   | 3,003,816.39   | 2,993,302.75   | 0.250          | AA  | 0.346 | 812                 | 05/22/2023       |
| 3136G4ZR7      | 54930               | FEDERAL NATIONAL MOR       | RTGAGE             | 07/21/2020       | 3,000,000.00   | 2,999,141.10   | 3,000,000.00   | 0.700          | AA  | 0.690 | 1,603               | 07/21/2025       |
| 3136G4B51      | 54938               | FEDERAL NATIONAL MOR       | RTGAGE             | 07/27/2020       | 3,000,000.00   | 3,002,819.61   | 3,000,000.00   | 0.420          | AA  | 0.414 | 878                 | 07/27/2023       |
| 3136G4B51      | 54943               | FEDERAL NATIONAL MOR       | RTGAGE             | 07/29/2020       | 3,000,000.00   | 3,002,819.61   | 3,000,000.00   | 0.420          | AA  | 0.414 | 878                 | 07/27/2023       |
| 3136G4G23      | 54944               | FEDERAL NATIONAL MOR       | RTGAGE             | 07/30/2020       | 3,000,000.00   | 2,980,803.60   | 3,000,000.00   |                | AA  | 0.592 | 1,611               | 07/29/2025       |
| 3136G4L84      | 54964               | FEDERAL NATIONAL MOR       | RTGAGE             | 08/18/2020       | 3,000,000.00   | 2,975,672.13   | 3,000,000.00   | 0.570          | AA  | 0.562 | 1,631               | 08/18/2025       |
| 3136G4H63      | 54968               | FEDERAL NATIONAL MOR       | RTGAGE             | 08/19/2020       | 3,000,000.00   | 2,972,977.32   | 3,000,000.00   | 0.550          | AAA | 0.542 | 1,632               | 08/19/2025       |
| 3136G42F9      | 54974               | FEDERAL NATIONAL MOR       | RTGAGE             | 08/27/2020       | 3,000,000.00   | 2,982,347.79   | 2,997,306.67   | 0.625          | AA  | 0.637 | 1,640               | 08/27/2025       |
| 3136G4W41      | 54975               | FEDERAL NATIONAL MOR       | RTGAGE             | 08/27/2020       | 3,000,000.00   | 2,986,027.32   | 3,000,000.00   | 0.650          | AA  | 0.641 | 1,638               | 08/25/2025       |
|                | Subt                | total and Average 2        | 58,022,821.59      | _                | 273,400,000.00 | 273,201,613.25 | 273,348,512.60 | _              |     | 0.659 | 879                 |                  |
| Federal Agency | y Issues - Discount |                            |                    |                  |                |                |                |                |     |       |                     |                  |
| 313313CX4      | 54856               | Federal Farm Credit Discou | int                | 06/05/2020       | 3,000,000.00   | 2,999,975.01   | 2,995,582.50   |                | AA  | 0.193 | 10                  | 03/11/2021       |
| 313313CX4      | 54857               | Federal Farm Credit Discou | int                | 06/05/2020       | 5,000,000.00   | 4,999,958.35   | 4,992,637.50   |                | AA  | 0.193 | 10                  | 03/11/2021       |
| 313313DL9      | 54868               | Federal Farm Credit Discou | int                | 06/09/2020       | 3,000,000.00   | 2,999,942.49   | 2,995,680.00   | 0.180          | AA  | 0.183 | 23                  | 03/24/2021       |
| 313313DL9      | 54869               | Federal Farm Credit Discou | int                | 06/09/2020       | 3,000,000.00   | 2,999,942.49   | 2,995,680.00   |                | AA  | 0.183 | 23                  | 03/24/2021       |
| 313313GA0      | 54874               | Federal Farm Credit Discou | int                | 06/12/2020       | 3,000,000.00   | 2,999,716.68   | 2,994,216.67   | 0.200          | AA  | 0.203 | 85                  | 05/25/2021       |
| 313313DC9      | 54879               | Federal Farm Credit Discou | int                | 06/16/2020       | 3,000,000.00   | 2,999,962.50   | 2,995,677.50   | 0.190          | AA  | 0.193 | 15                  | 03/16/2021       |
| 313313CX4      | 54909               | Federal Farm Credit Discou | int                | 06/29/2020       | 5,000,000.00   | 4,999,958.35   | 4,993,979.17   |                | AA  | 0.173 | 10                  | 03/11/2021       |
| 313313JB5      | 54926               | Federal Farm Credit Discou | int                | 07/14/2020       | 3,000,000.00   | 2,999,441.67   | 2,994,843.33   |                | AA  | 0.173 | 134                 | 07/13/2021       |
| 313313JB5      | 54927               | Federal Farm Credit Discou | int                | 07/14/2020       | 3,000,000.00   | 2,999,441.67   | 2,994,843.33   | 0.170          | AA  | 0.173 | 134                 | 07/13/2021       |
| 313313CN6      | 54948               | Federal Farm Credit Discou | int                | 08/10/2020       | 3,000,000.00   | 2,999,997.51   | 2,997,960.00   | 0.120          | AA  | 0.123 | 1                   | 03/02/2021       |
| 313313CN6      | 54950               | Federal Farm Credit Discou | int                | 08/10/2020       | 5,000,000.00   | 4,999,995.85   | 4,996,600.00   | 0.120          | AA  | 0.123 | 1                   | 03/02/2021       |
| 313313CN6      | 54951               | Federal Farm Credit Discou | int                | 08/10/2020       | 3,000,000.00   | 2,999,997.51   | 2,997,960.00   |                | AA  | 0.123 | 1                   | 03/02/2021       |
| 313313CW6      | 54955               | Federal Farm Credit Discou | int                | 08/11/2020       | 5,000,000.00   | 4,999,962.50   | 4,996,483.33   | 0.120          | AA  | 0.122 | 9                   | 03/10/2021       |
| 313313CW6      | 54956               | Federal Farm Credit Discou | int                | 08/11/2020       | 5,000,000.00   | 4,999,962.50   | 4,996,483.33   | 0.120          | AA  | 0.122 | 9                   | 03/10/2021       |
| 313313DC9      | 54963               | Federal Farm Credit Discou | int                | 08/18/2020       | 5,000,000.00   | 4,999,937.50   | 4,996,500.00   |                | AA  | 0.122 | 15                  | 03/16/2021       |
| 313313DR6      | 54966               | Federal Farm Credit Discou | int                | 08/18/2020       | 5,000,000.00   | 4,999,883.35   | 4,996,283.33   | 0.120          | AA  | 0.122 | 28                  | 03/29/2021       |
| 313313DJ4      | 54972               | Federal Farm Credit Discou | int                | 08/27/2020       | 3,000,000.00   | 2,999,947.50   | 2,997,930.00   | 0.120          | AA  | 0.123 | 21                  | 03/22/2021       |
|                |                     |                            |                    |                  |                |                |                |                |     |       |                     |                  |

Portfolio POOL

AP PM (PRF\_PM2) 7.3.0

| CUSIP          | Investment #        | Issuer                       | Average<br>Balance | Purchase<br>Date | Par Value     | Market Value | Book Value   | Stated<br>Rate | S&P | YTM Days t<br>360 Maturit |              |
|----------------|---------------------|------------------------------|--------------------|------------------|---------------|--------------|--------------|----------------|-----|---------------------------|--------------|
| Federal Agency | / Issues - Discount |                              |                    |                  |               |              |              |                |     |                           |              |
| 313313CP1      | 54984               | Federal Farm Credit Discount |                    | 09/02/2020       | 5,000,000.00  | 4,999,991.65 | 4,997,219.44 | 0.110          | AA  | 0.110                     | 2 03/03/2021 |
| 313313CP1      | 54985               | Federal Farm Credit Discount |                    | 09/02/2020       | 5,000,000.00  | 4,999,991.65 | 4,997,219.45 | 0.110          | AA  | 0.110                     | 2 03/03/2021 |
| 313313DY1      | 54991               | Federal Farm Credit Discount |                    | 09/14/2020       | 5,000,000.00  | 4,999,805.55 | 4,996,616.67 | 0.120          | AA  | 0.121 3                   | 5 04/05/2021 |
| 313313DZ8      | 54997               | Federal Farm Credit Discount |                    | 09/16/2020       | 2,000,000.00  | 1,999,920.00 | 1,998,541.11 | 0.130          | AA  | 0.131 3                   | 6 04/06/2021 |
| 313313DJ4      | 55004               | Federal Farm Credit Discount |                    | 09/22/2020       | 4,000,000.00  | 3,999,930.00 | 3,997,787.78 | 0.110          | AA  | 0.110 2                   | 1 03/22/2021 |
| 313313DJ4      | 55005               | Federal Farm Credit Discount |                    | 09/22/2020       | 3,000,000.00  | 2,999,947.50 | 2,998,340.83 | 0.110          | AA  | 0.110 2                   | 1 03/22/2021 |
| 313313EC8      | 55012               | Federal Farm Credit Discount |                    | 09/25/2020       | 3,000,000.00  | 2,999,870.01 | 2,998,366.67 | 0.100          | AA  | 0.101 3                   | 9 04/09/2021 |
| 313313DF2      | 55015               | Federal Farm Credit Discount |                    | 09/30/2020       | 3,000,000.00  | 2,999,955.00 | 2,998,583.33 | 0.100          | AA  | 0.100 1                   | 8 03/19/2021 |
| 313313DN5      | 55016               | Federal Farm Credit Discount |                    | 09/30/2020       | 3,000,000.00  | 2,999,937.51 | 2,998,525.00 | 0.100          | AA  | 0.100 2                   | 5 03/26/2021 |
| 313313FD5      | 55019               | Federal Farm Credit Discount |                    | 10/01/2020       | 5,000,000.00  | 4,999,644.45 | 4,996,715.28 | 0.110          | AA  | 0.111 6                   | 4 05/04/2021 |
| 313313FD5      | 55020               | Federal Farm Credit Discount |                    | 10/01/2020       | 5,000,000.00  | 4,999,644.45 | 4,996,715.28 | 0.110          | AA  | 0.111 6                   | 4 05/04/2021 |
| 313313EH7      | 55025               | Federal Farm Credit Discount |                    | 10/07/2020       | 5,000,000.00  | 4,999,755.55 | 4,997,112.50 | 0.110          | AA  | 0.111 4                   | 4 04/14/2021 |
| 313313EH7      | 55026               | Federal Farm Credit Discount |                    | 10/07/2020       | 5,000,000.00  | 4,999,755.55 | 4,997,112.50 | 0.110          | AA  | 0.111 4                   | 4 04/14/2021 |
| 313313JD1      | 55027               | Federal Farm Credit Discount |                    | 10/08/2020       | 5,000,000.00  | 4,999,055.55 | 4,995,333.33 | 0.120          | AA  | 0.122 13                  | 6 07/15/2021 |
| 313313JD1      | 55028               | Federal Farm Credit Discount |                    | 10/08/2020       | 5,000,000.00  | 4,999,055.55 | 4,995,333.33 | 0.120          | AA  | 0.122 13                  | 6 07/15/2021 |
| 313313EK0      | 55030               | Federal Farm Credit Discount |                    | 10/14/2020       | 5,000,000.00  | 4,999,744.45 | 4,997,188.89 | 0.110          | AA  | 0.111 4                   | 6 04/16/2021 |
| 313313EK0      | 55031               | Federal Farm Credit Discount |                    | 10/14/2020       | 5,000,000.00  | 4,999,744.45 | 4,997,188.89 | 0.110          | AA  | 0.111 4                   | 6 04/16/2021 |
| 313313EK0      | 55032               | Federal Farm Credit Discount |                    | 10/14/2020       | 5,000,000.00  | 4,999,744.45 | 4,997,188.89 | 0.110          | AA  | 0.111 4                   | 6 04/16/2021 |
| 313313MF2      | 55033               | Federal Farm Credit Discount |                    | 10/14/2020       | 5,000,000.00  | 4,997,958.35 | 4,993,233.33 | 0.140          | AA  | 0.142 21                  | 0 09/27/2021 |
| 313313KG2      | 55034               | Federal Farm Credit Discount |                    | 10/16/2020       | 5,000,000.00  | 4,998,641.65 | 4,994,601.39 | 0.130          | AA  | 0.132 16                  | 3 08/11/2021 |
| 313313NL8      | 55046               | Federal Farm Credit Discount |                    | 10/27/2020       | 3,000,000.00  | 2,998,605.84 | 2,996,056.67 | 0.130          | AA  | 0.132 23                  | 9 10/26/2021 |
| 313313EV6      | 55048               | Federal Farm Credit Discount |                    | 10/28/2020       | 5,000,000.00  | 4,999,688.90 | 4,997,250.00 | 0.110          | AA  | 0.110 5                   | 6 04/26/2021 |
| 313313EV6      | 55049               | Federal Farm Credit Discount |                    | 10/28/2020       | 5,000,000.00  | 4,999,688.90 | 4,997,250.00 | 0.110          | AA  | 0.110 5                   | 6 04/26/2021 |
| 313313NL8      | 55051               | Federal Farm Credit Discount |                    | 11/02/2020       | 5,000,000.00  | 4,997,676.40 | 4,993,536.11 | 0.130          | AA  | 0.132 23                  | 9 10/26/2021 |
| 313313NL8      | 55052               | Federal Farm Credit Discount |                    | 11/02/2020       | 5,000,000.00  | 4,997,676.40 | 4,993,536.11 | 0.130          | AA  | 0.132 23                  | 9 10/26/2021 |
| 313313NK0      | 55065               | Federal Farm Credit Discount |                    | 11/23/2020       | 5,000,000.00  | 4,997,686.10 | 4,994,866.67 | 0.110          | AA  | 0.112 23                  | 8 10/25/2021 |
| 313313FP8      | 55066               | Federal Farm Credit Discount |                    | 11/23/2020       | 10,000,000.00 | 9,999,177.80 | 9,996,177.78 | 0.080          | AA  | 0.080 7                   | 4 05/14/2021 |
| 313313NM6      | 55079               | Federal Farm Credit Discount |                    | 12/03/2020       | 5,000,000.00  | 4,997,666.65 | 4,995,444.44 | 0.100          | AA  | 0.101 24                  | 0 10/27/2021 |
| 313313NM6      | 55080               | Federal Farm Credit Discount |                    | 12/03/2020       | 5,000,000.00  | 4,997,666.65 | 4,995,444.44 | 0.100          | AA  | 0.101 24                  | 0 10/27/2021 |
| 313313NM6      | 55081               | Federal Farm Credit Discount |                    | 12/03/2020       | 3,000,000.00  | 2,998,599.99 | 2,997,266.67 | 0.100          | AA  | 0.101 24                  | 0 10/27/2021 |
| 313313GH5      | 55086               | Federal Farm Credit Discount |                    | 12/08/2020       | 5,000,000.00  | 4,999,361.10 | 4,997,812.50 | 0.090          | AA  | 0.090 9                   | 2 06/01/2021 |
| 313313GH5      | 55087               | Federal Farm Credit Discount |                    | 12/08/2020       | 5,000,000.00  | 4,999,361.10 | 4,997,812.50 | 0.090          | AA  | 0.090 9                   | 2 06/01/2021 |
| 313313GH5      | 55088               | Federal Farm Credit Discount |                    | 12/08/2020       | 5,000,000.00  | 4,999,361.10 | 4,997,812.50 | 0.090          | AA  | 0.090 9                   | 2 06/01/2021 |
| 313313PL6      | 55089               | Federal Farm Credit Discount |                    | 12/08/2020       | 5,000,000.00  | 4,997,077.80 | 4,994,713.89 | 0.110          | AA  |                           | 3 11/19/2021 |
| 313313GQ5      | 55099               | Federal Farm Credit Discount |                    | 12/15/2020       | 5,000,000.00  | 4,999,312.50 | 4,998,055.56 | 0.080          | AA  | 0.080 9                   | 9 06/08/2021 |

Portfolio POOL

AP PM (PRF\_PM2) 7.3.0

| CUSIP          | Investment #        | Issuer                       | Average<br>Balance | Purchase<br>Date | Par Value     | Market Value | Book Value   | Stated<br>Rate | S&P | YTM Days to<br>360 Maturity |            |
|----------------|---------------------|------------------------------|--------------------|------------------|---------------|--------------|--------------|----------------|-----|-----------------------------|------------|
| Federal Agency | y Issues - Discount |                              |                    |                  |               |              |              |                |     |                             |            |
| 313313GQ5      | 55100               | Federal Farm Credit Discount |                    | 12/15/2020       | 5,000,000.00  | 4,999,312.50 | 4,998,055.56 | 0.080          | AA  | 0.080 99                    | 06/08/2021 |
| 313313GX0      | 55101               | Federal Farm Credit Discount |                    | 12/15/2020       | 5,000,000.00  | 4,999,263.90 | 4,997,977.78 | 0.080          | AA  | 0.080 106                   | 06/15/2021 |
| 313313GX0      | 55102               | Federal Farm Credit Discount |                    | 12/15/2020       | 5,000,000.00  | 4,999,263.90 | 4,997,977.78 | 0.080          | AA  | 0.080 106                   | 06/15/2021 |
| 313313HX9      | 55103               | Federal Farm Credit Discount |                    | 12/16/2020       | 5,000,000.00  | 4,999,097.20 | 4,997,437.50 | 0.090          | AA  | 0.091 130                   | 07/09/2021 |
| 313313HX9      | 55104               | Federal Farm Credit Discount |                    | 12/16/2020       | 2,000,000.00  | 1,999,638.88 | 1,998,975.00 | 0.090          | AA  | 0.091 130                   | 07/09/2021 |
| 313313MQ8      | 55105               | Federal Farm Credit Discount |                    | 12/16/2020       | 5,000,000.00  | 4,997,870.85 | 4,995,916.67 | 0.100          | AA  | 0.101 219                   | 10/06/2021 |
| 313313JY5      | 55119               | Federal Farm Credit Discount |                    | 12/18/2020       | 5,000,000.00  | 4,998,708.35 | 4,996,833.33 | 0.100          | AA  | 0.101 155                   | 08/03/2021 |
| 313313JY5      | 55120               | Federal Farm Credit Discount |                    | 12/18/2020       | 5,000,000.00  | 4,998,708.35 | 4,996,833.33 | 0.100          | AA  | 0.101 155                   | 08/03/2021 |
| 313313LV8      | 55121               | Federal Farm Credit Discount |                    | 12/21/2020       | 5,000,000.00  | 4,998,055.55 | 4,996,250.00 | 0.100          | AA  | 0.101 200                   | 09/17/2021 |
| 313313MJ4      | 55122               | Federal Farm Credit Discount |                    | 12/21/2020       | 5,000,000.00  | 4,997,929.15 | 4,996,069.44 | 0.100          | AA  | 0.101 213                   | 09/30/2021 |
| 313313NF1      | 55123               | Federal Farm Credit Discount |                    | 12/21/2020       | 2,000,000.00  | 1,999,090.00 | 1,998,311.12 | 0.100          | AA  | 0.101 234                   | 10/21/2021 |
| 313313NV6      | 55124               | Federal Farm Credit Discount |                    | 12/21/2020       | 5,000,000.00  | 4,997,244.45 | 4,995,583.35 | 0.100          | AA  | 0.101 248                   | 11/04/2021 |
| 313313HD3      | 55125               | Federal Farm Credit Discount |                    | 12/22/2020       | 3,000,000.00  | 2,999,533.32 | 2,998,642.50 | 0.090          | AA  | 0.090 112                   | 06/21/2021 |
| 313313HD3      | 55126               | Federal Farm Credit Discount |                    | 12/22/2020       | 3,000,000.00  | 2,999,533.32 | 2,998,642.50 | 0.090          | AA  | 0.090 112                   | 06/21/2021 |
| 313313HU5      | 55129               | Federal Farm Credit Discount |                    | 12/29/2020       | 5,000,000.00  | 4,999,118.05 | 4,997,637.50 | 0.090          | AA  | 0.091 127                   | 07/06/2021 |
| 313313HU5      | 55130               | Federal Farm Credit Discount |                    | 12/29/2020       | 5,000,000.00  | 4,999,118.05 | 4,997,637.50 | 0.090          | AA  | 0.091 127                   | 07/06/2021 |
| 313313NN4      | 55131               | Federal Farm Credit Discount |                    | 12/29/2020       | 5,000,000.00  | 4,997,656.95 | 4,995,370.83 | 0.110          | AA  | 0.112 241                   | 10/28/2021 |
| 313313NN4      | 55132               | Federal Farm Credit Discount |                    | 12/29/2020       | 5,000,000.00  | 4,997,656.95 | 4,995,370.83 | 0.110          | AA  | 0.112 241                   | 10/28/2021 |
| 313313JL3      | 55133               | Federal Farm Credit Discount |                    | 12/30/2020       | 5,000,000.00  | 4,999,006.95 | 4,997,450.00 | 0.090          | AA  | 0.091 143                   | 07/22/2021 |
| 313313KQ0      | 55134               | Federal Farm Credit Discount |                    | 12/30/2020       | 3,000,000.00  | 2,999,145.00 | 2,998,066.67 | 0.100          | AA  | 0.101 171                   | 08/19/2021 |
| 313313NP9      | 55135               | Federal Farm Credit Discount |                    | 01/06/2021       | 5,000,000.00  | 4,997,647.20 | 4,995,888.89 | 0.100          | AA  | 0.101 242                   | 10/29/2021 |
| 313313PW2      | 55136               | Federal Farm Credit Discount |                    | 01/07/2021       | 5,000,000.00  | 4,996,966.65 | 4,995,472.22 | 0.100          | AA  | 0.101 273                   | 11/29/2021 |
| 313313PW2      | 55137               | Federal Farm Credit Discount |                    | 01/07/2021       | 5,000,000.00  | 4,996,966.65 | 4,995,472.22 | 0.100          | AA  | 0.101 273                   | 11/29/2021 |
| 313313MA3      | 55138               | Federal Farm Credit Discount |                    | 01/12/2021       | 10,000,000.00 | 9,996,013.90 | 9,993,675.00 | 0.090          | AA  | 0.091 205                   | 09/22/2021 |
| 313313MA3      | 55139               | Federal Farm Credit Discount |                    | 01/12/2021       | 5,000,000.00  | 4,998,006.95 | 4,996,837.50 | 0.090          | AA  | 0.091 205                   | 09/22/2021 |
| 313313MA3      | 55140               | Federal Farm Credit Discount |                    | 01/12/2021       | 5,000,000.00  | 4,998,006.95 | 4,996,837.50 | 0.090          | AA  | 0.091 205                   | 09/22/2021 |
| 313313LC0      | 55141               | Federal Farm Credit Discount |                    | 01/13/2021       | 5,000,000.00  | 4,998,475.00 | 4,997,125.00 | 0.090          | AA  | 0.091 183                   | 08/31/2021 |
| 313313LC0      | 55142               | Federal Farm Credit Discount |                    | 01/13/2021       | 5,000,000.00  | 4,998,475.00 | 4,997,125.00 | 0.090          | AA  | 0.091 183                   | 08/31/2021 |
| 313313PJ1      | 55143               | Federal Farm Credit Discount |                    | 01/13/2021       | 5,000,000.00  | 4,997,100.00 | 4,996,150.00 | 0.090          | AA  | 0.091 261                   | 11/17/2021 |
| 313313MY1      | 55145               | Federal Farm Credit Discount |                    | 01/15/2021       | 5,000,000.00  | 4,997,793.05 | 4,996,222.22 | 0.100          | AA  | 0.101 227                   | 10/14/2021 |
| 313313MY1      | 55146               | Federal Farm Credit Discount |                    | 01/15/2021       | 5,000,000.00  | 4,997,793.05 | 4,996,222.22 | 0.100          | AA  | 0.101 227                   | 10/14/2021 |
| 313313MY1      | 55147               | Federal Farm Credit Discount |                    | 01/15/2021       | 5,000,000.00  | 4,997,793.05 | 4,996,222.22 | 0.100          | AA  | 0.101 227                   | 10/14/2021 |
| 313313LK2      | 55148               | Federal Farm Credit Discount |                    | 01/19/2021       | 5,000,000.00  | 4,998,152.80 | 4,996,791.67 | 0.100          | AA  | 0.101 190                   | 09/07/2021 |
| 313313LK2      | 55149               | Federal Farm Credit Discount |                    | 01/19/2021       | 5,000,000.00  | 4,998,152.80 | 4,996,791.67 | 0.100          | AA  | 0.101 190                   | 09/07/2021 |
| 313313MB1      | 55150               | Federal Farm Credit Discount |                    | 01/19/2021       | 5,000,000.00  | 4,997,997.20 | 4,996,569.44 | 0.100          | AA  | 0.101 206                   | 09/23/2021 |
|                |                     |                              |                    |                  |               |              |              |                |     |                             |            |

Portfolio POOL

AP PM (PRF\_PM2) 7.3.0

| CUSIP          | Investment #      | Issuer                       | Average<br>Balance | Purchase<br>Date | Par Value    | Market Value | Book Value   | Stated<br>Rate | S&P | YTM Days<br>360 Maturi |              |
|----------------|-------------------|------------------------------|--------------------|------------------|--------------|--------------|--------------|----------------|-----|------------------------|--------------|
| Federal Agency | Issues - Discount |                              |                    |                  |              |              |              |                |     |                        |              |
| 313313PH5      | 55161             | Federal Farm Credit Discount |                    | 01/28/2021       | 3,000,000.00 | 2,998,266.66 | 2,998,053.33 | 0.080          | AA  | 0.081 26               | 0 11/16/2021 |
| 313313PH5      | 55162             | Federal Farm Credit Discount |                    | 01/28/2021       | 3,000,000.00 | 2,998,266.66 | 2,998,053.33 | 0.080          | AA  | 0.081 26               | 0 11/16/2021 |
| 313313QW1      | 55169             | Federal Farm Credit Discount |                    | 02/03/2021       | 5,000,000.00 | 4,996,700.00 | 4,996,411.11 | 0.080          | AA  | 0.081 29               | 7 12/23/2021 |
| 313313PA0      | 55171             | Federal Farm Credit Discount |                    | 02/09/2021       | 5,000,000.00 | 4,997,188.90 | 4,997,725.00 | 0.060          | AA  | 0.061 25               | 3 11/09/2021 |
| 313313PA0      | 55172             | Federal Farm Credit Discount |                    | 02/09/2021       | 5,000,000.00 | 4,997,188.90 | 4,997,725.00 | 0.060          | AA  | 0.061 25               | 3 11/09/2021 |
| 313313PA0      | 55173             | Federal Farm Credit Discount |                    | 02/09/2021       | 5,000,000.00 | 4,997,188.90 | 4,997,725.00 | 0.060          | AA  | 0.061 25               | 3 11/09/2021 |
| 313313DD7      | 55174             | Federal Farm Credit Discount |                    | 02/10/2021       | 5,000,000.00 | 4,999,933.35 | 4,999,805.56 | 0.040          | AA  | 0.040                  | 6 03/17/2021 |
| 313313JU3      | 55175             | Federal Farm Credit Discount |                    | 02/10/2021       | 5,000,000.00 | 4,998,951.40 | 4,998,819.44 | 0.050          | AA  | 0.050 15               | 07/30/2021   |
| 313313JU3      | 55176             | Federal Farm Credit Discount |                    | 02/10/2021       | 5,000,000.00 | 4,998,951.40 | 4,998,819.44 | 0.050          | AA  | 0.050 15               | 1 07/30/2021 |
| 313313PY8      | 55177             | Federal Farm Credit Discount |                    | 02/11/2021       | 5,000,000.00 | 4,996,944.45 | 4,997,151.39 | 0.070          | AA  | 0.071 27               | 5 12/01/2021 |
| 313313PY8      | 55178             | Federal Farm Credit Discount |                    | 02/11/2021       | 5,000,000.00 | 4,996,944.45 | 4,997,151.39 | 0.070          | AA  | 0.071 27               | 5 12/01/2021 |
| 313313PY8      | 55179             | Federal Farm Credit Discount |                    | 02/11/2021       | 5,000,000.00 | 4,996,944.45 | 4,997,151.39 | 0.070          | AA  | 0.071 27               | 5 12/01/2021 |
| 313313RM2      | 55180             | Federal Farm Credit Discount |                    | 02/11/2021       | 5,000,000.00 | 4,996,100.00 | 4,996,333.33 | 0.080          | AA  | 0.081 31               | 2 01/07/2022 |
| 313313RM2      | 55181             | Federal Farm Credit Discount |                    | 02/11/2021       | 5,000,000.00 | 4,996,100.00 | 4,996,333.33 | 0.080          | AA  | 0.081 31               | 2 01/07/2022 |
| 313313RB6      | 55184             | Federal Farm Credit Discount |                    | 02/17/2021       | 5,000,000.00 | 4,996,644.45 | 4,996,511.11 | 0.080          | AA  | 0.081 30               | 2 12/28/2021 |
| 313313KB3      | 55185             | Federal Farm Credit Discount |                    | 02/17/2021       | 3,000,000.00 | 2,999,210.01 | 2,999,150.00 | 0.060          | AA  | 0.060 15               | 8 08/06/2021 |
| 313313KB3      | 55186             | Federal Farm Credit Discount |                    | 02/17/2021       | 3,000,000.00 | 2,999,210.01 | 2,999,150.00 | 0.060          | AA  | 0.060 15               | 8 08/06/2021 |
| 313313KJ6      | 55191             | Federal Farm Credit Discount |                    | 02/23/2021       | 5,000,000.00 | 4,998,625.00 | 4,999,050.00 | 0.040          | AA  | 0.040 16               | 5 08/13/2021 |
| 313313KJ6      | 55192             | Federal Farm Credit Discount |                    | 02/23/2021       | 5,000,000.00 | 4,998,625.00 | 4,999,050.00 | 0.040          | AA  | 0.040 16               | 5 08/13/2021 |
| 313313RE0      | 55202             | Federal Farm Credit Discount |                    | 02/25/2021       | 5,000,000.00 | 4,996,611.10 | 4,996,995.83 | 0.070          | AA  | 0.071 30               | 5 12/31/2021 |
| 313313RE0      | 55203             | Federal Farm Credit Discount |                    | 02/25/2021       | 5,000,000.00 | 4,996,611.10 | 4,996,995.83 | 0.070          | AA  | 0.071 30               | 5 12/31/2021 |
| 313313RE0      | 55204             | Federal Farm Credit Discount |                    | 02/25/2021       | 5,000,000.00 | 4,996,611.10 | 4,996,995.83 | 0.070          | AA  | 0.071 30               | 5 12/31/2021 |
| 313313MW5      | 55205             | Federal Farm Credit Discount |                    | 02/26/2021       | 5,000,000.00 | 4,997,812.50 | 4,997,783.33 | 0.070          | AA  | 0.071 22               | 5 10/12/2021 |
| 313313NG9      | 55206             | Federal Farm Credit Discount |                    | 02/26/2021       | 5,000,000.00 | 4,997,715.30 | 4,997,686.11 | 0.070          | AA  | 0.071 23               | 5 10/22/2021 |
| 313385FU5      | 54836             | Federal Home Loan Discount   |                    | 05/20/2020       | 3,000,000.00 | 2,999,736.66 | 2,994,995.00 | 0.165          | AA  | 0.168 7                | 9 05/19/2021 |
| 313385FC5      | 54841             | Federal Home Loan Discount   |                    | 05/27/2020       | 3,000,000.00 | 2,999,790.00 | 2,994,742.92 | 0.185          | AA  | 0.188 6                | 3 05/03/2021 |
| 313385GB6      | 54842             | Federal Home Loan Discount   |                    | 05/26/2020       | 3,000,000.00 | 2,999,713.32 | 2,994,372.92 | 0.185          | AA  | 0.188 8                | 6 05/26/2021 |
| 313385GT7      | 54875             | Federal Home Loan Discount   |                    | 06/12/2020       | 3,000,000.00 | 2,999,574.99 | 2,994,236.67 | 0.190          | AA  | 0.193 10               | 2 06/11/2021 |
| 313385DC7      | 54882             | Federal Home Loan Discount   |                    | 06/17/2020       | 3,000,000.00 | 2,999,962.50 | 2,995,693.33 | 0.190          | AA  | 0.193                  | 5 03/16/2021 |
| 313385DK9      | 54920             | Federal Home Loan Discount   |                    | 07/09/2020       | 5,000,000.00 | 4,999,908.35 | 4,994,645.83 | 0.150          | AA  | 0.153 2                | 2 03/23/2021 |
| 313385CW4      | 54970             | Federal Home Loan Discount   |                    | 08/26/2020       | 5,000,000.00 | 4,999,962.50 | 4,997,005.56 | 0.110          | AA  | 0.112                  | 9 03/10/2021 |
| 313385CR5      | 54990             | Federal Home Loan Discount   |                    | 09/11/2020       | 5,000,000.00 | 4,999,983.35 | 4,997,204.86 | 0.115          | AA  | 0.115                  | 4 03/05/2021 |
| 313385DT0      | 55021             | Federal Home Loan Discount   |                    | 10/01/2020       | 9,000,000.00 | 8,999,775.00 | 8,995,474.98 | 0.100          | AA  | 0.100 3                | 0 03/31/2021 |
| 313385DY9      | 55022             | Federal Home Loan Discount   |                    | 10/05/2020       | 5,000,000.00 | 4,999,805.55 | 4,997,472.22 | 0.100          | AA  |                        | 5 04/05/2021 |
| 313385EA0      | 55024             | Federal Home Loan Discount   |                    | 10/07/2020       | 5,000,000.00 | 4,999,794.45 | 4,997,219.44 | 0.110          | AA  | 0.110 3                | 7 04/07/2021 |

Portfolio POOL

AP PM (PRF\_PM2) 7.3.0

| CUSIP          | Investment #        | Issuer                     | Average<br>Balance | Purchase<br>Date | Par Value     | Market Value | Book Value   | Stated<br>Rate | S&P | YTM Days to<br>360 Maturity |              |
|----------------|---------------------|----------------------------|--------------------|------------------|---------------|--------------|--------------|----------------|-----|-----------------------------|--------------|
| Federal Agency | / Issues - Discount |                            |                    |                  |               |              |              |                |     |                             |              |
| 313385EH5      | 55029               | Federal Home Loan Discount |                    | 10/14/2020       | 3,000,000.00  | 2,999,853.33 | 2,998,316.50 | 0.111          | AA  | 0.111 44                    | 4 04/14/2021 |
| 313385EK8      | 55035               | Federal Home Loan Discount |                    | 10/16/2020       | 10,000,000.00 | 9,999,488.90 | 9,994,236.67 | 0.114          | AA  | 0.114 46                    | 6 04/16/2021 |
| 313385GB6      | 55040               | Federal Home Loan Discount |                    | 10/21/2020       | 5,000,000.00  | 4,999,522.20 | 4,996,986.11 | 0.100          | AA  | 0.101 86                    | 6 05/26/2021 |
| 313385EQ5      | 55041               | Federal Home Loan Discount |                    | 10/21/2020       | 5,000,000.00  | 4,999,716.65 | 4,997,194.17 | 0.111          | AA  | 0.111 5 <sup>-</sup>        | 1 04/21/2021 |
| 313385GD2      | 55042               | Federal Home Loan Discount |                    | 10/21/2020       | 5,000,000.00  | 4,999,511.10 | 4,996,806.25 | 0.105          | AA  | 0.106 88                    | 8 05/28/2021 |
| 313385GB6      | 55056               | Federal Home Loan Discount |                    | 11/09/2020       | 5,000,000.00  | 4,999,522.20 | 4,997,250.00 | 0.100          | AA  | 0.101 86                    | 6 05/26/2021 |
| 313385FZ4      | 55057               | Federal Home Loan Discount |                    | 11/09/2020       | 3,000,000.00  | 2,999,720.01 | 2,998,366.67 | 0.100          | AA  | 0.101 84                    | 4 05/24/2021 |
| 313385FU5      | 55061               | Federal Home Loan Discount |                    | 11/18/2020       | 10,000,000.00 | 9,999,122.20 | 9,994,995.00 | 0.099          | AA  | 0.099 79                    | 9 05/19/2021 |
| 313385FU5      | 55063               | Federal Home Loan Discount |                    | 11/23/2020       | 5,000,000.00  | 4,999,561.10 | 4,998,033.33 | 0.080          | AA  | 0.080 79                    | 9 05/19/2021 |
| 313385FW1      | 55064               | Federal Home Loan Discount |                    | 11/23/2020       | 10,000,000.00 | 9,999,100.00 | 9,996,022.22 | 0.080          | AA  | 0.080 8                     | 1 05/21/2021 |
| 313385FW1      | 55067               | Federal Home Loan Discount |                    | 11/23/2020       | 5,000,000.00  | 4,999,550.00 | 4,997,837.08 | 0.087          | AA  | 0.087 8                     | 1 05/21/2021 |
| 313385GB6      | 55071               | Federal Home Loan Discount |                    | 11/25/2020       | 3,000,000.00  | 2,999,713.32 | 2,998,635.00 | 0.090          | AA  | 0.090 86                    | 6 05/26/2021 |
| 313385GB6      | 55072               | Federal Home Loan Discount |                    | 11/25/2020       | 3,000,000.00  | 2,999,713.32 | 2,998,635.00 | 0.090          | AA  | 0.090 86                    | 6 05/26/2021 |
| 313385GJ9      | 55082               | Federal Home Loan Discount |                    | 12/02/2020       | 6,000,000.00  | 5,999,224.98 | 5,997,270.00 | 0.090          | AA  | 0.090 93                    | 3 06/02/2021 |
| 313385GL4      | 55084               | Federal Home Loan Discount |                    | 12/07/2020       | 5,000,000.00  | 4,999,340.30 | 4,997,886.81 | 0.085          | AA  | 0.085 95                    | 5 06/04/2021 |
| 313385GL4      | 55085               | Federal Home Loan Discount |                    | 12/07/2020       | 5,000,000.00  | 4,999,340.30 | 4,997,886.81 | 0.085          | AA  | 0.085 95                    | 5 06/04/2021 |
| 313385GR1      | 55090               | Federal Home Loan Discount |                    | 12/09/2020       | 10,000,000.00 | 9,998,611.10 | 9,995,450.00 | 0.090          | AA  | 0.090 100                   | 06/09/2021   |
| 313385GR1      | 55091               | Federal Home Loan Discount |                    | 12/09/2020       | 10,000,000.00 | 9,998,611.10 | 9,995,450.00 | 0.090          | AA  | 0.090 100                   | 06/09/2021   |
| 313385HP4      | 55092               | Federal Home Loan Discount |                    | 12/10/2020       | 10,000,000.00 | 9,998,305.60 | 9,994,925.00 | 0.090          | AA  | 0.091 122                   | 2 07/01/2021 |
| 313385HP4      | 55093               | Federal Home Loan Discount |                    | 12/10/2020       | 5,000,000.00  | 4,999,152.80 | 4,997,462.50 | 0.090          | AA  | 0.091 122                   | 2 07/01/2021 |
| 313385HP4      | 55094               | Federal Home Loan Discount |                    | 12/10/2020       | 5,000,000.00  | 4,999,152.80 | 4,997,462.50 | 0.090          | AA  | 0.091 122                   | 2 07/01/2021 |
| 313385HP4      | 55095               | Federal Home Loan Discount |                    | 12/10/2020       | 5,000,000.00  | 4,999,152.80 | 4,997,462.50 | 0.090          | AA  | 0.091 122                   | 2 07/01/2021 |
| 313385DD5      | 55107               | Federal Home Loan Discount |                    | 12/16/2020       | 10,000,000.00 | 9,999,866.70 | 9,998,003.06 | 0.079          | AA  | 0.079 16                    | 6 03/17/2021 |
| 313385GY6      | 55108               | Federal Home Loan Discount |                    | 12/16/2020       | 10,000,000.00 | 9,998,513.90 | 9,995,702.78 | 0.085          | AA  | 0.085 107                   | 7 06/16/2021 |
| 313385DU7      | 55113               | Federal Home Loan Discount |                    | 12/18/2020       | 10,000,000.00 | 9,999,655.60 | 9,997,688.89 | 0.080          | AA  | 0.080 3                     | 1 04/01/2021 |
| 313385DU7      | 55114               | Federal Home Loan Discount |                    | 12/18/2020       | 5,000,000.00  | 4,999,827.80 | 4,998,844.44 | 0.080          | AA  | 0.080 3                     | 1 04/01/2021 |
| 313385HA7      | 55117               | Federal Home Loan Discount |                    | 12/18/2020       | 10,000,000.00 | 9,998,486.10 | 9,995,450.00 | 0.090          | AA  | 0.090 109                   | 9 06/18/2021 |
| 313385HA7      | 55118               | Federal Home Loan Discount |                    | 12/18/2020       | 10,000,000.00 | 9,998,486.10 | 9,995,450.00 | 0.090          | AA  | 0.090 109                   | 9 06/18/2021 |
| 313385EH5      | 55144               | Federal Home Loan Discount |                    | 01/13/2021       | 10,000,000.00 | 9,999,511.10 | 9,997,851.30 | 0.085          | AA  | 0.085 44                    | 4 04/14/2021 |
| 313385JM9      | 55153               | Federal Home Loan Discount |                    | 01/22/2021       | 5,000,000.00  | 4,999,000.00 | 4,997,977.78 | 0.080          | AA  | 0.080 144                   | 4 07/23/2021 |
| 313385JM9      | 55154               | Federal Home Loan Discount |                    | 01/22/2021       | 5,000,000.00  | 4,999,000.00 | 4,997,977.78 | 0.080          | AA  | 0.080 144                   | 4 07/23/2021 |
| 313385EX0      | 55157               | Federal Home Loan Discount |                    | 01/27/2021       | 10,000,000.00 | 9,999,355.60 | 9,998,104.17 | 0.075          | AA  | 0.075 58                    | 8 04/28/2021 |
| 313385JS6      | 55158               | Federal Home Loan Discount |                    | 01/27/2021       | 10,000,000.00 | 9,997,930.60 | 9,995,803.89 | 0.083          | AA  | 0.083 149                   | 9 07/28/2021 |
| 313385FS0      | 55182               | Federal Home Loan Discount |                    | 02/12/2021       | 5,000,000.00  | 4,999,572.20 | 4,999,477.78 | 0.040          | AA  | 0.040 77                    | 7 05/17/2021 |
| 313385KP0      | 55188               | Federal Home Loan Discount |                    | 02/17/2021       | 3,000,000.00  | 2,999,150.01 | 2,999,120.33 | 0.058          | AA  | 0.058 170                   | 08/18/2021   |
|                |                     |                            |                    |                  |               |              |              |                |     |                             |              |

Portfolio POOL

Run Date: 03/29/2021 - 10:31

AP PM (PRF\_PM2) 7.3.0

| CUSIP            | Investmen      | t # Issuer            | Average<br>Balance | Purchase<br>Date | Par Value      | Market Value   | Book Value     | Stated<br>Rate | S&P |       | Days to<br>laturity | Maturity<br>Date |
|------------------|----------------|-----------------------|--------------------|------------------|----------------|----------------|----------------|----------------|-----|-------|---------------------|------------------|
| Federal Agency   | Issues - Disco | ount                  |                    |                  |                |                |                |                |     |       |                     |                  |
| 313385KW5        | 55194          | Federal Home Loan I   | Discount           | 02/24/2021       | 10,000,000.00  | 9,997,050.00   | 9,997,573.33   | 0.048          | AA  | 0.048 | 177                 | 08/25/2021       |
|                  |                | Subtotal and Average  | 774,497,813.67     | —                | 804,000,000.00 | 803,820,759.48 | 803,499,027.14 | -              |     | 0.098 | 127                 |                  |
| Money Market     |                |                       |                    |                  |                |                |                |                |     |       |                     |                  |
| SYS52411         | 52411          | Fidelity Inst Governm | ient               |                  | 75,000,000.00  | 75,000,000.00  | 75,000,000.00  | 0.010          | AAA | 0.010 | 1                   |                  |
| SYS52471         | 52471          | Morgan Stanley Inst   | Government         |                  | 90,000,000.00  | 90,000,000.00  | 90,000,000.00  | 0.030          | AAA | 0.030 | 1                   |                  |
|                  |                | Subtotal and Average  | 195,714,285.71     | _                | 165,000,000.00 | 165,000,000.00 | 165,000,000.00 | -              |     | 0.021 | 1                   |                  |
| Local Agency Inv | vestment Fun   | ds                    |                    |                  |                |                |                |                |     |       |                     |                  |
| SYS43            | 43             | Local Agency Investr  | nent Fund          |                  | 75,000,000.00  | 75,170,348.85  | 75,000,000.00  | 0.407          |     | 0.401 | 1                   |                  |
|                  |                | Subtotal and Average  | 75,178,571.43      | -                | 75,000,000.00  | 75,170,348.85  | 75,000,000.00  | -              |     | 0.401 | 1                   |                  |
| Negotiable CD's  |                |                       |                    |                  |                |                |                |                |     |       |                     |                  |
| 62478U7J9        | 55058          | MUFG Union Bank N     | A                  | 11/17/2020       | 5,000,000.00   | 5,000,695.00   | 5,000,000.00   | 0.170          | A-1 | 0.170 | 77                  | 05/17/202        |
| 62478U7H3        | 55060          | MUFG Union Bank N     | A                  | 11/17/2020       | 5,000,000.00   | 5,000,505.00   | 5,000,000.00   | 0.160          | A-1 | 0.158 | 58                  | 04/28/202        |
| 62478UA63        | 55096          | MUFG Union Bank N     | A                  | 12/11/2020       | 10,000,000.00  | 10,000,880.00  | 10,000,000.00  |                | A-1 | 0.150 | 94                  | 06/03/202        |
| 62478UAA4        | 55098          | MUFG Union Bank N     | A                  | 12/15/2020       | 7,000,000.00   | 7,000,329.00   | 7,000,000.00   | 0.160          | A-1 | 0.160 | 141                 | 07/20/202        |
| 62478UAF3        | 55127          | MUFG Union Bank N     | A                  | 12/23/2020       | 5,000,000.00   | 5,000,235.00   | 5,000,000.00   | 0.160          | A-1 | 0.160 | 140                 | 07/19/202        |
| 62478UAG1        | 55128          | MUFG Union Bank N     | A                  | 12/28/2020       | 3,000,000.00   | 3,000,123.00   | 3,000,000.00   | 0.160          | A-1 | 0.160 | 147                 | 07/26/202        |
| 62478UAR7        | 55151          | MUFG Union Bank N     | A                  | 01/21/2021       | 5,000,000.00   | 5,000,235.00   | 5,000,000.00   | 0.150          | A-1 | 0.150 | 112                 | 06/21/202        |
| 62478UAS5        | 55152          | MUFG Union Bank N     | A                  | 01/21/2021       | 5,000,000.00   | 5,000,465.00   | 5,000,000.00   | 0.160          | A-1 | 0.160 | 175                 | 08/23/202        |
| 62478UAV8        | 55155          | MUFG Union Bank N     | A                  | 01/26/2021       | 5,000,000.00   | 5,000,130.00   | 5,000,000.00   | 0.120          | A-1 | 0.120 | 84                  | 05/24/202        |
| 62478UB54        | 55170          | MUFG Union Bank N     | A                  | 02/05/2021       | 10,000,000.00  | 10,000,080.00  | 10,000,000.00  | 0.150          | A-1 | 0.150 | 154                 | 08/02/202        |
|                  |                | Subtotal and Average  | 60,821,428.57      |                  | 60,000,000.00  | 60,003,677.00  | 60,000,000.00  |                |     | 0.153 | 119                 |                  |
| Federal Agency   | Issues-Coupo   | on/Bullet             |                    |                  |                |                |                |                |     |       |                     |                  |
| 3133EMGX4        | 55068          | FEDERAL FARM CR       | EDIT BANK          | 11/23/2020       | 3,000,000.00   | 2,999,384.79   | 2,995,049.92   | 0.125          | AA  | 0.218 | 632                 | 11/23/202        |
| 3130AKDH6        | 55043          | FEDERAL HOME LC       | DAN BANK           | 10/22/2020       | 5,000,000.00   | 4,998,144.85   | 4,994,584.14   | 0.125          | AA  | 0.189 | 599                 | 10/21/202        |
| 3130AKDW3        | 55044          | FEDERAL HOME LC       | AN BANK            | 10/26/2020       | 5,000,000.00   | 5,000,729.90   | 5,000,000.00   | 0.130          | AA  | 0.128 | 270                 | 11/26/202        |
| 3137EAFA2        | 55083          | FEDERAL HOME LC       | OAN MTG CORP       | 12/04/2020       | 3,000,000.00   | 2,994,197.58   | 2,997,269.25   | 0.250          | AA  | 0.279 | 1,008               | 12/04/2023       |
|                  |                | Subtotal and Average  | 16,343,739.32      |                  | 16,000,000.00  | 15,992,457.12  | 15,986,903.31  | _              |     | 0.192 | 579                 |                  |

| CUSIP | Investment # | Issuer        | Average<br>Balance | Purchase<br>Date | Par Value        | Market Value     | Book Value       | Stated<br>Rate | S&P | YTM Da<br>360 Ma |     |  |
|-------|--------------|---------------|--------------------|------------------|------------------|------------------|------------------|----------------|-----|------------------|-----|--|
|       | Tota         | l and Average | 1,380,578,660.30   |                  | 1,393,400,000.00 | 1,393,188,855.70 | 1,392,834,443.05 |                |     | 0.219            | 258 |  |

| CUSIP | Investment #    | Issuer        | Average<br>Balance | Purchase<br>Date | Par Value        | Market Value     | Book Value       | Stated<br>Rate | S&P | YTM Day<br>360 Mat |     |
|-------|-----------------|---------------|--------------------|------------------|------------------|------------------|------------------|----------------|-----|--------------------|-----|
|       | Average Balance |               | 0.00               | Accrued Interest | at Purchase      | 201.11           | 201.11           |                |     |                    | 0   |
|       |                 |               |                    | Subtotal         |                  | 201.11           | 201.11           |                |     |                    |     |
|       | Total Cash and  | I Investments | 1,380,578,660.30   |                  | 1,393,400,000.00 | 1,393,189,056.81 | 1,392,834,644.16 |                |     | 0.219              | 258 |

Portfolio POOL AP PM (PRF\_PM2) 7.3.0



#### City Pool Portfolio Aging Report By Maturity Date As of March 1, 2021

|                                     |              |                |           |                 |            | Maturity       | Percent      | Current          | Current          |
|-------------------------------------|--------------|----------------|-----------|-----------------|------------|----------------|--------------|------------------|------------------|
|                                     |              |                |           |                 |            | Par Value      | of Portfolio | Book Value       | Market Value     |
| Aging Interval: 0 days              | ( 03/01/2021 | - 03/01/2021 ) |           | 3 Maturities    | 0 Payments | 240,000,000.00 | ) 17.22%     | 240,000,000.00   | 240,170,348.85   |
| Aging Interval: 1 - 30 days         | ( 03/02/2021 | - 03/31/2021 ) |           | 28 Maturities   | 0 Payments | 124,000,000.00 | 8.90%        | 123,910,931.11   | 123,998,882.36   |
| Aging Interval: 31 - 90 days        | ( 04/01/2021 | - 05/30/2021)  |           | 47 Maturities   | 0 Payments | 250,000,000.00 | ) 17.94%     | 249,891,117.88   | 250,004,029.20   |
| Aging Interval: 91 - 180 days       | ( 05/31/2021 | - 08/28/2021 ) |           | 58 Maturities   | 0 Payments | 312,000,000.00 | ) 22.39%     | 311,871,668.70   | 312,017,234.44   |
| Aging Interval: 181 - 360 days      | ( 08/29/2021 | - 02/24/2022 ) |           | 61 Maturities   | 0 Payments | 272,500,000.00 | ) 19.56%     | 272,314,945.75   | 272,588,501.94   |
| Aging Interval: 361 - 1080 days     | ( 02/25/2022 | - 02/14/2024)  |           | 30 Maturities   | 0 Payments | 95,900,000.00  | 6.88%        | 95,848,770.61    | 96,238,198.93    |
| Aging Interval: 1081 days and after | ( 02/15/2024 | - )            |           | 33 Maturities   | 0 Payments | 99,000,000.00  | 7.10%        | 98,997,009.00    | 98,171,659.98    |
|                                     |              |                | Total for | 260 Investments | 0 Payments |                | 100.00       | 1,392,834,443.05 | 1,393,188,855.70 |

Run Date: 04/05/2021 - 10:37



## City Pool Portfolio Portfolio Management Portfolio Summary January 31, 2021

|   | Par                     | Market              | Book             | % of      |      | Days to  | YTM        | YTM        |
|---|-------------------------|---------------------|------------------|-----------|------|----------|------------|------------|
| Investments   | Value                   | Value               | Value            | Portfolio | Term | Maturity | 360 Equiv. | 365 Equiv. |
| Federal Agency Issues - Coupon                            | 273,400,000.00          | 274,088,042.97      | 273,340,628.54   | 19.81     | 928  | 700      | 0.620      | 0.629      |
| Federal Agency Issues - Discount                          | 783,000,000.00          | 782,792,554.71      | 782,427,727.54   | 56.71     | 208  | 121      | 0.115      | 0.116      |
| Money Market  | 170,000,000.00          | 170,000,000.00      | 170,000,000.00   | 12.32     | 1    | 1        | 0.019      | 0.019      |
| Local Agency Investment Funds                             | 75,000,000.00           | 75,170,348.85       | 75,000,000.00    | 5.44      | 1    | 1        | 0.452      | 0.458      |
| Negotiable CD's   | 58,000,000.00           | 58,001,921.00       | 58,000,000.00    | 4.20      | 177  | 122      | 0.155      | 0.157      |
| Federal Agency Issues-Coupon/Bullet                       | 21,000,000.00           | 21,004,384.27       | 20,986,306.01    | 1.52      | 550  | 463      | 0.170      | 0.173      |
| Investments   | 1,380,400,000.00        | 1,381,057,251.80    | 1,379,754,662.09 | 100.00%   | 318  | 219      | 0.224      | 0.227      |
| Cash and Accrued Interest<br>Accrued Interest at Purchase |                         | 309.44              | 309.44           |           |      |          |            |            |
| Subtotal  |                         | 309.44              | 309.44           |           |      |          |            |            |
| Total Cash and Investments                                | 1,380,400,000.00        | 1,381,057,561.24    | 1,379,754,971.53 |           | 318  | 219      | 0.224      | 0.227      |
| Total Earnings  | January 31 Month Ending | Fiscal Year To Date |                  |           |      |          |            |            |
| Current Year  | 281,876.23              | 3,290,074.3         | 7                |           |      |          |            |            |
| Average Daily Balance                                     | 1,393,471,686.56        | 1,266,269,225.1     | 8                |           |      |          |            |            |
| Effective Rate of Return                                  | 0.24%                   | 0.44                | 4%               |           |      |          |            |            |

Treasury Bureau, Finance Department

Reporting period 01/01/2021-01/31/2021

Run Date: 04/05/2021 - 10:08

| CUSIP          | Investment #      | Issuer                  | Average<br>Balance | Purchase<br>Date | Par Value    | Market Value | Book Value   | Stated<br>Rate | S&P | YTM E<br>360 M | Days to<br>laturity | Maturity<br>Date |
|----------------|-------------------|-------------------------|--------------------|------------------|--------------|--------------|--------------|----------------|-----|----------------|---------------------|------------------|
| Federal Agency | / Issues - Coupon |                         |                    |                  |              |              |              |                |     |                |                     |                  |
| 3133EKUA2      | 54315             | FEDERAL FARM CREDIT BAN | K                  | 07/01/2019       | 3,000,000.00 | 3,102,014.07 | 2,999,316.55 | 1.850          | AA  | 1.836          | 730                 | 02/01/2023       |
| 3133EKTP1      | 54320             | FEDERAL FARM CREDIT BAN | K                  | 07/05/2019       | 3,000,000.00 | 3,009,330.57 | 2,999,408.76 | 1.770          | AA  | 1.849          | 63                  | 04/05/2021       |
| 3133EKVD5      | 54333             | FEDERAL FARM CREDIT BAN | K                  | 07/18/2019       | 3,000,000.00 | 3,051,012.09 | 2,998,993.70 | 1.875          | AA  | 1.885          | 351                 | 01/18/2022       |
| 3133EKVC7      | 54334             | FEDERAL FARM CREDIT BAN | K                  | 07/19/2019       | 3,000,000.00 | 3,025,518.15 | 2,999,300.00 | 1.875          | AA  | 1.900          | 168                 | 07/19/2021       |
| 3133EKP67      | 54403             | FEDERAL FARM CREDIT BAN | K                  | 09/17/2019       | 2,500,000.00 | 2,524,303.92 | 2,497,172.99 | 1.625          | AA  | 1.784          | 228                 | 09/17/2021       |
| 3133ELMD3      | 54691             | FEDERAL FARM CREDIT BAN | K                  | 02/14/2020       | 3,000,000.00 | 3,001,141.17 | 2,997,560.97 | 1.600          | AA  | 1.619          | 739                 | 02/10/2023       |
| 3133ELQX5      | 54732             | FEDERAL FARM CREDIT BAN | K                  | 03/03/2020       | 3,000,000.00 | 3,003,344.73 | 2,998,955.56 | 1.460          | AA  | 1.457          | 760                 | 03/03/2023       |
| 3133ELRZ9      | 54737             | FEDERAL FARM CREDIT BAN | K                  | 03/10/2020       | 3,000,000.00 | 3,003,998.94 | 3,000,000.00 | 1.240          | AA  | 1.223          | 767                 | 03/10/2023       |
| 3133ELRZ9      | 54738             | FEDERAL FARM CREDIT BAN | K                  | 03/10/2020       | 3,000,000.00 | 3,003,998.94 | 3,000,000.00 | 1.240          | AA  | 1.223          | 767                 | 03/10/2023       |
| 3133ELRZ9      | 54739             | FEDERAL FARM CREDIT BAN | K                  | 03/10/2020       | 3,000,000.00 | 3,003,998.94 | 3,000,000.00 | 1.240          | AA  | 1.223          | 767                 | 03/10/2023       |
| 3133ELA95      | 54843             | FEDERAL FARM CREDIT BAN | K                  | 05/26/2020       | 3,000,000.00 | 3,000,000.75 | 2,999,426.39 | 0.190          | AA  | 0.210          | 298                 | 11/26/2021       |
| 3133ELA95      | 54844             | FEDERAL FARM CREDIT BAN | K                  | 05/26/2020       | 3,000,000.00 | 3,000,000.75 | 2,999,344.44 | 0.190          | AA  | 0.214          | 298                 | 11/26/2021       |
| 3133ELG57      | 54860             | FEDERAL FARM CREDIT BAN | K                  | 06/08/2020       | 3,000,000.00 | 3,000,026.19 | 3,000,000.00 | 0.200          | AA  | 0.197          | 219                 | 09/08/2021       |
| 3133ELG57      | 54861             | FEDERAL FARM CREDIT BAN | K                  | 06/08/2020       | 3,000,000.00 | 3,000,026.19 | 3,000,000.00 | 0.200          | AA  | 0.197          | 219                 | 09/08/2021       |
| 3133ELG57      | 54862             | FEDERAL FARM CREDIT BAN | K                  | 06/08/2020       | 3,000,000.00 | 3,000,026.19 | 3,000,000.00 | 0.200          | AA  | 0.197          | 219                 | 09/08/2021       |
| 3133ELG57      | 54863             | FEDERAL FARM CREDIT BAN | K                  | 06/08/2020       | 3,000,000.00 | 3,000,026.19 | 3,000,000.00 | 0.200          | AA  | 0.197          | 219                 | 09/08/2021       |
| 3133ELG65      | 54864             | FEDERAL FARM CREDIT BAN | K                  | 06/08/2020       | 3,000,000.00 | 2,999,326.98 | 3,000,000.00 |                | AA  | 0.197          | 310                 | 12/08/2021       |
| 3133ELG65      | 54871             | FEDERAL FARM CREDIT BAN | K                  | 06/10/2020       | 3,000,000.00 | 2,999,326.98 | 2,997,945.72 | 0.200          | AA  | 0.277          | 310                 | 12/08/2021       |
| 3133ELK37      | 54880             | FEDERAL FARM CREDIT BAN | K                  | 06/16/2020       | 3,000,000.00 | 3,001,409.22 | 3,000,000.00 | 0.780          | AA  | 0.769          | 1,596               | 06/16/2025       |
| 3133ELL85      | 54884             | FEDERAL FARM CREDIT BAN | K                  | 06/17/2020       | 3,000,000.00 | 3,005,456.25 | 3,000,000.00 | 0.680          | AA  | 0.671          | 1,232               | 06/17/2024       |
| 3133ELN26      | 54891             | FEDERAL FARM CREDIT BAN | K                  | 06/22/2020       | 3,000,000.00 | 3,005,517.69 | 2,999,165.00 |                | AA  | 0.276          | 506                 | 06/22/2022       |
| 3133ELN75      | 54895             | FEDERAL FARM CREDIT BAN | K                  | 06/23/2020       | 3,000,000.00 | 3,000,017.10 | 3,000,000.00 | 0.230          | AA  | 0.227          | 325                 | 12/23/2021       |
| 3133ELN75      | 54896             | FEDERAL FARM CREDIT BAN | K                  | 06/23/2020       | 3,000,000.00 | 3,000,017.10 | 3,000,000.00 | 0.230          | AA  | 0.227          | 325                 | 12/23/2021       |
| 3133ELT46      | 54921             | FEDERAL FARM CREDIT BAN | K                  | 07/13/2020       | 3,000,000.00 | 3,000,000.00 | 3,000,000.00 | 0.180          | AA  | 0.178          | 162                 | 07/13/2021       |
| 3133ELT46      | 54922             | FEDERAL FARM CREDIT BAN | K                  | 07/13/2020       | 3,000,000.00 | 3,000,000.00 | 3,000,000.00 | 0.180          | AA  | 0.178          | 162                 | 07/13/2021       |
| 3133ELT46      | 54923             | FEDERAL FARM CREDIT BAN | K                  | 07/13/2020       | 3,000,000.00 | 3,000,000.00 | 3,000,000.00 | 0.180          | AA  | 0.178          | 162                 | 07/13/2021       |
| 3133ELW67      | 54931             | FEDERAL FARM CREDIT BAN | K                  | 07/21/2020       | 3,000,000.00 | 2,997,830.31 | 2,998,895.83 | 0.220          | AA  | 0.242          | 535                 | 07/21/2022       |
| 3133EL6P4      | 54988             | FEDERAL FARM CREDIT BAN | K                  | 09/09/2020       | 3,000,000.00 | 2,999,408.64 | 3,000,000.00 | 0.140          | AA  | 0.138          | 311                 | 12/09/2021       |
| 3133EL6P4      | 54989             | FEDERAL FARM CREDIT BAN | K                  | 09/09/2020       | 3,000,000.00 | 2,999,408.64 | 3,000,000.00 | 0.140          | AA  | 0.138          | 311                 | 12/09/2021       |
| 3133EMAT9      | 55009             | FEDERAL FARM CREDIT BAN | K                  | 09/24/2020       | 3,000,000.00 | 3,000,649.86 | 2,997,530.64 | 0.170          | AA  | 0.217          | 598                 | 09/22/2022       |
| 3133EMKH4      | 55109             | FEDERAL FARM CREDIT BAN | K                  | 12/16/2020       | 5,000,000.00 | 4,999,972.80 | 4,997,656.47 | 0.160          | AA  | 0.183          | 682                 | 12/15/2022       |
| 3133EMKG6      | 55112             | FEDERAL FARM CREDIT BAN | K                  | 12/17/2020       | 5,000,000.00 | 4,998,100.20 | 4,999,049.00 | 0.200          | AA  | 0.205          | 864                 | 06/15/2023       |
| 3130AF5B9      | 53881             | FEDERAL HOME LOAN BANK  |                    | 10/12/2018       | 2,000,000.00 | 2,040,595.86 | 1,999,697.87 | 3.000          | AA  | 2.981          | 253                 | 10/12/2021       |
| 3130AGLD5      | 54256             | FEDERAL HOME LOAN BANK  |                    | 06/07/2019       | 3,000,000.00 | 3,023,011.59 | 2,999,444.64 | 1.875          | AA  | 1.893          | 156                 | 07/07/2021       |
| 3130AGLD5      | 54257             | FEDERAL HOME LOAN BANK  |                    | 06/07/2019       | 3,000,000.00 | 3,023,011.59 | 2,999,444.64 | 1.875          | AA  | 1.893          | 156                 | 07/07/2021       |
|                |                   |                         |                    |                  |              |              |              |                |     |                |                     |                  |

Portfolio POOL

AP PM (PRF\_PM2) 7.3.0

| CUSIP          | Investment #    |                          | verage Purchase<br>alance Date | Par Value    | Market Value | Book Value   | Stated<br>Rate | S&P |       | Days to<br>/laturity | Maturity<br>Date |
|----------------|-----------------|--------------------------|--------------------------------|--------------|--------------|--------------|----------------|-----|-------|----------------------|------------------|
| Federal Agency | Issues - Coupon |                          |                                |              |              |              |                |     |       |                      |                  |
| 3130AHSR5      | 54606           | FEDERAL HOME LOAN BANK   | 12/20/2019                     | 3,000,000.00 | 3,040,500.00 | 2,998,564.50 | 1.625          | AA  | 1.657 | 322                  | 12/20/2021       |
| 3130AHSR5      | 54607           | FEDERAL HOME LOAN BANK   | 12/20/2019                     | 2,000,000.00 | 2,027,000.00 | 1,999,043.00 | 1.625          | AA  | 1.657 | 322                  | 12/20/2021       |
| 3130AHSR5      | 54608           | FEDERAL HOME LOAN BANK   | 12/20/2019                     | 3,000,000.00 | 3,040,500.00 | 2,998,564.50 | 1.625          | AA  | 1.657 | 322                  | 12/20/2021       |
| 3130AJ7E3      | 54702           | FEDERAL HOME LOAN BANK   | 02/21/2020                     | 2,000,000.00 | 2,052,308.96 | 1,997,482.83 | 1.375          | AA  | 1.418 | 746                  | 02/17/2023       |
| 3130AJAX7      | 54762           | FEDERAL HOME LOAN BANK   | 03/25/2020                     | 3,000,000.00 | 3,004,302.84 | 3,000,000.00 | 1.550          | AA  | 1.529 | 1,148                | 03/25/2024       |
| 3130AJGR4      | 54780           | FEDERAL HOME LOAN BANK   | 04/08/2020                     | 3,000,000.00 | 3,002,235.36 | 3,000,000.00 | 0.800          | AA  | 0.789 | 431                  | 04/08/2022       |
| 3130AJPT0      | 54881           | FEDERAL HOME LOAN BANK   | 06/16/2020                     | 3,000,000.00 | 3,000,576.63 | 3,000,000.00 | 0.760          | AA  | 0.750 | 1,596                | 06/16/2025       |
| 3130AJS91      | 54903           | FEDERAL HOME LOAN BANK   | 06/24/2020                     | 5,000,000.00 | 5,000,741.15 | 5,000,000.00 | 0.190          | AA  | 0.187 | 84                   | 04/26/2021       |
| 3130AJSH3      | 54908           | FEDERAL HOME LOAN BANK   | 06/26/2020                     | 3,000,000.00 | 3,000,234.03 | 2,999,967.96 | 0.180          | AA  | 0.184 | 53                   | 03/26/2021       |
| 3130AJU64      | 54924           | FEDERAL HOME LOAN BANK   | 07/13/2020                     | 5,000,000.00 | 5,000,260.55 | 4,999,888.56 | 0.160          | AA  | 0.170 | 63                   | 04/05/2021       |
| 3130AJU64      | 54925           | FEDERAL HOME LOAN BANK   | 07/13/2020                     | 5,000,000.00 | 5,000,260.55 | 4,999,888.56 | 0.160          | AA  | 0.170 | 63                   | 04/05/2021       |
| 3130AJY52      | 54959           | FEDERAL HOME LOAN BANK   | 08/14/2020                     | 2,000,000.00 | 2,002,016.06 | 1,997,037.80 | 0.125          | AA  | 0.219 | 557                  | 08/12/2022       |
| 3130AJY52      | 54960           | FEDERAL HOME LOAN BANK   | 08/14/2020                     | 2,000,000.00 | 2,002,016.06 | 1,997,037.80 | 0.125          | AA  | 0.219 | 557                  | 08/12/2022       |
| 3130AKAH9      | 55006           | FEDERAL HOME LOAN BANK   | 09/23/2020                     | 5,000,000.00 | 5,000,551.15 | 5,000,000.00 | 0.120          | AA  | 0.118 | 142                  | 06/23/2021       |
| 3130AKBD7      | 55014           | FEDERAL HOME LOAN BANK   | 09/29/2020                     | 3,000,000.00 | 3,000,221.40 | 2,999,922.91 | 0.110          | AA  | 0.115 | 148                  | 06/29/2021       |
| 3130AKBC9      | 55017           | FEDERAL HOME LOAN BANK   | 09/30/2020                     | 3,000,000.00 | 3,000,416.67 | 3,000,000.00 | 0.125          | AA  | 0.123 | 241                  | 09/30/2021       |
| 3130AKBC9      | 55018           | FEDERAL HOME LOAN BANK   | 09/30/2020                     | 3,000,000.00 | 3,000,416.67 | 3,000,000.00 | 0.125          | AA  | 0.123 | 241                  | 09/30/2021       |
| 3130AKMD5      | 55159           | FEDERAL HOME LOAN BANK   | 01/27/2021                     | 3,000,000.00 | 2,993,438.79 | 3,000,000.00 | 0.500          | AA  | 0.493 | 1,820                | 01/26/2026       |
| 3130AKU61      | 55160           | FEDERAL HOME LOAN BANK   | 01/27/2021                     | 3,000,000.00 | 2,998,842.99 | 3,000,000.00 | 0.300          | AAA | 0.296 | 1,821                | 01/27/2026       |
| 3130AKN69      | 55163           | FEDERAL HOME LOAN BANK   | 01/28/2021                     | 3,000,000.00 | 2,993,290.68 | 3,000,000.00 | 0.500          | AA  | 0.493 | 1,822                | 01/28/2026       |
| 3130AKU53      | 55164           | FEDERAL HOME LOAN BANK   | 01/28/2021                     | 3,000,000.00 | 2,993,533.32 | 3,000,000.00 | 0.520          | AA  | 0.513 | 1,822                | 01/28/2026       |
| 3130AKPQ3      | 55165           | FEDERAL HOME LOAN BANK   | 01/28/2021                     | 3,000,000.00 | 2,994,252.15 | 3,000,000.00 | 0.580          | AA  | 0.572 | 1,822                | 01/28/2026       |
| 3130AKTT3      | 55166           | FEDERAL HOME LOAN BANK   | 01/29/2021                     | 3,000,000.00 | 2,998,443.12 | 3,000,000.00 | 0.300          | AA  | 0.296 | 1,823                | 01/29/2026       |
| 3130AKVY9      | 55167           | FEDERAL HOME LOAN BANK   | 01/29/2021                     | 3,000,000.00 | 2,996,345.70 | 3,000,000.00 | 0.520          | AA  | 0.513 | 1,823                | 01/29/2026       |
| 3134GVUU0      | 54831           | FEDERAL HOME LOAN MTG CO | RP 05/14/2020                  | 3,000,000.00 | 3,000,594.66 | 3,000,000.00 | 0.350          | AA  | 0.345 | 651                  | 11/14/2022       |
| 3134GVVX3      | 54848           | FEDERAL HOME LOAN MTG CO | RP 05/28/2020                  | 3,000,000.00 | 3,000,518.01 | 3,000,000.00 | 0.750          | AA  | 0.740 | 1,577                | 05/28/2025       |
| 3134GVZV3      | 54849           | FEDERAL HOME LOAN MTG CO | RP 05/28/2020                  | 3,000,000.00 | 3,001,397.94 | 3,000,000.00 | 0.420          | AA  | 0.414 | 844                  | 05/26/2023       |
| 3134GV2M9      | 54912           | FEDERAL HOME LOAN MTG CO | RP 06/30/2020                  | 3,000,000.00 | 3,002,317.62 | 3,000,000.00 | 0.300          | AA  | 0.296 | 514                  | 06/30/2022       |
| 3134GV2M9      | 54913           | FEDERAL HOME LOAN MTG CO | RP 06/30/2020                  | 3,000,000.00 | 3,002,317.62 | 3,000,000.00 | 0.300          | AA  | 0.296 | 514                  | 06/30/2022       |
| 3134GVX52      | 54914           | FEDERAL HOME LOAN MTG CO | RP 06/30/2020                  | 1,900,000.00 | 1,901,421.20 | 1,900,000.00 | 0.300          | AA  | 0.296 | 514                  | 06/30/2022       |
| 3137EAET2      | 54935           | FEDERAL HOME LOAN MTG CO | RP 07/23/2020                  | 5,000,000.00 | 5,001,321.40 | 4,991,642.38 |                | AA  | 0.235 | 539                  | 07/25/2022       |
| 3134GWL20      | 54992           | FEDERAL HOME LOAN MTG CO | RP 09/15/2020                  | 3,000,000.00 | 3,000,329.88 | 3,000,000.00 | 0.300          | AA  | 0.296 | 956                  | 09/15/2023       |
| 3134GWL20      | 54993           | FEDERAL HOME LOAN MTG CO | RP 09/15/2020                  | 3,000,000.00 | 3,000,329.88 | 3,000,000.00 | 0.300          | AA  | 0.296 | 956                  | 09/15/2023       |
| 3134GWZG4      | 55039           | FEDERAL HOME LOAN MTG CO | RP 10/20/2020                  | 3,000,000.00 | 3,005,128.50 | 3,000,000.00 | 0.600          | AA  | 0.592 | 1,722                | 10/20/2025       |
| 3134GXEJ9      | 55073           | FEDERAL HOME LOAN MTG CO | RP 11/25/2020                  | 3,000,000.00 | 3,006,854.58 | 3,000,000.00 | 0.640          | AA  | 0.631 | 1,757                | 11/24/2025       |

Portfolio POOL

AP PM (PRF\_PM2) 7.3.0

| CUSIP         | Investment #        | lssuer                  | Average<br>Balance | Purchase<br>Date | Par Value      | Market Value   | Book Value     | Stated<br>Rate | S&P |       | Days to<br>/aturity | Maturity<br>Date |
|---------------|---------------------|-------------------------|--------------------|------------------|----------------|----------------|----------------|----------------|-----|-------|---------------------|------------------|
| Federal Agenc | y Issues - Coupon   |                         |                    |                  |                |                |                |                |     |       |                     |                  |
| 3134GXEA8     | 55076               | FEDERAL HOME LOAN       | MTG CORP           | 11/30/2020       | 5,000,000.00   | 5,000,795.10   | 5,000,000.00   | 0.200          | AA  | 0.197 | 660                 | 11/23/2022       |
| 3134GXFA7     | 55077               | FEDERAL HOME LOAN       | MTG CORP           | 11/30/2020       | 3,000,000.00   | 3,007,147.47   | 3,000,000.00   | 0.650          | AA  | 0.641 | 1,759               | 11/26/2025       |
| 3134GXJP0     | 55115               | FEDERAL HOME LOAN       | MTG CORP           | 12/18/2020       | 10,000,000.00  | 9,999,268.80   | 10,000,000.00  | 0.086          | AA  | 0.085 | 106                 | 05/18/2021       |
| 3134GXJP0     | 55116               | FEDERAL HOME LOAN       | MTG CORP           | 12/18/2020       | 5,000,000.00   | 4,999,634.40   | 5,000,000.00   | 0.086          | AA  | 0.085 | 106                 | 05/18/2021       |
| 3135G0U27     | 53707               | FEDERAL NATIONAL N      | <i>I</i> ORTGAGE   | 04/13/2018       | 3,000,000.00   | 3,014,085.39   | 2,999,702.00   | 2.500          | AA  | 2.517 | 71                  | 04/13/2021       |
| 3135G0V34     | 54049               | FEDERAL NATIONAL N      | <i>I</i> ORTGAGE   | 02/08/2019       | 3,000,000.00   | 3,204,615.09   | 2,993,267.98   | 2.500          | AA  | 2.544 | 1,099               | 02/05/2024       |
| 3135G04Q3     | 54838               | FEDERAL NATIONAL N      | <i>I</i> ORTGAGE   | 05/22/2020       | 3,000,000.00   | 3,006,550.32   | 2,993,051.92   | 0.250          | AA  | 0.346 | 840                 | 05/22/2023       |
| 3136G4ZR7     | 54930               | FEDERAL NATIONAL N      | <i>I</i> ORTGAGE   | 07/21/2020       | 3,000,000.00   | 3,001,405.29   | 3,000,000.00   | 0.700          | AA  | 0.690 | 1,631               | 07/21/2025       |
| 3136G4B51     | 54938               | FEDERAL NATIONAL N      | <i>I</i> ORTGAGE   | 07/27/2020       | 3,000,000.00   | 3,002,735.91   | 3,000,000.00   | 0.420          | AA  | 0.414 | 906                 | 07/27/2023       |
| 3136G4B51     | 54943               | FEDERAL NATIONAL N      | <i>I</i> ORTGAGE   | 07/29/2020       | 3,000,000.00   | 3,002,735.91   | 3,000,000.00   | 0.420          | AA  | 0.414 | 906                 | 07/27/2023       |
| 3136G4G23     | 54944               | FEDERAL NATIONAL N      | <i>I</i> ORTGAGE   | 07/30/2020       | 3,000,000.00   | 2,999,859.81   | 3,000,000.00   |                | AA  | 0.592 | 1,639               | 07/29/2025       |
| 3136G4L84     | 54964               | FEDERAL NATIONAL N      | <i>I</i> ORTGAGE   | 08/18/2020       | 3,000,000.00   | 2,984,023.71   | 3,000,000.00   | 0.570          | AA  | 0.562 | 1,659               | 08/18/2025       |
| 3136G4H63     | 54968               | FEDERAL NATIONAL N      | <i>I</i> ORTGAGE   | 08/19/2020       | 3,000,000.00   | 2,982,953.79   | 3,000,000.00   | 0.550          | AAA | 0.542 | 1,660               | 08/19/2025       |
| 3136G42F9     | 54974               | FEDERAL NATIONAL N      | <i>I</i> ORTGAGE   | 08/27/2020       | 3,000,000.00   | 2,995,125.15   | 2,997,256.67   | 0.625          | AA  | 0.637 | 1,668               | 08/27/2025       |
| 3136G4W41     | 54975               | FEDERAL NATIONAL N      | IORTGAGE           | 08/27/2020       | 3,000,000.00   | 3,000,042.12   | 3,000,000.00   | 0.650          | AA  | 0.641 | 1,666               | 08/25/2025       |
|               | Subt                | total and Average       | 270,596,808.76     |                  | 273,400,000.00 | 274,088,042.97 | 273,340,628.54 |                |     | 0.620 | 700                 |                  |
| Federal Agenc | y Issues - Discount |                         |                    |                  |                |                |                |                |     |       |                     |                  |
| 313313CX4     | 54856               | Federal Farm Credit Dis | count              | 06/05/2020       | 3,000,000.00   | 2,999,841.66   | 2,995,582.50   |                | AA  | 0.193 | 38                  | 03/11/2021       |
| 313313CX4     | 54857               | Federal Farm Credit Dis | count              | 06/05/2020       | 5,000,000.00   | 4,999,736.10   | 4,992,637.50   |                | AA  | 0.193 | 38                  | 03/11/2021       |
| 313313DL9     | 54868               | Federal Farm Credit Dis | count              | 06/09/2020       | 3,000,000.00   | 2,999,787.51   | 2,995,680.00   | 0.180          | AA  | 0.183 | 51                  | 03/24/2021       |
| 313313DL9     | 54869               | Federal Farm Credit Dis | count              | 06/09/2020       | 3,000,000.00   | 2,999,787.51   | 2,995,680.00   |                | AA  | 0.183 | 51                  | 03/24/2021       |
| 313313GA0     | 54874               | Federal Farm Credit Dis | count              | 06/12/2020       | 3,000,000.00   | 2,999,340.84   | 2,994,216.67   | 0.200          | AA  | 0.203 | 113                 | 05/25/2021       |
| 313313DC9     | 54879               | Federal Farm Credit Dis | count              | 06/16/2020       | 3,000,000.00   | 2,999,820.84   | 2,995,677.50   | 0.190          | AA  | 0.193 | 43                  | 03/16/2021       |
| 313313CX4     | 54909               | Federal Farm Credit Dis | count              | 06/29/2020       | 5,000,000.00   | 4,999,736.10   | 4,993,979.17   |                | AA  | 0.173 | 38                  | 03/11/2021       |
| 313313JB5     | 54926               | Federal Farm Credit Dis | count              | 07/14/2020       | 3,000,000.00   | 2,998,920.00   | 2,994,843.33   |                | AA  | 0.173 | 162                 | 07/13/2021       |
| 313313JB5     | 54927               | Federal Farm Credit Dis | count              | 07/14/2020       | 3,000,000.00   | 2,998,920.00   | 2,994,843.33   | 0.170          | AA  | 0.173 | 162                 | 07/13/2021       |
| 313313BM9     | 54942               | Federal Farm Credit Dis | count              | 07/29/2020       | 3,000,000.00   | 2,999,986.68   | 2,998,090.00   | 0.120          | AA  | 0.123 | 4                   | 02/05/2021       |
| 313313BH0     | 54945               | Federal Farm Credit Dis | count              | 08/05/2020       | 5,000,000.00   | 5,000,000.00   | 4,997,500.00   | 0.100          | AA  | 0.100 | 0                   | 02/01/2021       |
| 313313CN6     | 54948               | Federal Farm Credit Dis | count              | 08/10/2020       | 3,000,000.00   | 2,999,879.16   | 2,997,960.00   | 0.120          | AA  | 0.123 | 29                  | 03/02/2021       |
| 313313CN6     | 54950               | Federal Farm Credit Dis | count              | 08/10/2020       | 5,000,000.00   | 4,999,798.60   | 4,996,600.00   | 0.120          | AA  | 0.123 | 29                  | 03/02/2021       |
| 313313CN6     | 54951               | Federal Farm Credit Dis | count              | 08/10/2020       | 3,000,000.00   | 2,999,879.16   | 2,997,960.00   |                | AA  | 0.123 | 29                  | 03/02/2021       |
| 313313CW6     | 54955               | Federal Farm Credit Dis | count              | 08/11/2020       | 5,000,000.00   | 4,999,743.05   | 4,996,483.33   | 0.120          | AA  | 0.122 | 37                  | 03/10/2021       |
| 313313CW6     | 54956               | Federal Farm Credit Dis | count              | 08/11/2020       | 5,000,000.00   | 4,999,743.05   | 4,996,483.33   | 0.120          | AA  | 0.122 | 37                  | 03/10/2021       |
| 313313DC9     | 54963               | Federal Farm Credit Dis | count              | 08/18/2020       | 5,000,000.00   | 4,999,701.40   | 4,996,500.00   |                | AA  | 0.122 | 43                  | 03/16/2021       |
|               |                     |                         |                    |                  |                |                |                |                |     |       |                     |                  |

Portfolio POOL

AP PM (PRF\_PM2) 7.3.0

| CUSIP          | Investment #        | Issuer                       | Average<br>Balance | Purchase<br>Date | Par Value     | Market Value | Book Value   | Stated<br>Rate | S&P | YTM Day<br>360 Mat | -     | Maturity<br>Date |
|----------------|---------------------|------------------------------|--------------------|------------------|---------------|--------------|--------------|----------------|-----|--------------------|-------|------------------|
| Federal Agency | y Issues - Discount |                              |                    |                  |               |              |              |                |     |                    |       |                  |
| 313313DR6      | 54966               | Federal Farm Credit Discount |                    | 08/18/2020       | 5,000,000.00  | 4,999,611.10 | 4,996,283.33 | 0.120          | AA  | 0.122              | 56 C  | 03/29/2021       |
| 313313DJ4      | 54972               | Federal Farm Credit Discount |                    | 08/27/2020       | 3,000,000.00  | 2,999,795.82 | 2,997,930.00 | 0.120          | AA  | 0.123              | 49 C  | 03/22/2021       |
| 313313CP1      | 54984               | Federal Farm Credit Discount |                    | 09/02/2020       | 5,000,000.00  | 4,999,791.65 | 4,997,219.44 | 0.110          | AA  | 0.110              | 30 C  | 03/03/2021       |
| 313313CP1      | 54985               | Federal Farm Credit Discount |                    | 09/02/2020       | 5,000,000.00  | 4,999,791.65 | 4,997,219.45 | 0.110          | AA  | 0.110              | 30 C  | 03/03/2021       |
| 313313DY1      | 54991               | Federal Farm Credit Discount |                    | 09/14/2020       | 5,000,000.00  | 4,999,387.50 | 4,996,616.67 | 0.120          | AA  | 0.121              | 63 C  | 04/05/2021       |
| 313313BU1      | 54995               | Federal Farm Credit Discount |                    | 09/16/2020       | 3,000,000.00  | 2,999,963.34 | 2,998,510.00 | 0.120          | AA  | 0.120              | 11 C  | 02/12/2021       |
| 313313BU1      | 54996               | Federal Farm Credit Discount |                    | 09/16/2020       | 2,000,000.00  | 1,999,975.56 | 1,999,006.67 | 0.120          | AA  | 0.120              | 11 C  | 02/12/2021       |
| 313313DZ8      | 54997               | Federal Farm Credit Discount |                    | 09/16/2020       | 2,000,000.00  | 1,999,751.12 | 1,998,541.11 | 0.130          | AA  | 0.131              | 64 C  | 04/06/2021       |
| 313313DJ4      | 55004               | Federal Farm Credit Discount |                    | 09/22/2020       | 4,000,000.00  | 3,999,727.76 | 3,997,787.78 | 0.110          | AA  | 0.110              | 49 C  | 03/22/2021       |
| 313313DJ4      | 55005               | Federal Farm Credit Discount |                    | 09/22/2020       | 3,000,000.00  | 2,999,795.82 | 2,998,340.83 | 0.110          | AA  | 0.110              | 49 C  | 03/22/2021       |
| 313313EC8      | 55012               | Federal Farm Credit Discount |                    | 09/25/2020       | 3,000,000.00  | 2,999,609.16 | 2,998,366.67 | 0.100          | AA  | 0.101              | 67 C  | 04/09/2021       |
| 313313DF2      | 55015               | Federal Farm Credit Discount |                    | 09/30/2020       | 3,000,000.00  | 2,999,808.33 | 2,998,583.33 | 0.100          | AA  | 0.100              | 46 C  | 03/19/2021       |
| 313313DN5      | 55016               | Federal Farm Credit Discount |                    | 09/30/2020       | 3,000,000.00  | 2,999,779.17 | 2,998,525.00 | 0.100          | AA  | 0.100              | 53 C  | 03/26/2021       |
| 313313FD5      | 55019               | Federal Farm Credit Discount |                    | 10/01/2020       | 5,000,000.00  | 4,999,105.55 | 4,996,715.28 | 0.110          | AA  | 0.111              | 92 C  | 05/04/2021       |
| 313313FD5      | 55020               | Federal Farm Credit Discount |                    | 10/01/2020       | 5,000,000.00  | 4,999,105.55 | 4,996,715.28 | 0.110          | AA  | 0.111              | 92 C  | 05/04/2021       |
| 313313EH7      | 55025               | Federal Farm Credit Discount |                    | 10/07/2020       | 5,000,000.00  | 4,999,300.00 | 4,997,112.50 | 0.110          | AA  | 0.111              | 72 (  | 04/14/2021       |
| 313313EH7      | 55026               | Federal Farm Credit Discount |                    | 10/07/2020       | 5,000,000.00  | 4,999,300.00 | 4,997,112.50 | 0.110          | AA  | 0.111              | 72 (  | 04/14/2021       |
| 313313JD1      | 55027               | Federal Farm Credit Discount |                    | 10/08/2020       | 5,000,000.00  | 4,998,177.80 | 4,995,333.33 | 0.120          | AA  | 0.122              | 164 C | 07/15/2021       |
| 313313JD1      | 55028               | Federal Farm Credit Discount |                    | 10/08/2020       | 5,000,000.00  | 4,998,177.80 | 4,995,333.33 | 0.120          | AA  | 0.122              | 164 C | 07/15/2021       |
| 313313EK0      | 55030               | Federal Farm Credit Discount |                    | 10/14/2020       | 5,000,000.00  | 4,999,280.55 | 4,997,188.89 | 0.110          | AA  | 0.111              | 74 C  | 04/16/2021       |
| 313313EK0      | 55031               | Federal Farm Credit Discount |                    | 10/14/2020       | 5,000,000.00  | 4,999,280.55 | 4,997,188.89 | 0.110          | AA  | 0.111              | 74 C  | 04/16/2021       |
| 313313EK0      | 55032               | Federal Farm Credit Discount |                    | 10/14/2020       | 5,000,000.00  | 4,999,280.55 | 4,997,188.89 | 0.110          | AA  | 0.111              | 74 C  | 04/16/2021       |
| 313313MF2      | 55033               | Federal Farm Credit Discount |                    | 10/14/2020       | 5,000,000.00  | 4,997,355.55 | 4,993,233.33 | 0.140          | AA  | 0.142              | 238 C | 09/27/2021       |
| 313313KG2      | 55034               | Federal Farm Credit Discount |                    | 10/16/2020       | 5,000,000.00  | 4,997,877.80 | 4,994,601.39 | 0.130          | AA  | 0.132              | 191 C | 08/11/2021       |
| 313313NL8      | 55046               | Federal Farm Credit Discount |                    | 10/27/2020       | 3,000,000.00  | 2,997,997.50 | 2,996,056.67 | 0.130          | AA  | 0.132              | 267 1 | 10/26/2021       |
| 313313EV6      | 55048               | Federal Farm Credit Discount |                    | 10/28/2020       | 5,000,000.00  | 4,999,183.35 | 4,997,250.00 | 0.110          | AA  | 0.110              | 84 C  | 04/26/2021       |
| 313313EV6      | 55049               | Federal Farm Credit Discount |                    | 10/28/2020       | 5,000,000.00  | 4,999,183.35 | 4,997,250.00 | 0.110          | AA  | 0.110              | 84 C  | 04/26/2021       |
| 313313NL8      | 55051               | Federal Farm Credit Discount |                    | 11/02/2020       | 5,000,000.00  | 4,996,662.50 | 4,993,536.11 | 0.130          | AA  | 0.132              | 267 1 | 10/26/2021       |
| 313313NL8      | 55052               | Federal Farm Credit Discount |                    | 11/02/2020       | 5,000,000.00  | 4,996,662.50 | 4,993,536.11 | 0.130          | AA  | 0.132              | 267 1 | 10/26/2021       |
| 313313NK0      | 55065               | Federal Farm Credit Discount |                    | 11/23/2020       | 5,000,000.00  | 4,996,675.00 | 4,994,866.67 | 0.110          | AA  | 0.112              | 266 1 | 10/25/2021       |
| 313313FP8      | 55066               | Federal Farm Credit Discount |                    | 11/23/2020       | 10,000,000.00 | 9,998,016.70 | 9,996,177.78 | 0.080          | AA  | 0.080              | 102 C | 05/14/2021       |
| 313313NM6      | 55079               | Federal Farm Credit Discount |                    | 12/03/2020       | 5,000,000.00  | 4,996,650.00 | 4,995,444.44 | 0.100          | AA  | 0.101              | 268 1 | 10/27/2021       |
| 313313NM6      | 55080               | Federal Farm Credit Discount |                    | 12/03/2020       | 5,000,000.00  | 4,996,650.00 | 4,995,444.44 | 0.100          | AA  | 0.101              | 268 1 | 10/27/2021       |
| 313313NM6      | 55081               | Federal Farm Credit Discount |                    | 12/03/2020       | 3,000,000.00  | 2,997,990.00 | 2,997,266.67 | 0.100          | AA  | 0.101              | 268 1 | 10/27/2021       |
| 313313GH5      | 55086               | Federal Farm Credit Discount |                    | 12/08/2020       | 5,000,000.00  | 4,998,666.65 | 4,997,812.50 | 0.090          | AA  | 0.090              | 120 0 | 06/01/2021       |
|                |                     |                              |                    |                  |               |              |              |                |     |                    |       |                  |

Portfolio POOL

AP PM (PRF\_PM2) 7.3.0

| CUSIP          | Investment #        | lssuer                       | Average<br>Balance | Purchase<br>Date | Par Value     | Market Value | Book Value   | Stated<br>Rate | S&P | YTM Days to<br>360 Maturity |              |
|----------------|---------------------|------------------------------|--------------------|------------------|---------------|--------------|--------------|----------------|-----|-----------------------------|--------------|
| Federal Agency | y Issues - Discount |                              |                    |                  |               |              |              |                |     |                             |              |
| 313313GH5      | 55087               | Federal Farm Credit Discount |                    | 12/08/2020       | 5,000,000.00  | 4,998,666.65 | 4,997,812.50 | 0.090          | AA  | 0.090 120                   | 06/01/2021   |
| 313313GH5      | 55088               | Federal Farm Credit Discount |                    | 12/08/2020       | 5,000,000.00  | 4,998,666.65 | 4,997,812.50 | 0.090          | AA  | 0.090 120                   | 06/01/2021   |
| 313313PL6      | 55089               | Federal Farm Credit Discount |                    | 12/08/2020       | 5,000,000.00  | 4,996,362.50 | 4,994,713.89 | 0.110          | AA  | 0.112 291                   | 11/19/2021   |
| 313313GQ5      | 55099               | Federal Farm Credit Discount |                    | 12/15/2020       | 5,000,000.00  | 4,998,588.90 | 4,998,055.56 | 0.080          | AA  | 0.080 127                   | 06/08/2021   |
| 313313GQ5      | 55100               | Federal Farm Credit Discount |                    | 12/15/2020       | 5,000,000.00  | 4,998,588.90 | 4,998,055.56 | 0.080          | AA  | 0.080 127                   | 06/08/2021   |
| 313313GX0      | 55101               | Federal Farm Credit Discount |                    | 12/15/2020       | 5,000,000.00  | 4,998,511.10 | 4,997,977.78 | 0.080          | AA  | 0.080 134                   | 06/15/2021   |
| 313313GX0      | 55102               | Federal Farm Credit Discount |                    | 12/15/2020       | 5,000,000.00  | 4,998,511.10 | 4,997,977.78 | 0.080          | AA  | 0.080 134                   | 06/15/2021   |
| 313313HX9      | 55103               | Federal Farm Credit Discount |                    | 12/16/2020       | 5,000,000.00  | 4,998,244.45 | 4,997,437.50 | 0.090          | AA  | 0.091 158                   | 3 07/09/2021 |
| 313313HX9      | 55104               | Federal Farm Credit Discount |                    | 12/16/2020       | 2,000,000.00  | 1,999,297.78 | 1,998,975.00 | 0.090          | AA  | 0.091 158                   | 3 07/09/2021 |
| 313313MQ8      | 55105               | Federal Farm Credit Discount |                    | 12/16/2020       | 5,000,000.00  | 4,996,912.50 | 4,995,916.67 | 0.100          | AA  | 0.101 247                   | 7 10/06/2021 |
| 313313CH9      | 55110               | Federal Farm Credit Discount |                    | 12/17/2020       | 2,000,000.00  | 1,999,946.66 | 1,999,688.89 | 0.080          | AA  | 0.080 24                    | 02/25/2021   |
| 313313JY5      | 55119               | Federal Farm Credit Discount |                    | 12/18/2020       | 5,000,000.00  | 4,997,966.65 | 4,996,833.33 | 0.100          | AA  | 0.101 183                   | 3 08/03/2021 |
| 313313JY5      | 55120               | Federal Farm Credit Discount |                    | 12/18/2020       | 5,000,000.00  | 4,997,966.65 | 4,996,833.33 | 0.100          | AA  | 0.101 183                   | 3 08/03/2021 |
| 313313LV8      | 55121               | Federal Farm Credit Discount |                    | 12/21/2020       | 5,000,000.00  | 4,997,466.65 | 4,996,250.00 | 0.100          | AA  | 0.101 228                   | 3 09/17/2021 |
| 313313MJ4      | 55122               | Federal Farm Credit Discount |                    | 12/21/2020       | 5,000,000.00  | 4,997,322.20 | 4,996,069.44 | 0.100          | AA  | 0.101 241                   | 09/30/2021   |
| 313313NF1      | 55123               | Federal Farm Credit Discount |                    | 12/21/2020       | 2,000,000.00  | 1,998,690.00 | 1,998,311.12 | 0.100          | AA  | 0.101 262                   | 2 10/21/2021 |
| 313313NV6      | 55124               | Federal Farm Credit Discount |                    | 12/21/2020       | 5,000,000.00  | 4,996,550.00 | 4,995,583.35 | 0.100          | AA  | 0.101 276                   | 6 11/04/2021 |
| 313313HD3      | 55125               | Federal Farm Credit Discount |                    | 12/22/2020       | 3,000,000.00  | 2,999,066.67 | 2,998,642.50 | 0.090          | AA  | 0.090 140                   | 06/21/2021   |
| 313313HD3      | 55126               | Federal Farm Credit Discount |                    | 12/22/2020       | 3,000,000.00  | 2,999,066.67 | 2,998,642.50 | 0.090          | AA  | 0.090 140                   | 06/21/2021   |
| 313313HU5      | 55129               | Federal Farm Credit Discount |                    | 12/29/2020       | 5,000,000.00  | 4,998,277.80 | 4,997,637.50 | 0.090          | AA  | 0.091 155                   | 5 07/06/2021 |
| 313313HU5      | 55130               | Federal Farm Credit Discount |                    | 12/29/2020       | 5,000,000.00  | 4,998,277.80 | 4,997,637.50 | 0.090          | AA  | 0.091 155                   | 5 07/06/2021 |
| 313313NN4      | 55131               | Federal Farm Credit Discount |                    | 12/29/2020       | 5,000,000.00  | 4,996,637.50 | 4,995,370.83 | 0.110          | AA  | 0.112 269                   | 9 10/28/2021 |
| 313313NN4      | 55132               | Federal Farm Credit Discount |                    | 12/29/2020       | 5,000,000.00  | 4,996,637.50 | 4,995,370.83 | 0.110          | AA  | 0.112 269                   | 9 10/28/2021 |
| 313313JL3      | 55133               | Federal Farm Credit Discount |                    | 12/30/2020       | 5,000,000.00  | 4,998,100.00 | 4,997,450.00 | 0.090          | AA  | 0.091 171                   | 07/22/2021   |
| 313313KQ0      | 55134               | Federal Farm Credit Discount |                    | 12/30/2020       | 3,000,000.00  | 2,998,673.34 | 2,998,066.67 | 0.100          | AA  | 0.101 199                   | 08/19/2021   |
| 313313NP9      | 55135               | Federal Farm Credit Discount |                    | 01/06/2021       | 5,000,000.00  | 4,996,625.00 | 4,995,888.89 | 0.100          | AA  | 0.101 270                   | 0 10/29/2021 |
| 313313PW2      | 55136               | Federal Farm Credit Discount |                    | 01/07/2021       | 5,000,000.00  | 4,996,237.50 | 4,995,472.22 | 0.100          | AA  | 0.101 301                   | 11/29/2021   |
| 313313PW2      | 55137               | Federal Farm Credit Discount |                    | 01/07/2021       | 5,000,000.00  | 4,996,237.50 | 4,995,472.22 | 0.100          | AA  | 0.101 301                   | 11/29/2021   |
| 313313MA3      | 55138               | Federal Farm Credit Discount |                    | 01/12/2021       | 10,000,000.00 | 9,994,822.20 | 9,993,675.00 | 0.090          | AA  | 0.091 233                   | 3 09/22/2021 |
| 313313MA3      | 55139               | Federal Farm Credit Discount |                    | 01/12/2021       | 5,000,000.00  | 4,997,411.10 | 4,996,837.50 | 0.090          | AA  | 0.091 233                   | 3 09/22/2021 |
| 313313MA3      | 55140               | Federal Farm Credit Discount |                    | 01/12/2021       | 5,000,000.00  | 4,997,411.10 | 4,996,837.50 | 0.090          | AA  | 0.091 233                   | 3 09/22/2021 |
| 313313LC0      | 55141               | Federal Farm Credit Discount |                    | 01/13/2021       | 5,000,000.00  | 4,997,655.55 | 4,997,125.00 | 0.090          | AA  | 0.091 211                   | 08/31/2021   |
| 313313LC0      | 55142               | Federal Farm Credit Discount |                    | 01/13/2021       | 5,000,000.00  | 4,997,655.55 | 4,997,125.00 | 0.090          | AA  | 0.091 211                   | 08/31/2021   |
| 313313PJ1      | 55143               | Federal Farm Credit Discount |                    | 01/13/2021       | 5,000,000.00  | 4,996,387.50 | 4,996,150.00 | 0.090          | AA  |                             | 9 11/17/2021 |
| 313313MY1      | 55145               | Federal Farm Credit Discount |                    | 01/15/2021       | 5,000,000.00  | 4,996,812.50 | 4,996,222.22 | 0.100          | AA  | 0.101 255                   | 5 10/14/2021 |
|                |                     |                              |                    |                  |               |              |              |                |     |                             |              |

Portfolio POOL

Page 5

AP PM (PRF\_PM2) 7.3.0

| CUSIP          | Investment #        | Issuer                       | Average<br>Balance | Purchase<br>Date | Par Value     | Market Value | Book Value   | Stated<br>Rate | S&P | YTM Day<br>360 Matu |               |
|----------------|---------------------|------------------------------|--------------------|------------------|---------------|--------------|--------------|----------------|-----|---------------------|---------------|
| Federal Agency | y Issues - Discount |                              |                    |                  |               |              |              |                |     |                     |               |
| 313313MY1      | 55146               | Federal Farm Credit Discount |                    | 01/15/2021       | 5,000,000.00  | 4,996,812.50 | 4,996,222.22 | 0.100          | AA  | 0.101               | 255 10/14/202 |
| 313313MY1      | 55147               | Federal Farm Credit Discount |                    | 01/15/2021       | 5,000,000.00  | 4,996,812.50 | 4,996,222.22 | 0.100          | AA  | 0.101               | 255 10/14/202 |
| 313313LK2      | 55148               | Federal Farm Credit Discount |                    | 01/19/2021       | 5,000,000.00  | 4,997,577.80 | 4,996,791.67 | 0.100          | AA  | 0.101               | 218 09/07/202 |
| 313313LK2      | 55149               | Federal Farm Credit Discount |                    | 01/19/2021       | 5,000,000.00  | 4,997,577.80 | 4,996,791.67 | 0.100          | AA  | 0.101               | 218 09/07/202 |
| 313313MB1      | 55150               | Federal Farm Credit Discount |                    | 01/19/2021       | 5,000,000.00  | 4,997,400.00 | 4,996,569.44 | 0.100          | AA  | 0.101               | 234 09/23/202 |
| 313313PH5      | 55161               | Federal Farm Credit Discount |                    | 01/28/2021       | 3,000,000.00  | 2,997,840.00 | 2,998,053.33 | 0.080          | AA  | 0.081               | 288 11/16/202 |
| 313313PH5      | 55162               | Federal Farm Credit Discount |                    | 01/28/2021       | 3,000,000.00  | 2,997,840.00 | 2,998,053.33 | 0.080          | AA  | 0.081               | 288 11/16/202 |
| 313385BM7      | 54681               | Federal Home Loan Discount   |                    | 02/11/2020       | 3,000,000.00  | 2,999,986.68 | 2,955,300.00 | 1.490          | AA  | 1.532               | 4 02/05/202   |
| 313385BM7      | 54682               | Federal Home Loan Discount   |                    | 02/11/2020       | 3,000,000.00  | 2,999,986.68 | 2,955,300.00 | 1.490          | AA  | 1.532               | 4 02/05/202   |
| 313385FU5      | 54836               | Federal Home Loan Discount   |                    | 05/20/2020       | 3,000,000.00  | 2,999,375.82 | 2,994,995.00 | 0.165          | AA  | 0.168               | 107 05/19/202 |
| 313385FC5      | 54841               | Federal Home Loan Discount   |                    | 05/27/2020       | 3,000,000.00  | 2,999,469.18 | 2,994,742.92 | 0.185          | AA  | 0.188               | 91 05/03/202  |
| 313385GB6      | 54842               | Federal Home Loan Discount   |                    | 05/26/2020       | 3,000,000.00  | 2,999,334.99 | 2,994,372.92 | 0.185          | AA  | 0.188               | 114 05/26/202 |
| 313385GT7      | 54875               | Federal Home Loan Discount   |                    | 06/12/2020       | 3,000,000.00  | 2,999,133.33 | 2,994,236.67 | 0.190          | AA  | 0.193               | 130 06/11/202 |
| 313385DC7      | 54882               | Federal Home Loan Discount   |                    | 06/17/2020       | 3,000,000.00  | 2,999,820.84 | 2,995,693.33 | 0.190          | AA  | 0.193               | 43 03/16/202  |
| 313385DK9      | 54920               | Federal Home Loan Discount   |                    | 07/09/2020       | 5,000,000.00  | 4,999,652.80 | 4,994,645.83 | 0.150          | AA  | 0.153               | 50 03/23/202  |
| 313385BM7      | 54947               | Federal Home Loan Discount   |                    | 08/07/2020       | 3,000,000.00  | 2,999,986.68 | 2,998,331.67 | 0.110          | AA  | 0.110               | 4 02/05/202   |
| 313385BU9      | 54961               | Federal Home Loan Discount   |                    | 08/17/2020       | 5,000,000.00  | 4,999,938.90 | 4,997,265.28 | 0.110          | AA  | 0.110               | 11 02/12/202  |
| 313385CG9      | 54969               | Federal Home Loan Discount   |                    | 08/26/2020       | 10,000,000.00 | 9,999,744.40 | 9,993,983.89 | 0.119          | AA  | 0.119               | 23 02/24/202  |
| 313385CW4      | 54970               | Federal Home Loan Discount   |                    | 08/26/2020       | 5,000,000.00  | 4,999,743.05 | 4,997,005.56 | 0.110          | AA  | 0.112               | 37 03/10/202  |
| 313385BQ8      | 54980               | Federal Home Loan Discount   |                    | 08/20/2020       | 3,000,000.00  | 2,999,976.66 | 2,998,423.33 | 0.110          | AA  | 0.110               | 7 02/08/202   |
| 313385BQ8      | 54981               | Federal Home Loan Discount   |                    | 08/20/2020       | 3,000,000.00  | 2,999,976.66 | 2,998,423.33 | 0.110          | AA  | 0.110               | 7 02/08/202   |
| 313385CJ3      | 54982               | Federal Home Loan Discount   |                    | 08/20/2020       | 10,000,000.00 | 9,999,722.20 | 9,994,194.44 | 0.110          | AA  | 0.112               | 25 02/26/202  |
| 313385CR5      | 54990               | Federal Home Loan Discount   |                    | 09/11/2020       | 5,000,000.00  | 4,999,777.80 | 4,997,204.86 | 0.115          | AA  | 0.115               | 32 03/05/202  |
| 313385DT0      | 55021               | Federal Home Loan Discount   |                    | 10/01/2020       | 9,000,000.00  | 8,999,274.96 | 8,995,474.98 | 0.100          | AA  | 0.100               | 58 03/31/202  |
| 313385DY9      | 55022               | Federal Home Loan Discount   |                    | 10/05/2020       | 5,000,000.00  | 4,999,387.50 | 4,997,472.22 | 0.100          | AA  | 0.100               | 63 04/05/202  |
| 313385EA0      | 55024               | Federal Home Loan Discount   |                    | 10/07/2020       | 5,000,000.00  | 4,999,368.05 | 4,997,219.44 | 0.110          | AA  | 0.110               | 65 04/07/202  |
| 313385EH5      | 55029               | Federal Home Loan Discount   |                    | 10/14/2020       | 3,000,000.00  | 2,999,580.00 | 2,998,316.50 | 0.111          | AA  | 0.111               | 72 04/14/202  |
| 313385EK8      | 55035               | Federal Home Loan Discount   |                    | 10/16/2020       | 10,000,000.00 | 9,998,561.10 | 9,994,236.67 | 0.114          | AA  | 0.114               | 74 04/16/202  |
| 313385GB6      | 55040               | Federal Home Loan Discount   |                    | 10/21/2020       | 5,000,000.00  | 4,998,891.65 | 4,996,986.11 | 0.100          | AA  | 0.101               | 114 05/26/202 |
| 313385EQ5      | 55041               | Federal Home Loan Discount   |                    | 10/21/2020       | 5,000,000.00  | 4,999,231.95 | 4,997,194.17 | 0.111          | AA  | 0.111               | 79 04/21/202  |
| 313385GD2      | 55042               | Federal Home Loan Discount   |                    | 10/21/2020       | 5,000,000.00  | 4,998,872.20 | 4,996,806.25 | 0.105          | AA  | 0.106               | 116 05/28/202 |
| 313385BM7      | 55047               | Federal Home Loan Discount   |                    | 10/28/2020       | 5,000,000.00  | 4,999,977.80 | 4,998,750.00 | 0.090          | AA  | 0.090               | 4 02/05/202   |
| 313385BK1      | 55055               | Federal Home Loan Discount   |                    | 11/04/2020       | 10,000,000.00 | 9,999,977.80 | 9,997,725.00 | 0.090          | AA  | 0.090               | 2 02/03/202   |
| 313385GB6      | 55056               | Federal Home Loan Discount   |                    | 11/09/2020       | 5,000,000.00  | 4,998,891.65 | 4,997,250.00 | 0.100          | AA  | 0.101               | 114 05/26/202 |
| 313385FZ4      | 55057               | Federal Home Loan Discount   |                    | 11/09/2020       | 3,000,000.00  | 2,999,346.66 | 2,998,366.67 | 0.100          | AA  | 0.101               | 112 05/24/202 |
|                |                     |                              |                    |                  |               |              |              |                |     |                     |               |

Portfolio POOL

AP PM (PRF\_PM2) 7.3.0

| CUSIP            | Investment      | # Issuer               | Average<br>Balance | Purchase<br>Date | Par Value      | Market Value   | Book Value     | Stated<br>Rate | S&P | YTM D<br>360 Ma | •   | Maturity<br>Date |
|------------------|-----------------|------------------------|--------------------|------------------|----------------|----------------|----------------|----------------|-----|-----------------|-----|------------------|
| Federal Agency I | lssues - Discoι | unt                    |                    |                  |                |                |                |                |     |                 |     |                  |
| 313385FU5        | 55061           | Federal Home Loan D    | scount             | 11/18/2020       | 10,000,000.00  | 9,997,919.40   | 9,994,995.00   | 0.099          | AA  | 0.099           | 107 | 05/19/2021       |
| 313385BZ8        | 55062           | Federal Home Loan D    | scount             | 11/18/2020       | 10,000,000.00  | 9,999,822.20   | 9,997,876.67   | 0.084          | AA  | 0.084           | 16  | 02/17/2021       |
| 313385FU5        | 55063           | Federal Home Loan D    | scount             | 11/23/2020       | 5,000,000.00   | 4,998,959.70   | 4,998,033.33   | 0.080          | AA  | 0.080           | 107 | 05/19/2021       |
| 313385FW1        | 55064           | Federal Home Loan D    | scount             | 11/23/2020       | 10,000,000.00  | 9,997,880.60   | 9,996,022.22   | 0.080          | AA  | 0.080           | 109 | 05/21/2021       |
| 313385FW1        | 55067           | Federal Home Loan D    | scount             | 11/23/2020       | 5,000,000.00   | 4,998,940.30   | 4,997,837.08   | 0.087          | AA  | 0.087           | 109 | 05/21/2021       |
| 313385CG9        | 55070           | Federal Home Loan D    | scount             | 11/25/2020       | 3,000,000.00   | 2,999,923.32   | 2,999,355.42   | 0.085          | AA  | 0.085           | 23  | 02/24/2021       |
| 313385GB6        | 55071           | Federal Home Loan D    | scount             | 11/25/2020       | 3,000,000.00   | 2,999,334.99   | 2,998,635.00   | 0.090          | AA  | 0.090           | 114 | 05/26/2021       |
| 313385GB6        | 55072           | Federal Home Loan D    | scount             | 11/25/2020       | 3,000,000.00   | 2,999,334.99   | 2,998,635.00   | 0.090          | AA  | 0.090           | 114 | 05/26/2021       |
| 313385BH8        | 55075           | Federal Home Loan D    | scount             | 11/25/2020       | 10,000,000.00  | 10,000,000.00  | 9,998,677.78   | 0.070          | AA  | 0.070           | 0   | 02/01/2021       |
| 313385GJ9        | 55082           | Federal Home Loan D    | scount             | 12/02/2020       | 6,000,000.00   | 5,998,386.66   | 5,997,270.00   | 0.090          | AA  | 0.090           | 121 | 06/02/2021       |
| 313385GL4        | 55084           | Federal Home Loan D    | scount             | 12/07/2020       | 5,000,000.00   | 4,998,633.35   | 4,997,886.81   | 0.085          | AA  | 0.085           | 123 | 06/04/2021       |
| 313385GL4        | 55085           | Federal Home Loan D    | scount             | 12/07/2020       | 5,000,000.00   | 4,998,633.35   | 4,997,886.81   | 0.085          | AA  | 0.085           | 123 | 06/04/2021       |
| 313385GR1        | 55090           | Federal Home Loan D    | scount             | 12/09/2020       | 10,000,000.00  | 9,997,155.60   | 9,995,450.00   | 0.090          | AA  | 0.090           | 128 | 06/09/2021       |
| 313385GR1        | 55091           | Federal Home Loan D    | scount             | 12/09/2020       | 10,000,000.00  | 9,997,155.60   | 9,995,450.00   | 0.090          | AA  | 0.090           | 128 | 06/09/2021       |
| 313385HP4        | 55092           | Federal Home Loan D    | scount             | 12/10/2020       | 10,000,000.00  | 9,996,666.70   | 9,994,925.00   | 0.090          | AA  | 0.091           | 150 | 07/01/2021       |
| 313385HP4        | 55093           | Federal Home Loan D    | scount             | 12/10/2020       | 5,000,000.00   | 4,998,333.35   | 4,997,462.50   | 0.090          | AA  | 0.091           | 150 | 07/01/2021       |
| 313385HP4        | 55094           | Federal Home Loan D    | scount             | 12/10/2020       | 5,000,000.00   | 4,998,333.35   | 4,997,462.50   | 0.090          | AA  | 0.091           | 150 | 07/01/2021       |
| 313385HP4        | 55095           | Federal Home Loan D    | scount             | 12/10/2020       | 5,000,000.00   | 4,998,333.35   | 4,997,462.50   | 0.090          | AA  | 0.091           | 150 | 07/01/2021       |
| 313385BL9        | 55097           | Federal Home Loan D    | scount             | 12/14/2020       | 10,000,000.00  | 9,999,966.70   | 9,998,988.89   | 0.070          | AA  | 0.070           | 3   | 02/04/2021       |
| 313385DD5        | 55107           | Federal Home Loan D    | scount             | 12/16/2020       | 10,000,000.00  | 9,999,388.90   | 9,998,003.06   | 0.079          | AA  | 0.079           | 44  | 03/17/2021       |
| 313385GY6        | 55108           | Federal Home Loan D    | scount             | 12/16/2020       | 10,000,000.00  | 9,997,000.00   | 9,995,702.78   | 0.085          | AA  | 0.085           | 135 | 06/16/2021       |
| 313385DU7        | 55113           | Federal Home Loan D    | scount             | 12/18/2020       | 10,000,000.00  | 9,998,852.80   | 9,997,688.89   | 0.080          | AA  | 0.080           | 59  | 04/01/2021       |
| 313385DU7        | 55114           | Federal Home Loan D    | scount             | 12/18/2020       | 5,000,000.00   | 4,999,426.40   | 4,998,844.44   | 0.080          | AA  | 0.080           | 59  | 04/01/2021       |
| 313385HA7        | 55117           | Federal Home Loan D    | scount             | 12/18/2020       | 10,000,000.00  | 9,996,955.60   | 9,995,450.00   | 0.090          | AA  | 0.090           | 137 | 06/18/2021       |
| 313385HA7        | 55118           | Federal Home Loan D    | scount             | 12/18/2020       | 10,000,000.00  | 9,996,955.60   | 9,995,450.00   | 0.090          | AA  | 0.090           | 137 | 06/18/2021       |
| 313385EH5        | 55144           | Federal Home Loan D    | scount             | 01/13/2021       | 10,000,000.00  | 9,998,600.00   | 9,997,851.30   | 0.085          | AA  | 0.085           | 72  | 04/14/2021       |
| 313385JM9        | 55153           | Federal Home Loan D    | scount             | 01/22/2021       | 5,000,000.00   | 4,998,088.90   | 4,997,977.78   | 0.080          | AA  | 0.080           | 172 | 07/23/2021       |
| 313385JM9        | 55154           | Federal Home Loan D    | scount             | 01/22/2021       | 5,000,000.00   | 4,998,088.90   | 4,997,977.78   | 0.080          | AA  | 0.080           | 172 | 07/23/2021       |
| 313385EX0        | 55157           | Federal Home Loan D    | scount             | 01/27/2021       | 10,000,000.00  | 9,998,327.80   | 9,998,104.17   | 0.075          | AA  | 0.075           | 86  | 04/28/2021       |
| 313385JS6        | 55158           | Federal Home Loan D    | scount             | 01/27/2021       | 10,000,000.00  | 9,996,066.70   | 9,995,803.89   | 0.083          | AA  | 0.083           | 177 | 07/28/2021       |
|                  | S               | Subtotal and Average   | 777,082,403.93     |                  | 783,000,000.00 | 782,792,554.71 | 782,427,727.54 |                |     | 0.115           | 121 |                  |
| Money Market     |                 |                        |                    |                  |                |                |                |                |     |                 |     |                  |
| SYS52411         | 52411           | Fidelity Inst Governme | nt                 |                  | 90,000,000.00  | 90,000,000.00  | 90,000,000.00  | 0.010          | AAA | 0.010           | 1   |                  |
| SYS52471         | 52471           | Morgan Stanley Inst G  | overnment          |                  | 80,000,000.00  | 80,000,000.00  | 80,000,000.00  | 0.030          | AAA | 0.030           | 1   |                  |

Portfolio POOL

Page 7

AP PM (PRF\_PM2) 7.3.0

| CUSIP           | Investmen     | t# Issuer            | Average<br>Balance | Purchase<br>Date | Par Value        | Market Value     | Book Value       | Stated<br>Rate | S&P |       | Days to<br>/aturity | Maturity<br>Date |
|-----------------|---------------|----------------------|--------------------|------------------|------------------|------------------|------------------|----------------|-----|-------|---------------------|------------------|
|                 |               | Subtotal and Average | 194,064,516.13     |                  | 170,000,000.00   | 170,000,000.00   | 170,000,000.00   |                |     | 0.019 | 1                   |                  |
| Local Agency Ir | nvestment Fun | ds                   |                    |                  |                  |                  |                  |                |     |       |                     |                  |
| SYS43           | 43            | Local Agency Investn | nent Fund          |                  | 75,000,000.00    | 75,170,348.85    | 75,000,000.00    | 0.458          |     | 0.452 | 1                   |                  |
|                 |               | Subtotal and Average | 75,000,000.00      | -                | 75,000,000.00    | 75,170,348.85    | 75,000,000.00    | -              |     | 0.452 | 1                   |                  |
| Negotiable CD's | 6             |                      |                    |                  |                  |                  |                  |                |     |       |                     |                  |
| 62478U6A9       | 54986         | MUFG Union Bank N    | A                  | 09/02/2020       | 5,000,000.00     | 5,000,040.00     | 5,000,000.00     | 0.170          | A-1 | 0.170 | 0                   | 02/01/2021       |
| 62478U6M3       | 55011         | MUFG Union Bank N    | A                  | 09/25/2020       | 3,000,000.00     | 3,000,138.00     | 3,000,000.00     | 0.150          | A-1 | 0.148 | 21                  | 02/22/2021       |
| 62478U7J9       | 55058         | MUFG Union Bank N    | A                  | 11/17/2020       | 5,000,000.00     | 5,000,535.00     | 5,000,000.00     | 0.170          | A-1 | 0.170 | 105                 | 05/17/2021       |
| 62478U7H3       | 55060         | MUFG Union Bank N    | A                  | 11/17/2020       | 5,000,000.00     | 5,000,255.00     | 5,000,000.00     | 0.160          | A-1 | 0.158 | 86                  | 04/28/2021       |
| 62478UA63       | 55096         | MUFG Union Bank N    | A                  | 12/11/2020       | 10,000,000.00    | 10,000,650.00    | 10,000,000.00    |                | A-1 | 0.150 | 122                 | 06/03/2021       |
| 62478UAA4       | 55098         | MUFG Union Bank N    | A                  | 12/15/2020       | 7,000,000.00     | 7,000,231.00     | 7,000,000.00     | 0.160          | A-1 | 0.160 | 169                 | 07/20/2021       |
| 62478UAF3       | 55127         | MUFG Union Bank N    | A                  | 12/23/2020       | 5,000,000.00     | 5,000,185.00     | 5,000,000.00     | 0.160          | A-1 | 0.160 | 168                 | 07/19/2021       |
| 62478UAG1       | 55128         | MUFG Union Bank N    | A                  | 12/28/2020       | 3,000,000.00     | 3,000,027.00     | 3,000,000.00     | 0.160          | A-1 | 0.160 | 175                 | 07/26/2021       |
| 62478UAR7       | 55151         | MUFG Union Bank N    | A                  | 01/21/2021       | 5,000,000.00     | 5,000,315.00     | 5,000,000.00     | 0.150          | A-1 | 0.150 | 140                 | 06/21/2021       |
| 62478UAS5       | 55152         | MUFG Union Bank N    | A                  | 01/21/2021       | 5,000,000.00     | 4,999,740.00     | 5,000,000.00     | 0.160          | A-1 | 0.160 | 203                 | 08/23/2021       |
| 62478UAV8       | 55155         | MUFG Union Bank N    | A                  | 01/26/2021       | 5,000,000.00     | 4,999,805.00     | 5,000,000.00     | 0.120          | A-1 | 0.120 | 112                 | 05/24/2021       |
|                 |               | Subtotal and Average | 55,741,935.48      |                  | 58,000,000.00    | 58,001,921.00    | 58,000,000.00    |                |     | 0.155 | 122                 |                  |
| Federal Agency  | Issues-Coupo  | on/Bullet            |                    |                  |                  |                  |                  |                |     |       |                     |                  |
| 3133EMGX4       | 55068         | FEDERAL FARM CR      | EDIT BANK          | 11/23/2020       | 3,000,000.00     | 2,999,500.38     | 2,994,811.17     | 0.125          | AA  | 0.218 | 660                 | 11/23/2022       |
| 3130AKDH6       | 55043         | FEDERAL HOME LO      | AN BANK            | 10/22/2020       | 5,000,000.00     | 5,000,634.45     | 4,994,308.76     | 0.125          | AA  | 0.189 | 627                 | 10/21/2022       |
| 3130AKDW3       | 55044         | FEDERAL HOME LO      | AN BANK            | 10/26/2020       | 5,000,000.00     | 5,000,599.90     | 5,000,000.00     | 0.130          | AA  | 0.128 | 298                 | 11/26/2021       |
| 3130AKEE2       | 55054         | FEDERAL HOME LO      | AN BANK            | 11/03/2020       | 5,000,000.00     | 5,000,017.95     | 4,999,999.33     | 0.100          | AA  | 0.101 | 2                   | 02/03/2021       |
| 3137EAFA2       | 55083         | FEDERAL HOME LO      | AN MTG CORP        | 12/04/2020       | 3,000,000.00     | 3,003,631.59     | 2,997,186.75     | 0.250          | AA  | 0.279 | 1,036               | 12/04/2023       |
|                 |               | Subtotal and Average | 20,986,022.27      | =                | 21,000,000.00    | 21,004,384.27    | 20,986,306.01    | -              |     | 0.170 | 463                 |                  |
|                 |               | Total and Average    | 1,393,471,686.56   |                  | 1,380,400,000.00 | 1,381,057,251.80 | 1,379,754,662.09 |                |     | 0.224 | 219                 |                  |

| CUSIP | Investment #   | Issuer          | Average<br>Balance | Purchase<br>Date   | Par Value        | Market Value     | Book Value       | Stated<br>Rate | S&P | YTM Day<br>360 Mat |     |
|-------|----------------|-----------------|--------------------|--------------------|------------------|------------------|------------------|----------------|-----|--------------------|-----|
|       | Ave            | Average Balance |                    | Accrued Interest a | t Purchase       | 309.44           | 309.44           |                |     |                    | 0   |
|       |                |                 |                    | Subtotal           |                  | 309.44           | 309.44           |                |     |                    |     |
|       | Total Cash and | Investments     | 1,393,471,686.56   |                    | 1,380,400,000.00 | 1,381,057,561.24 | 1,379,754,971.53 |                |     | 0.224              | 219 |



#### City Pool Portfolio Aging Report By Maturity Date As of February 1, 2021

|                                    |                             |           |                 |            | Maturity<br>Par Value | Percent<br>of Portfolio | Current<br>Book Value | Current<br>Market Value |
|------------------------------------|-----------------------------|-----------|-----------------|------------|-----------------------|-------------------------|-----------------------|-------------------------|
| Aging Interval: 0 days             | (02/01/2021 - 02/01/2021)   |           | 6 Maturities    | 0 Payments | 265,000,000.00        | 19.20%                  | 264,996,177.78        | 265,170,388.85          |
| Aging Interval: 1 - 30 days        | ( 02/02/2021 - 03/03/2021 ) |           | 24 Maturities   | 0 Payments | 117,000,000.00        | 8.48%                   | 116,866,171.70        | 116,998,155.09          |
| Aging Interval: 31 - 90 days       | (03/04/2021 - 05/02/2021)   |           | 47 Maturities   | 0 Payments | 232,000,000.00        | 16.81%                  | 231,873,780.98        | 232,004,132.54          |
| Aging Interval: 91 - 180 days      | (05/03/2021 - 07/31/2021)   |           | 68 Maturities   | 0 Payments | 360,000,000.00        | 26.08%                  | 359,835,749.72        | 359,993,732.91          |
| Aging Interval: 181 - 360 days     | ( 08/01/2021 - 01/27/2022 ) |           | 59 Maturities   | 0 Payments | 244,500,000.00        | 17.71%                  | 244,341,567.83        | 244,617,519.25          |
| Aging Interval: 361 - 1080 days    | ( 01/28/2022 - 01/17/2024 ) |           | 30 Maturities   | 0 Payments | 95,900,000.00         | 6.95%                   | 95,850,689.43         | 96,105,757.95           |
| Aging Interval: 1081 days and afte | er (01/18/2024 - )          |           | 22 Maturities   | 0 Payments | 66,000,000.00         | 4.78%                   | 65,990,524.65         | 66,167,565.21           |
|                                    |                             | Total for | 256 Investments | 0 Payments |                       | 100.00                  | 1,379,754,662.09      | 1,381,057,251.80        |



#### Successor Agency Pool Portfolio Management Portfolio Summary March 31, 2021

|                                  | Par                   | Market              | Book          | % of      |      | Days to  | YTM        | YTM        |
|----------------------------------|-----------------------|---------------------|---------------|-----------|------|----------|------------|------------|
| Investments                      | Value                 | Value               | Value         | Portfolio | Term | Maturity | 360 Equiv. | 365 Equiv. |
| Federal Agency Issues - Coupon   | 8,000,000.00          | 7,999,396.28        | 7,999,989.73  | 14.68     | 93   | 76       | 0.030      | 0.030      |
| Federal Agency Issues - Discount | 37,000,000.00         | 36,997,481.39       | 36,989,170.40 | 67.88     | 152  | 91       | 0.068      | 0.069      |
| Money Market                     | 9,500,000.00          | 9,500,000.00        | 9,500,000.00  | 17.43     | 1    | 1        | 0.010      | 0.010      |
| Investments                      | 54,500,000.00         | 54,496,877.67       | 54,489,160.13 | 100.00%   | 117  | 73       | 0.053      | 0.053      |
| Total Earnings                   | March 31 Month Ending | Fiscal Year To Date | e             |           |      |          |            |            |
| Current Year                     | 2,554.40              | 28,522.5            | 55            |           |      |          |            |            |
| Average Daily Balance            | 53,004,985.80         | 36,532,428.4        | 45            |           |      |          |            |            |
| Effective Rate of Return         | 0.06%                 | 0.1                 | 10%           |           |      |          |            |            |

Treasury Bureau, Finance Department

#### Reporting period 03/01/2021-03/31/2021

Portfolio SRAP

AP PM (PRF\_PM1) 7.3.0 Report Ver. 7.3.6.1

#### Successor Agency Pool Portfolio Management Portfolio Details - Investments March 31, 2021

| CUSIP          | Investment       | t# Issuer             | Average<br>Balance | Purchase<br>Date | Par Value     | Market Value  | Book Value    | Stated<br>Rate | S&P | YTM D<br>365 Ma | -     | Maturity<br>Date |
|----------------|------------------|-----------------------|--------------------|------------------|---------------|---------------|---------------|----------------|-----|-----------------|-------|------------------|
| Federal Agency | y Issues - Coup  | on                    |                    |                  |               |               |               |                |     |                 |       |                  |
| 3130ALKP8      | 51234            | FEDERAL HOME LO       | AN BANK            | 03/02/2021       | 3,000,000.00  | 2,999,796.93  | 2,999,994.79  | 0.045          | AA  | 0.046           | 67 (  | 06/07/2021       |
| 3130ALT95      | 51236            | FEDERAL HOME LO       | AN BANK            | 03/24/2021       | 5,000,000.00  | 4,999,599.35  | 4,999,994.94  | 0.020          | AA  | 0.020           | 82 (  | 06/22/2021       |
|                |                  | Subtotal and Average  | 4,193,540.96       | _                | 8,000,000.00  | 7,999,396.28  | 7,999,989.73  | _              |     | 0.030           | 76    |                  |
| Federal Agency | y Issues - Disco | ount                  |                    |                  |               |               |               |                |     |                 |       |                  |
| 313313FE3      | 51223            | Federal Farm Credit I | Bank Disco         | 01/11/2021       | 3,000,000.00  | 2,999,971.68  | 2,999,240.00  | 0.080          | AA  | 0.081           | 34 (  | 05/05/2021       |
| 313313HE1      | 51226            | Federal Farm Credit I | Bank Disco         | 01/19/2021       | 5,000,000.00  | 4,999,772.20  | 4,998,075.00  | 0.090          | AA  | 0.091           | 82 (  | 06/22/2021       |
| 313313KM9      | 51230            | Federal Farm Credit I | Bank Disco         | 02/08/2021       | 5,000,000.00  | 4,999,429.15  | 4,998,687.50  | 0.050          | AA  | 0.051           | 137 ( | 08/16/2021       |
| 313313KG2      | 51232            | Federal Farm Credit I | Bank Disco         | 02/22/2021       | 3,000,000.00  | 2,999,670.00  | 2,999,433.33  | 0.040          | AA  | 0.041           | 132 ( | 08/11/2021       |
| 313385EA0      | 51221            | Federal Home Loan E   | Bank Discoun       | 01/06/2021       | 3,000,000.00  | 3,000,000.00  | 2,999,393.33  | 0.080          | AA  | 0.081           | 6 (   | 04/07/2021       |
| 313385JE7      | 51225            | Federal Home Loan E   | Bank Discoun       | 01/15/2021       | 5,000,000.00  | 4,999,558.35  | 4,997,927.22  | 0.082          | AA  | 0.083           | 106 ( | 07/16/2021       |
| 313385JC1      | 51227            | Federal Home Loan E   | Bank Discoun       | 01/19/2021       | 5,000,000.00  | 4,999,566.65  | 4,998,044.44  | 0.080          | AA  | 0.081           | 104 ( | 07/14/2021       |
| 313385JS6      | 51229            | Federal Home Loan E   | Bank Discoun       | 01/27/2021       | 3,000,000.00  | 2,999,705.01  | 2,998,862.50  | 0.075          | AA  | 0.076           | 118 ( | 07/28/2021       |
| 313385GR1      | 51235            | Federal Home Loan E   | 3ank Discoun       | 03/10/2021       | 5,000,000.00  | 4,999,808.35  | 4,999,507.08  | 0.039          | AA  | 0.040           | 69 (  | 06/09/2021       |
|                |                  | Subtotal and Average  | 39,311,444.84      |                  | 37,000,000.00 | 36,997,481.39 | 36,989,170.40 |                |     | 0.069           | 91    |                  |
| Money Market   |                  |                       |                    |                  |               |               |               |                |     |                 |       |                  |
| SYS50914       | 50914            | Fidelity Inst Governm | ent                |                  | 9,500,000.00  | 9,500,000.00  | 9,500,000.00  | 0.010          | AAA | 0.010           | 1     |                  |
| SYS50800       | 50800            | Invesco               |                    | _                | 0.00          | 0.00          | 0.00          | 0.380          | AAA | 0.380           | 1     |                  |
|                |                  | Subtotal and Average  | 9,500,000.00       |                  | 9,500,000.00  | 9,500,000.00  | 9,500,000.00  | _              |     | 0.010           | 1     |                  |
|                |                  | Total and Average     | 53,004,985.80      |                  | 54,500,000.00 | 54,496,877.67 | 54,489,160.13 |                |     | 0.053           | 73    |                  |



#### Successor Agency Pool Aging Report By Maturity Date As of April 1, 2021

|                       |                |              |                |           |                |            | Maturity<br>Par Value | Percent<br>of Portfolio | Current<br>Book Value | Current<br>Market Value |
|-----------------------|----------------|--------------|----------------|-----------|----------------|------------|-----------------------|-------------------------|-----------------------|-------------------------|
| Aging Interval: 0 da  | ays            | ( 04/01/2021 | - 04/01/2021 ) |           | 2 Maturities   | 0 Payments | 9,500,000.00          | 17.43%                  | 9,500,000.00          | 9,500,000.00            |
| Aging Interval: 1 - 3 | 30 days        | ( 04/02/2021 | - 05/01/2021 ) |           | 1 Maturities   | 0 Payments | 3,000,000.00          | 5.50%                   | 2,999,393.33          | 3,000,000.00            |
| Aging Interval: 31 -  | 90 days        | ( 05/02/2021 | - 06/30/2021 ) |           | 5 Maturities   | 0 Payments | 21,000,000.00         | 38.53%                  | 20,996,811.81         | 20,998,948.51           |
| Aging Interval: 91 -  | 180 days       | ( 07/01/2021 | - 09/28/2021 ) |           | 5 Maturities   | 0 Payments | 21,000,000.00         | 38.53%                  | 20,992,954.99         | 20,997,929.16           |
| Aging Interval: 181 d | days and after | ( 09/29/2021 | - )            |           | 0 Maturities   | 0 Payments | 0.00                  | 0.00%                   | 0.00                  | 0.00                    |
|                       |                |              |                | Total for | 13 Investments | 0 Payments |                       | 100.00                  | 54,489,160.13         | 54,496,877.67           |



## Successor Agency Pool Portfolio Management Portfolio Summary February 28, 2021

| Investments                      | Par<br>Value             | Market<br>Value     | Book<br>Value | % of<br>Portfolio | Term | Days to<br>Maturity | YTM<br>360 Equiv. | YTM<br>365 Equiv. |
|----------------------------------|--------------------------|---------------------|---------------|-------------------|------|---------------------|-------------------|-------------------|
| Federal Agency Issues - Discount | 43,000,000.00            | 42,994,055.57       | 42,988,622.07 | 81.90             | 133  | 96                  | 0.071             | 0.071             |
| Money Market                     | 9,500,000.00             | 9,500,000.00        | 9,500,000.00  | 18.10             | 1    | 1                   | 0.010             | 0.010             |
| Investments                      | 52,500,000.00            | 52,494,055.57       | 52,488,622.07 | 100.00%           | 109  | 79                  | 0.060             | 0.060             |
| Total Earnings                   | February 28 Month Ending | Fiscal Year To Date | ł             |                   |      |                     |                   |                   |
| Current Year                     | 2,474.16                 | 25,968.1            | 5             |                   |      |                     |                   |                   |
| Average Daily Balance            | 56,596,311.40            | 34,430,991.0        | 9             |                   |      |                     |                   |                   |
| Effective Rate of Return         | 0.06%                    | 0.1                 | 1%            |                   |      |                     |                   |                   |

Treasury Bureau, Finance Department

#### Reporting period 02/01/2021-02/28/2021



#### Successor Agency Pool Portfolio Management Portfolio Details - Investments February 28, 2021

| CUSIP          | Investment       | # Issuer              | Average<br>Balance | Purchase<br>Date | Par Value     | Market Value  | Book Value    | Stated<br>Rate | S&P | YTM D<br>365 Ma | -   | Maturity<br>Date |
|----------------|------------------|-----------------------|--------------------|------------------|---------------|---------------|---------------|----------------|-----|-----------------|-----|------------------|
| Federal Agency | y Issues - Disco | unt                   |                    |                  |               |               |               |                |     |                 |     |                  |
| 313313FE3      | 51223            | Federal Farm Credit I | Bank Disco         | 01/11/2021       | 3,000,000.00  | 2,999,783.34  | 2,999,240.00  | 0.080          | AA  | 0.081           | 65  | 05/05/2021       |
| 313313HE1      | 51226            | Federal Farm Credit I | Bank Disco         | 01/19/2021       | 5,000,000.00  | 4,999,215.30  | 4,998,075.00  | 0.090          | AA  | 0.091           | 113 | 06/22/2021       |
| 313313KM9      | 51230            | Federal Farm Credit I | Bank Disco         | 02/08/2021       | 5,000,000.00  | 4,998,600.00  | 4,998,687.50  | 0.050          | AA  | 0.051           | 168 | 08/16/2021       |
| 313313CW6      | 51231            | Federal Farm Credit I | Bank Disco         | 02/11/2021       | 5,000,000.00  | 4,999,962.50  | 4,999,850.00  | 0.040          | AA  | 0.041           | 9   | 03/10/2021       |
| 313313KG2      | 51232            | Federal Farm Credit I | Bank Disco         | 02/22/2021       | 3,000,000.00  | 2,999,184.99  | 2,999,433.33  | 0.040          | AA  | 0.041           | 163 | 08/11/2021       |
| 313385CM6      | 51220            | Federal Home Loan E   | Bank Discoun       | 01/06/2021       | 3,000,000.00  | 3,000,000.00  | 2,999,640.00  | 0.080          | AA  | 0.081           | 0   | 03/01/2021       |
| 313385EA0      | 51221            | Federal Home Loan E   | Bank Discoun       | 01/06/2021       | 3,000,000.00  | 2,999,876.67  | 2,999,393.33  | 0.080          | AA  | 0.081           | 37  | 04/07/2021       |
| 313385DL7      | 51222            | Federal Home Loan E   | Bank Discoun       | 01/08/2021       | 3,000,000.00  | 2,999,942.49  | 2,999,468.75  | 0.085          | AA  | 0.086           | 23  | 03/24/2021       |
| 313385JE7      | 51225            | Federal Home Loan E   | Bank Discoun       | 01/15/2021       | 5,000,000.00  | 4,999,048.60  | 4,997,927.22  | 0.082          | AA  | 0.083           | 137 | 07/16/2021       |
| 313385JC1      | 51227            | Federal Home Loan E   | Bank Discoun       | 01/19/2021       | 5,000,000.00  | 4,999,062.50  | 4,998,044.44  | 0.080          | AA  | 0.081           | 135 | 07/14/2021       |
| 313385JS6      | 51229            | Federal Home Loan     | 3ank Discoun       | 01/27/2021       | 3,000,000.00  | 2,999,379.18  | 2,998,862.50  | 0.075          | AA  | 0.076           | 149 | 07/28/2021       |
|                | :                | Subtotal and Average  | 40,667,739.97      |                  | 43,000,000.00 | 42,994,055.57 | 42,988,622.07 | _              |     | 0.071           | 96  |                  |
| Money Market   |                  |                       |                    |                  |               |               |               |                |     |                 |     |                  |
| SYS50914       | 50914            | Fidelity Inst Governm | ent                |                  | 9,500,000.00  | 9,500,000.00  | 9,500,000.00  | 0.010          | AAA | 0.010           | 1   |                  |
| SYS50800       | 50800            | Invesco               |                    |                  | 0.00          | 0.00          | 0.00          | 0.380          | AAA | 0.380           | 1   |                  |
|                | :                | Subtotal and Average  | 15,928,571.43      |                  | 9,500,000.00  | 9,500,000.00  | 9,500,000.00  | _              |     | 0.010           | 1   |                  |
|                |                  | Total and Average     | 56,596,311.40      |                  | 52,500,000.00 | 52,494,055.57 | 52,488,622.07 |                |     | 0.060           | 79  |                  |

Report Ver. 7.3.6.1



#### Successor Agency Pool Aging Report By Maturity Date As of March 1, 2021

|                 |                    |              |   |              |           |                |            | Maturity<br>Par Value | Percent<br>of Portfolio | Current<br>Book Value | Current<br>Market Value |
|-----------------|--------------------|--------------|---|--------------|-----------|----------------|------------|-----------------------|-------------------------|-----------------------|-------------------------|
| Aging Interval: | 0 days             | ( 03/01/2021 | - | 03/01/2021 ) |           | 3 Maturities   | 0 Payments | 12,500,000.00         | ) 23.81%                | 12,499,640.00         | 12,500,000.00           |
| Aging Interval: | 1 - 30 days        | ( 03/02/2021 | - | 03/31/2021 ) |           | 2 Maturities   | 0 Payments | 8,000,000.00          | ) 15.24%                | 7,999,318.75          | 7,999,904.99            |
| Aging Interval: | 31 - 90 days       | ( 04/01/2021 | - | 05/30/2021 ) |           | 2 Maturities   | 0 Payments | 6,000,000.00          | ) 11.43%                | 5,998,633.33          | 5,999,660.01            |
| Aging Interval: | 91 - 180 days      | ( 05/31/2021 | - | 08/28/2021 ) |           | 6 Maturities   | 0 Payments | 26,000,000.00         | 49.52%                  | 25,991,029.99         | 25,994,490.57           |
| Aging Interval: | 181 days and after | ( 08/29/2021 | - | )            |           | 0 Maturities   | 0 Payments | 0.00                  | 0.00%                   | 0.00                  | 0.00                    |
|                 |                    |              |   |              | Total for | 13 Investments | 0 Payments |                       | 100.00                  | 52,488,622.07         | 52,494,055.57           |



#### Successor Agency Pool Portfolio Management Portfolio Summary January 31, 2021

| Investments                      | Par<br>Value            | Market<br>Value     | Book<br>Value | % of<br>Portfolio | Term | Days to<br>Maturity | YTM<br>360 Equiv. | YTM<br>365 Equiv. |
|----------------------------------|-------------------------|---------------------|---------------|-------------------|------|---------------------|-------------------|-------------------|
| Federal Agency Issues - Discount | 48,000,000.00           | 47,992,269.24       | 47,989,184.30 | 83.48             | 101  | 76                  | 0.079             | 0.080             |
| Money Market                     | 9,500,000.00            | 9,500,000.00        | 9,500,000.00  | 16.52             | 1    | 1                   | 0.010             | 0.010             |
| Investments                      | 57,500,000.00           | 57,492,269.24       | 57,489,184.30 | 100.00%           | 84   | 64                  | 0.067             | 0.068             |
| Total Earnings                   | January 31 Month Ending | Fiscal Year To Date | e             |                   |      |                     |                   |                   |
| Current Year                     | 2,467.86                | 23,493.9            | 99            |                   |      |                     |                   |                   |
| Average Daily Balance            | 52,913,160.94           | 31,544,344.         | 73            |                   |      |                     |                   |                   |
| Effective Rate of Return         | 0.05%                   | 0.1                 | 13%           |                   |      |                     |                   |                   |

Treasury Bureau, Finance Department

#### Reporting period 01/01/2021-01/31/2021

#### Successor Agency Pool Portfolio Management Portfolio Details - Investments January 31, 2021

| CUSIP          | Investment       | # Issuer              | Average<br>Balance | Purchase<br>Date | Par Value     | Market Value  | Book Value    | Stated<br>Rate | S&P | YTM D<br>365 Ma | -   | Maturity<br>Date |
|----------------|------------------|-----------------------|--------------------|------------------|---------------|---------------|---------------|----------------|-----|-----------------|-----|------------------|
| Federal Agency | y Issues - Disco | unt                   |                    |                  |               |               |               |                |     |                 |     |                  |
| 313313FE3      | 51223            | Federal Farm Credit   | Bank Disco         | 01/11/2021       | 3,000,000.00  | 2,999,457.51  | 2,999,240.00  | 0.080          | AA  | 0.081           | 93  | 05/05/2021       |
| 313313BL1      | 51224            | Federal Farm Credit   | Bank Disco         | 01/12/2021       | 5,000,000.00  | 4,999,983.35  | 4,999,776.39  | 0.070          | AA  | 0.071           | 3   | 02/04/2021       |
| 313313HE1      | 51226            | Federal Farm Credit   | Bank Disco         | 01/19/2021       | 5,000,000.00  | 4,998,433.35  | 4,998,075.00  | 0.090          | AA  | 0.091           | 141 | 06/22/2021       |
| 313385BL9      | 51217            | Federal Home Loan B   | Bank Discoun       | 12/16/2020       | 5,000,000.00  | 4,999,983.35  | 4,999,513.89  | 0.070          | AA  | 0.071           | 3   | 02/04/2021       |
| 313385BH8      | 51218            | Federal Home Loan B   | Bank Discoun       | 12/17/2020       | 3,000,000.00  | 3,000,000.00  | 2,999,731.67  | 0.070          | AA  | 0.071           | 0   | 02/01/2021       |
| 313385BT2      | 51219            | Federal Home Loan B   | Bank Discoun       | 12/29/2020       | 5,000,000.00  | 4,999,944.45  | 4,999,511.11  | 0.080          | AA  | 0.081           | 10  | 02/11/2021       |
| 313385CM6      | 51220            | Federal Home Loan B   | Bank Discoun       | 01/06/2021       | 3,000,000.00  | 2,999,883.33  | 2,999,640.00  | 0.080          | AA  | 0.081           | 28  | 03/01/2021       |
| 313385EA0      | 51221            | Federal Home Loan B   | Bank Discoun       | 01/06/2021       | 3,000,000.00  | 2,999,620.83  | 2,999,393.33  | 0.080          | AA  | 0.081           | 65  | 04/07/2021       |
| 313385DL7      | 51222            | Federal Home Loan B   | Bank Discoun       | 01/08/2021       | 3,000,000.00  | 2,999,787.51  | 2,999,468.75  | 0.085          | AA  | 0.086           | 51  | 03/24/2021       |
| 313385JE7      | 51225            | Federal Home Loan B   | Bank Discoun       | 01/15/2021       | 5,000,000.00  | 4,998,166.65  | 4,997,927.22  | 0.082          | AA  | 0.083           | 165 | 07/16/2021       |
| 313385JC1      | 51227            | Federal Home Loan B   | Bank Discoun       | 01/19/2021       | 5,000,000.00  | 4,998,188.90  | 4,998,044.44  | 0.080          | AA  | 0.081           | 163 | 07/14/2021       |
| 313385JS6      | 51229            | Federal Home Loan     | 3ank Discoun       | 01/27/2021       | 3,000,000.00  | 2,998,820.01  | 2,998,862.50  | 0.075          | AA  | 0.076           | 177 | 07/28/2021       |
|                | :                | Subtotal and Average  | 34,767,999.65      |                  | 48,000,000.00 | 47,992,269.24 | 47,989,184.30 |                |     | 0.080           | 76  |                  |
| Money Market   |                  |                       |                    |                  |               |               |               |                |     |                 |     |                  |
| SYS50914       | 50914            | Fidelity Inst Governm | ent                |                  | 9,500,000.00  | 9,500,000.00  | 9,500,000.00  | 0.010          | AAA | 0.010           | 1   |                  |
| SYS50800       | 50800            | Invesco               |                    |                  | 0.00          | 0.00          | 0.00          | 0.380          | AAA | 0.380           | 1   |                  |
|                | :                | Subtotal and Average  | 18,145,161.29      | —                | 9,500,000.00  | 9,500,000.00  | 9,500,000.00  | -              |     | 0.010           | 1   |                  |
|                |                  | Total and Average     | 52,913,160.94      |                  | 57,500,000.00 | 57,492,269.24 | 57,489,184.30 |                |     | 0.068           | 64  |                  |

Page 1

Report Ver. 7.3.6.1



#### Successor Agency Pool Aging Report By Maturity Date As of February 1, 2021

|                                  |                             |              |             |            | Maturity<br>Par Value | Percent<br>of Portfolio | Current<br>Book Value | Current<br>Market Value |
|----------------------------------|-----------------------------|--------------|-------------|------------|-----------------------|-------------------------|-----------------------|-------------------------|
| Aging Interval: 0 days           | ( 02/01/2021 - 02/01/2021 ) | 3            | Maturities  | 0 Payments | 12,500,000.00         | 21.74%                  | 12,499,731.67         | 12,500,000.00           |
| Aging Interval: 1 - 30 days      | ( 02/02/2021 - 03/03/2021 ) | 4            | Maturities  | 0 Payments | 18,000,000.00         | 31.30%                  | 17,998,441.39         | 17,999,794.48           |
| Aging Interval: 31 - 90 days     | (03/04/2021 - 05/02/2021)   | 2            | Maturities  | 0 Payments | 6,000,000.00          | 10.43%                  | 5,998,862.08          | 5,999,408.34            |
| Aging Interval: 91 - 180 days    | ( 05/03/2021 - 07/31/2021 ) | 5            | Maturities  | 0 Payments | 21,000,000.00         | 36.52%                  | 20,992,149.16         | 20,993,066.42           |
| Aging Interval: 181 days and aft | er (08/01/2021 - )          | 0            | Maturities  | 0 Payments | 0.00                  | 0.00%                   | 0.00                  | 0.00                    |
|                                  |                             | Total for 14 | Investments | 0 Payments |                       | 100.00                  | 57,489,184.30         | 57,492,269.24           |